

# Nutritive value of two types of olive cake (Olea europaea l.) for growing rabbit

Zahia Dorbane, Si Ammar Kadi, Dalila Boudouma, Nadia Gater-Belaid, Carole Bannelier, Mokrane Berchiche, Thierry Gidenne

# ▶ To cite this version:

Zahia Dorbane, Si Ammar Kadi, Dalila Boudouma, Nadia Gater-Belaid, Carole Bannelier, et al.. Nutritive value of two types of olive cake (Olea europaea l.) for growing rabbit. World Rabbit Science, 2019, 27 (2), pp.69-75. 10.4995/wrs.2019.11499 . hal-02623633

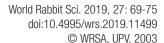
HAL Id: hal-02623633 https://hal.inrae.fr/hal-02623633

Submitted on 26 May 2020

**HAL** is a multi-disciplinary open access archive for the deposit and dissemination of scientific research documents, whether they are published or not. The documents may come from teaching and research institutions in France or abroad, or from public or private research centers.

L'archive ouverte pluridisciplinaire **HAL**, est destinée au dépôt et à la diffusion de documents scientifiques de niveau recherche, publiés ou non, émanant des établissements d'enseignement et de recherche français ou étrangers, des laboratoires publics ou privés.

Copyright





# NUTRITIVE VALUE OF TWO TYPES OF OLIVE CAKE (OLEA EUROPAEA L.) FOR GROWING RABBIT<sup>1</sup>

DORBANE Z.\*†, KADI S.A.®‡, BOUDOUMA D.\$, GATER-BELAID N.‡, BANNELIER C.#, BERCHICHE M.‡, GIDENNE T.®#

\*Ecole Nationale Supérieure Vétérinaire (ENSV), El Harrach, Alger, Algérie. †Ecole Supérieure d'Agronomie (ESA), Mostaganem, Algérie. \*Faculté des Sciences Biologiques et Sciences Agronomiques, Université M. Mammeri, UN1501, Tızı-Ouzou, Algérie, §École Nationale Supérieure Agronomique, El Harrach, Alger, Algérie. #GenPhySE, Université de Toulouse, INRA, ENVT, CASTANET TOLOSAN, France.

Abstract: The nutritive value of 2 types of sun-dried olive cake (OC), extracted traditionally (COC) or with a 3-phase olive cake (TPOC), was studied for the growing rabbit. Four diets containing 10 or 20% of COC (COC10 and COC20) or of TPOC (TPOC10 and TPOC20) in substitution for a basal diet were compared to a control diet without OC (OCO). Five groups of 12 rabbits were fed one of the 5 diets ad libitum from weaning (35 d) to 46 d of age. The faecal digestibility was individually measured between 42 and 46 d of age. COC and TPOC are high fibre and lignin sources, with 707 and 787 g/kg dry matter (DM) of neutral detergent fibre, 530 and 554 g/kg DM of acid detergent fibre, 242 and 243 g/kg DM of acid detergent lignin, respectively. Replacing 20% of basal diet by COC sharply reduced (P<0.001) the digestibility of energy and crude protein from 0.67 to 0.54, but that of protein only moderately (from 0.80 to 0.76). The same effect was observed with the incorporation of 20% of TPOC. The digestible energy (DE) content of COC and TPOC were calculated by regression and were 3.24±0.41 and 2.94±0.52 MJ DE/kg DM respectively, corresponding to an apparent faecal digestibility of the gross energy of 0.14 (COC) and 0.13 (TPOC). The apparent faecal digestibility of the crude protein of COC was 7 units higher than TPOC (0.44 vs. 0.37) and the digestible protein (DP) content was 20% higher (27.9±4.2 g vs.22.4±6 g DP/kg DM). Olive cake could be considered as a high fibre source with a low protein and energy content for the growing rabbit.

Key Words: rabbit, olive cake, digestibility, nutritive value.

#### INTRODUCTION

The rabbit is a monogastric herbivore able to optimise fibrous raw materials. Moreover, fibre intake is necessary to prevent digestive disorders for the growing rabbit. Acid detergent fibre (ADF) contributions of 18% and contributions in acid detergent lignin (ADL) over 5% are recommended (Gidenne, 2015). In several countries like Algeria, in order to comply with these recommendations, dehydrated alfalfa is often imported to be used as the primary source of fibre in feed formulation for rabbits. This leads to a high cost and reduced sustainability of the feeding system.

Olive cake (Olea europaea L.), a solid by-product of olive oil extraction composed of a mixture of skins, pulp, woody endocarps and seeds (Dal Bosco et al., 2007) is locally available in large quantities. The quantity of oil olives produced in the 2014/2015 crop was 420 000 tons, and Dal Bosco et al. (2007) reported that olive cake represents 35% of the weight of olives pressed. Thus, olive cake produced during one year was around 147 000 tons. The amounts used as fuel are low and olive cake is usually deposited around the oil mills or thrown into rivers. According to Rupić et al. (1999), due to the long period required for its degradation, olive cakes present an environmental pollution source.

Correspondence: Z. Dorbane, zahiadorbane@hotmail.fr. Received March 2019 - Accepted June 2019. https://doi.org/10.4995/wrs.2019.11499

One part of these results was presented during the 11th World Rabbit Congress (Qingdao, China, June 2016).

Olive cake can be used in animal feed (Heuzé et al., 2014). However, it contains high amounts of crude fibre (220 to 350g/kg), which can limit its use in chicken or pork, but may be beneficial in ruminant and rabbits (Rupić et al., 1999), Indeed, several studies (Ben Rayana et al., 1994; Fernández-Carmona et al., 1996; Chaabane et al., 1997; Kadi et al., 2004; Carraro et al., 2005; Dal Bosco et al., 2007) report the use of olive cake in rabbit diets. In those studies, the incorporation of this by-product in rabbit feed did not affect their health or performance. In addition, in several studies conducted locally on rabbit feeding (Kadi et al., 2004, 2011 and 2012) olive cake was used as a source of fibre up to 20% incorporation rate of diet without impact on the health or growth performance and slaughter parameters. Therefore, the olive cake is a useful source of indigestible fibre to prevent digestive problems in growing rabbits, with a high content in lignins and a good balance between the different fibre fractions of the feed (Carraro et al., 2005).

There are 3 different types of olive cake according to the oil extraction method: crude olive cake obtained from traditional oil mills by a hydraulic press system and woven mats; the exhausted olive oil cake obtained by mechanical means and solvent extraction of oil. The latter product contains less residual oil than the former and the olive cake from modern mills using a continuous string extraction process (Chaabane et al., 1997). According to Wiesman (2009), depending on the product obtained, continuous extraction systems can be of 2 types: a 2-phase extraction system (oil and olive cake) or a 3-phase extraction system (oil, olive cake and vegetable water).

Very little is known about the nutritional value of olive cake and application as feed ingredient for the growing rabbit. Our study thus aimed to determine the nutritive value of 2 types of sun-dried olive cake for the growing rabbit; a crude olive cake and olive cake obtained from a continuous string extraction process.

#### MATERIALS AND METHODS

## Experimental design and feeds

Sixty rabbits of Algerian white local population were used to assess the nutritive value of the 2 types of olive cake. The trial was conducted in May 2015 in a private rabbit breeding unit located in Tizi-Ouzou area (Algeria). The crude olive cake (COC) was provided by a traditional oil mill, while the modern olive oil (TPOC) was provided by a plant using a continuous method with 3 phases decantation, located in Tizi-Ouzou area. The 2 OC were then sun dried. A basal mixture that contained dehydrated alfalfa, soya bean meal, wheat bran and barley as main ingredients (Table 1) was formulated to fit the nutritional requirement of the growing rabbit according to the recommendations of Gidenne et al. (2015). One control diet without OC (OCO) and 4 experimental pelleted diets containing an increasing incorporation rate of olive cake were prepared by substituting the basal diet without minerals and premix with 10 or 20% of crude olive cake (COC10 and COC20) and with 10 or 20% of continuous method olive cake (TPOC10 and TPOC20). Mineral and premix were added to all diets at a fixed amount of 2%. Dietary ingredients and chemical composition are shown in Table 1.

#### Animals and measurements

Rabbits were weaned at 35 d of age (mean weight: 702±36 g), allotted into 5 groups (12 per diet) according to weaning weight and litter origin and fed one of the experimental diets ad libitum. They were placed in individual wire mesh cages. The cages were equipped with wire net under the flooring to individually collect the hard faeces. After a 7 d adaptation period, faeces were collected from 42 to 46 d of age according to the European reference method (Perez et al., 1995) and stored daily in polyethylene bags at -20°C. At the end of the experimental period, faeces excreted by each rabbit during the 4 d of collect are pooled, dried and stored at -20°C for further chemical analysis.

### Chemical analyses

Chemical Analysis were conducted at INRA Occitanie Toulouse (GenPhySe, France). Dry matter, ash, crude protein, gross energy and Van Soest fibre (NDF, ADF and ADL) were measured on diets and on the faeces (7 per group), according to EGRAN harmonised procedures (EGRAN, 2001). For olive cake, in addition to the previous analysis, the ether extract and crude fibre contents were measured, according to EGRAN harmonised procedures (EGRAN, 2001).

Table 1: Ingredients and chemical composition of experimental diets and of sun-dried glive cakes.

	0C0	COC10	COC20	TPOC10	TPOC20	COC1	TPOC <sup>2</sup>
Ingredients (% as fed)							
Olive Cake	-	10.0	20.0	10.0	20.0		
Alfalfa dehydrated	37.2	33.4	29.6	33.4	29.6		
Barley	8.8	7.9	7.0	7.9	7.0		
Soybean meal	9.8	8.8	7.8	8.8	7.8		
Wheat bran	42.1	37.8	33.5	37.8	33.5		
Premix <sup>3</sup>	2.0	2.0	2.0	2.0	2.0		
Chemical composition (g/kg DM)							
Dry matter (DM)	883	884	891	890	889	874	870
Crude ash	87	87	82	84	80	26	28
Crude protein	191	182	166	174	166	64	60
Crude fibre	-	-	-	-	-	455	470
Ether extract	-	-	-	-	-	82	74
Neutral detergent fibre	337	373	414	390	416	707	787
Acid detergent fibre	173	202	236	217	241	530	554
Acid detergent lignin	44	60	80	72	78	242	243
Gross energy (Kcal/kg)	4375	4428	4519	4456	4521	5335	5313

<sup>1</sup>COC: crude olive cake from a traditional oil mill

The first step was to grind the samples using a RetschZM 1 grinder with a 1 mm grind. Dry matter was determined by oven drying at 103°C (±3°C) for 24 h (ISO 6496:1999). Ash was determined by calcinations in a muffle furnace at 250°C for 1 h and then at 550°C for 5 h (ISO 5984:2002). Nitrogen content was determined by the Dumas method (ISO 16634-2:2009). A conversion factor of 6.25 was used to convert nitrogen to crude protein.

NDF, ADF and ADL were determined successively, according to AFNOR (2013), ISO 16472:2006 and ISO 13906:2008 (Fibertec type apparatus). The crude fibre was determined according to the methodology of the AOAC (1978) (method 978.10). The gross energy was determined by combustion in an adiabatic calorimeter IKA C5010 (ISO 9831:1998).

The ether extract was measured with Soxtec® (Tecator) equipment according to the methodology proposed by Alstin and Nilsson (1990) and corresponding to an acid hydrolysis pre-treatment followed by a petroleum ether extraction.

# Statistical analyses

Data were analysed as a completely randomised design with type of diet as the main source of variation using the GLM procedure of SAS software (OnlineDoc®, SAS Inst., Cary, NC). Mean comparisons were performed by Scheffe test. In addition, the effect of crude olive cake incorporation was analysed with the REG procedure from SAS. Furthermore, a linearity test was carried out for the increasing rates of incorporation of olive cake and a contrast test between the 2 types of olive cake.

The nutritive value of crude olive cake was calculated according to the regression method described by Villamide et al. (2001).

<sup>&</sup>lt;sup>2</sup>TPOC: olive cake collected from modern olive oil extraction plant.

Provided by Bouhzila S. A (Sétif, Algeria). Mineral and vitamin composition (g/kg premix): Se: 0.025, Mg: 5, Mn: 7.5, Zn: 7.5, I: 0.12, Fe: 3.6, Cu: 2.25, Co: 0.04, thiamine: 0.1, riboflavin: 0.45, calcium dpantothenate: 0.6, pyridoxine: 0.15, biotin: 0.0015, nicotinic acid: 2, choline chloride: 35, folic acid: 0.4, vitamin K 3: 0.2, dl-α-tocopheryl acetate: 1.35, cyanocobalamin: 0.0006, vitamin A: 850000 IU, vitamin D3: 170000 IU.

#### RESULTS AND DISCUSSION

# Olive cake composition

Relatively large variations in the composition of the olive cakes can be observed in the literature, depending on the characteristics of the olive, the climate and geographical origin of the olive (Mioč et al., 2007), as well as the manufacturing process (De Blas et al., 2015). According to the chemical composition (Table 1), olive cake can be considered a high fibre source, with a low protein content.

COC contained a low crude protein level (64 g/kg dry matter, DM) compared to values reported by Fernández-Carmona et al. (1996) or Chaabane et al. (1997), reaching 100 and 87 g/kg DM, respectively. COC contained a large amount of crude fibre 455 g/kg DM, close to that reported by Chaabane et al. (1997): 476 g/kg DM, and in the range of the Feedipedia database (Heuzé et al., 2014); 381 g/kg DM but higher than that reported by Fernández-Carmona et al. (1996): 258 g/kg DM. The lignin (ADL) content was similar to the average value reported in the Feedipedia database (272 g/kg DM; Heuzé et al., 2014). Moreover, the COC presented a high fat content (82 g/kg DM) close to the values reported previously (Fernández-Carmona et al., 1996; Chaabane et al., 1997; Heuzé et al., 2014). For the ash content, the values of 26 and 28 g/kg DM obtained for COC and TPOC, respectively, were two to three times lower than tabulated values in the Feedipedia database (Heuzé et al., 2014).

As expected, the chemical composition of TPOC differed mainly from COC by a 10% lower fat content. Other nutrients, such fibre or protein, were present at similar levels between the two olive cakes.

# Feed intake and growth of rabbits

As our study aimed to determine the nutritional value of olive cake, the duration of the trial was short (11 d) and the number of rabbit low. Therefore, our results on performances were not sufficiently relevant to indicate the good physiological status of the animals. The feed intake, growth, weight gain and feed conversion ranged within the values classically measured for the growing rabbit (Table 2). They did not differ according to the diet for the period between 35 and 42 d and for the period between 42 and 46 d. However, for the total period (35-46 d) we detected a significant increase in feed conversion for the highest incorporation rate of COC.

Table 2: Effect of dietary level of inclusion of olive cake (COC, TPOC) on feed intake and growth of rabbits.

		Experimental diets						
	000	COC10	C0C20	TPOC10	TPOC20	error	P-value	
n	7	7	7	7	7			
Period 35-42 d								
Live weight at 35 d, (g)	716	699	690	694	696	3.80	0.780	
Live weight at 42 d, (g)	843	803	817	795	775	9.60	0.234	
Weight gain, (g/d)	36.1	29.8	36.3	28.8	31.7	1.32	0.158	
Daily intake, (g/d)	71.5	71.7	76.2	67.6	73.2	1.63	0.574	
Feed conversion, (g/g)	2.02	2.68	2.13	2.40	2.31	0.10	0.202	
Period 42-46 d								
Live weight at 46 d	1049	979	1012	971	932	16.69	0.179	
Weight gain, (g/d)	40.0	34.8	34.2	37.7	39.1	0.97	0.598	
Daily intake, (g/d)	81.1	80.5	89.9	81.6	85.1	1.49	0.682	
Feed conversion, (g/g)	2.04	2.41	2.76	2.20	2.36	0.10	0.195	
Period 35-46 d								
Weight gain, (g/d)	38.1	32.3	35.3	33.2	33.5	0.87	0.337	
Daily intake, (g/d)	76.3	76.12	83.04	74.6	75.0	1.30	0.730	
Feed conversion, (g/g)	2.03a	2.54 <sup>ab</sup>	2.45b	2.30 <sup>ab</sup>	2.47 <sup>ab</sup>	0.08	0.043	

#### Nutritive value of olive cake

#### Diaestible energy

The increasing incorporation of COC logically led to a sharp linear decrease in the energy digestibility (P<0.001): from 0.67 for OC0 to 0.54 for COC20 (Table 3), sourcing mainly from the high fibre content of COC. Using the calculation procedure proposed by Villamide et al. (2001), the digestible energy (DE) of the sun-dried crude olive cake reached a value of 3.24 MJ DE/kg DM; the standard error for the predicted value was 0.41 (14.3%). The equation obtained by regression method to predict the digestible energy was: DE (MJ/kg)=-0.081 COC (%)+10.81:  $R^2=0.99$  and COC=crude olive cake (Figure 1).

Likewise, the energy digestibility decreased linearly (P<0.001) with the TPOC incorporation rate from 0.67 (OCO) to 0.54 (TPOC20) (Table 3). Using the calculation procedure proposed by Villamide et al.

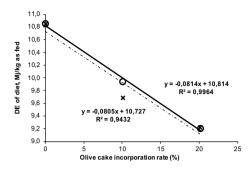


Figure 1: Digestible energy (DE) of the diet for the growing rabbit, according to the incorporation level of 2 olive cakes. - COC: Crude Olive Cake; ----TPOC: Three-Phase Olive Cake.

(2001), the DE of sun-dried olive cake continues method reached a value of 2.94 MJ/kg DM; the standard error for the predicted value was 0.52 (20.2%). The equation obtained by regression method to predict the digestible energy was: DE=-0.080 TPOC+10.72: R<sup>2</sup>=0.94 and TPOC=continuous method olive cake (Figure 1).

As fat content was higher in COC than in TPOC (Table 1), the value of DE obtained for COC reached 3.24 MJ/kg DM, whereas it only reached 2.94 MJ/kg DM in TPOC.

Our values for the concentration in digestible energy (3.24 and 2.94 MJ DE/kg DM for COC and TPOC respectively) were roughly half of the value of 7.1 proposed by Fernández-Carmona et al. (1996). This difference can be related to the higher fibre content of our olive cakes (NDF: 707 g/kg DM for COC and 787 for TPOC vs. 640 g/kg DM). In addition, Fernández-Carmona et al. (1996) used adult rabbits and the direct method to determine the nutritive value of olive cake (as the sole ingredient corrected by mineral-vitamin mixes), leading to a very low feed intake (48 g DM/kg<sup>0.75</sup> d) resulting in abnormal growth in both digestive retention time and digestibility.

Table 3: Effect of dietary level of inclusion of COC and TPOC on faecal digestibility coefficients and nutritive value of experimental diets in growing rabbits between 42 and 46 d of age.

		Exp	erimenta	l diets						
						standard				
	0C0	COC10	COC20	TPOC10	TPOC20	error	Р	L1	L2	P*
Digestibility coefficients										
Dry matter	$0.684^{\text{c}}$	$0.627^{b}$	$0.573^{\mathrm{a}}$	$0.604^{b}$	$0.567^{a}$	0.56	< 0.0001	< 0.0001	< 0.0001	0.018
Organic matter	$0.678^{\scriptscriptstyle \complement}$	$0.614^{b}$	$0.556^{a}$	0.591 <sup>b</sup>	$0.553^{a}$	0.60	< 0.0001	< 0.0001	< 0.0001	0.033
Energy <sup>μ</sup>	$0.666^{\scriptscriptstyle \complement}$	0.601 <sup>b</sup>	$0.543^{a}$	0.579b	$0.542^{a}$	0.64	< 0.0001	< 0.0001	< 0.0001	0.076
Crude protein <sup>µ</sup>	$0.803^{b}$	$0.782^{ab}$	$0.764^{a}$	$0.778^{ab}$	$0.758^{a}$	0.76	< 0.002	< 0.001	< 0.004	0.50
Neutral detergent fibre	$0.315^{b}$	$0.242^{a}$	$0.199^{a}$	$0.215^{a}$	$0.184^{a}$	1.47	< 0.0001	< 0.0001	< 0.0001	0.17
Acid detergent fibre <sup>µ</sup>	$0.224^{b}$	$0.130^{a}$	$0.102^{a}$	$0.125^{a}$	$0.104^{a}$	1.51	< 0.0001	< 0.0001	< 0.0001	0.90
Dietary nutritive value										
DP (g/kg)	136°	126 <sup>b</sup>	113ª	121 <sup>b</sup>	112ª	1.17	< 0.0001	< 0.0001	< 0.0001	0.022
DE <sup>µ</sup> (MJ/kg)	10.77 <sup>d</sup>	9.85°	9.15 <sup>ab</sup>	9.61 <sup>bc</sup>	9.11a	0.11	< 0.0001	<0.0001	< 0.0001	0.20

n=7, DP: digestible crude protein, DE: digestible energy, ₱: significant global linear effect (P<0.05), Mean values in the same raw with different superscript differ at P<0.05. L1: linear effect of crude olive cake, L2: linear effect of olive cake continues method. P\*: P-value of contrast COC vs. TPOC.

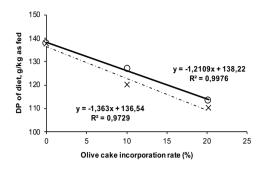


Figure 2: Digestible protein (DP) content of the diet for the growing rabbit, according to the incorporation level of 2 olive cakes. - COC: Crude Olive Cake: ----TPOC: Three-Phase Olive Cake.

# Digestible protein

The digestibility coefficient for crude protein of crude olive cake decreased from 0.80 (OC0) to 0.76 (COC20) (Table 3). The equation obtained by regression method to predict the digestible protein is DP (g/ kq)=-1.210 COC (%)+138.2;  $R^2$ =0.99 (Figure 2). The predicted digestible protein concentration was 27.9 g DP/kg DM, which corresponded to a crude protein digestibility of 0.44; the standard error for the predicted value was 4.2 g (14.3%).

The increasing level of TPOC led to a decrease in the digestibility coefficient of crude protein from 0.80 (OCO) to 0.76 (TPOC20) (Table 3). The equation obtained by regression method to predict the digestible protein is DP (g/kg)=-1.363 TPOC (%)+136.5;  $R^2=0.97$  (Fig. 2). The predicted digestible protein concentration was 22.4 g DP/kg DM, which corresponded to a crude protein digestibility of 0.37; the standard error for the predicted value was 6 g (31%).

The nutritive value of the olive cake continues method were close to the value obtained for "traditional" crude olive cake and much higher than the 9.7±4.3 g DP/kg DM obtained by Fernández-Carmona et al. (1996) with direct method, which did not specify the origin (modern or traditional oil mill). Moreover, crude protein digestibility coefficient obtained in our essay were close to the value of 0.49 reported by De Blas et al. (2015) for partially destoned olive cake provided from a 2 phase centrifugation process, and using the *in-vitro* method. This variability in nutritive value may also be related to the methodology of measurements used, as mentioned by Perez et al. (1995).

#### CONCLUSION

Olive cake could be considered as a high fibre source, but a moderate source of nutrients for growing rabbit. When extracted traditionally, the olive cake contained about 10% more lipids, leading to a 10% higher energetic value for the rabbit. Further experiments are needed to determine the optimum inclusion rate of crude olive cake in growing rabbit diets without impairing their growth or health status.

Acknowledgements: This work was partially financed by the CMEP/Tassili project N°13MDU883. The authors thank Abdouche L., Rahoui M. and Benabidi (SARL production locale) for their technical help and Dr Boudiaf-NaitKaci M. for providing raw materials.

#### REFERENCES

AFNOR. 2013. Norme Française homologuée, Aliments des animaux. Détermination séquentielle des constituants pariétaux. Méthode par traitement aux détergents neutre etacide et à l'acide sulfurique. AFNOR publ., Paris. NF V18-122, 18.

AOAC. 1978. Méthode Officielle 978.10: Crude Fiber in Animal Feed. JAOAC. 61, 154.

Alstin F., Nilsson M. 1990. Le système d'hydrolyse Soxtec® améliore les méthodes officielles de dosage des matières grasses totales. Ind. Alim. Agric., 107: 1271-1274.

Ben Rayana A., Bergaoui R., Ben Hamouda M., Kayouli C. 1994. Incorporation du grignon d'olive dans l'alimentation lapereaux. World Rabbit Sci.. 2:127-127. https://doi.org/10.4995/wrs.1994.228

Carraro L., Trocino A., Xiccato G. 2005. Dietary supplementation with olive stone meal in growing rabbits. Ital. J. Anim. Sci., 4: 88-90. https://doi.org/10.4081/ijas.2005.3s.88

Chaabane K., Bergaoui R., Ben Hamouda M. 1997. Utilisation de différents types de grignons d'olives dans l'alimentation des lapereaux. World Rabbit Sci., 5: 17-21. https://doi.org/10.4995/wrs.1997.313

Dal Bosco A., Castellini C., Cardinali R., Mourvaki E., Moscati L., Battistacci L., Servili M., Taticchi A. 2007. Olive cake dietary supplementation in rabbit: immune and oxidative status. Ital. J. Anim. Sci., 6: 761-763. https://doi.org/10.4081/ijas.2007.1s.761

- De Blas J.C., Rodríguez C.A., Bacha F., Fernández R., Abad-Guamán R. 2015. Nutritive value of co-products derived from olive cake in rabbit feeding. World Rabbit Sci., 23: 255-262. https://doi.org/10.4995/wrs.2015.4036
- EGRAN. 2001. Technical note: Attempts to harmonise chemical analyses of feeds and faeces, for rabbit feed evaluation. World Rabbit Sci., 9: 57-64. https://doi.org/10.4995/wrs.2001.446
- Fernández-Carmona J., Cervera C., Blas E. 1996. Prediction of the energy value of rabbit feeds varying widely in fibre content. Anim. Feed Sci. Technol., 64: 61-75. https://doi.org/10.1016/S0377-8401(96)01041-3
- Gidenne T. 2015. Dietary fibres in the nutrition of the growing rabbit and recommendations to preserve digestive health: a review. Animal. 9: 227-242. https://doi.org/10.1017/S1751731114002729
- Gidenne T., Lebas F., Savietto D., Dorchies P., Duperray J., Davoust C., Fortun-Lamothe L. 2015. Nutrition et alimentation, In: Gidenne, T. (Eds.), Le Iapin. De la biologie à l'élevage, Quaeeditions, Paris, 152-196.
- Heuzé V., Tran G., Lebas F., Gomez Cabrera A. 2014. Olive oil cake and by-products. Feedipedia.org. A programme by INRA, CIRAD, AFZ and FAO. http://www.feedipedia.org/node/32 last updated on May 16, 2014, 13:57
- International Standardization Organization, 1998, Animal feeding stuffs animal products, and faeces or urine - Determination of gross calorific value. Bomb calorimeter method. International norm ISO 9831, Available at http://www.iso.org Accessed March 2019
- International Standardization Organization. 1999. Animal feeding stuffs Determination of moisture and other volatile matter content. International norm ISO 6496, Available at http://www.iso.org. Accessed March 2019.
- International Standardization Organization. 2002. Animal feeding stuffs. Determination of crude ash. International norm ISO 5984, Available at http://www.iso.org Accessed March 2019.
- International Standardization Organization, 2006, Animal feeding stuffs Determination of amylase-treated neutral detergent fibre content (aNDF). International norm ISO 16472, Available at http://www.iso.org Accessed March 2019.
- International Standardization Organization. 2008. Animal feeding stuffs Determination of acid detergent fibre (ADF) and acid detergent lignin (ADL) contents. International norm ISO 13906. Available at http://www.iso.org Accessed March 2019.

- International Standardization Organization. 2009. Food products. Determination of the total nitrogen content by combustion according to the Dumas principle and calculation of the crude protein content. Part 2: Cereals, pulses and milled cereal products. Internationalnorm ISO 16634-2, Available at http:// www.iso.org Accessed March 2019.
- Kadi S.A., Belaidi-Gater N., Chebat F. 2004. Inclusion of crude olive cake in growing rabbits diet: Effect on growth and slaughter yield. In Proc.: 8th World Rabbit Congress, September, Puebla, Mexico. 7-10.
- Kadi S.A., Guermah H., Bannelier C., Berchiche M., Gidenne T. 2011. Nutritive value of sun-dried sulla (Hedvsarumflexuosum) and its effect on performance and carcass characteristics of growing rabbits. World Rabbit Sci., 19: 151-159. https://doi.org/10.4995/wrs.2011.848
- Kadi S.A., Ouendi M., Slimani M., Selmani K., Bannelier C., Berchiche M., Gidenne T. 2012. Nutritive value of common reed (Phragmitesaustralis) leaves for rabbits. In: Proc.: 10th World Rabbit Congress, Sharm El-Sheikh, Egypt, 3-6.
- Mioč B., Pavic V., Vnuecec I., Prpic Z., Kostelik A., Subic V. 2007. Effect of olive cake on daily gain, carcass characteristics and chemical composition of lamb meat. Czech J. Anim. Sci., 52: 31-36. https://doi.org/10.17221/2261-CJAS
- Perez J.M., Lebas F., Gidenne T., Maertens L., Xiccato G., Parigi-Bini R., DalleZotte A., Cossu M.E., Carazzolo A., Villamide M.J., Carabaño R., Fraga M.J., Ramos M.A. Cerver C., Blas E., Fernandez J., Falcão e Cunha L., Bengala-Freire J. 1995. European reference method for in vivo determination of diet digestibility in rabbits. World Rabbit Sci., 3: 41-43. https://doi.org/10.4995/wrs.1995.239
- Rupič V., Škrlin J., Mužic S., Šerman, V., Stipiæ N., Baèar-Huskiæ L. 1999. Protein and fat concentrations in the blood serum of rabbits fed different quantities of dried olive cake. Acta Vet. Brno., 68: 91-98. https://doi.org/10.2754/avb199968020091
- Villamide M.J., Maertens L., Cervera C., Perez J.M., Xiccato G. 2001. A critical approach of the calculation procedures to be used in digestibility determination of feed ingredients for rabbits. World Rabbit Sci., 9: 19-26. https://doi.org/10.4995/wrs.2001.442
- Wiesman Z. 2009. Desert olive oil cultivation: advanced bio technologies. Academic Press éditions, 415 p. https://doi.org/10.1016/B978-0-12-374257-5.00016-6