

Back-tracing an emerging environmental toxicant (hexabromocyclododecane, HBCD) in animal-derived food chain based on foodomics

Christelle Planche, Jérémy Ratel, Patrick Blinet, Philippe Marchand, Bruno Le Bizec, Catherine Jondreville, Erwan Engel, Agnès Fournier

▶ To cite this version:

Christelle Planche, Jérémy Ratel, Patrick Blinet, Philippe Marchand, Bruno Le Bizec, et al.. Backtracing an emerging environmental toxicant (hexabromocyclododecane, HBCD) in animal-derived food chain based on foodomics. 6. International Symposium on Recent Advances in Food Analysis (RAFA 2013), Sep 2013, Prague, Czech Republic. 1 p., 2013, 6èmes International Symposium on Recent Advances in Food Analysis (RAFA 2013). hal-02744398

HAL Id: hal-02744398 https://hal.inrae.fr/hal-02744398

Submitted on 3 Jun 2020

HAL is a multi-disciplinary open access archive for the deposit and dissemination of scientific research documents, whether they are published or not. The documents may come from teaching and research institutions in France or abroad, or from public or private research centers.

L'archive ouverte pluridisciplinaire **HAL**, est destinée au dépôt et à la diffusion de documents scientifiques de niveau recherche, publiés ou non, émanant des établissements d'enseignement et de recherche français ou étrangers, des laboratoires publics ou privés.



BACK-TRACING AN EMERGING ENVIRONMENTAL TOXICANT (HEXABROMOCYCLODODECANE, HBCD) IN ANIMAL-DERIVED FOOD CHAIN BASED ON FOODOMICS

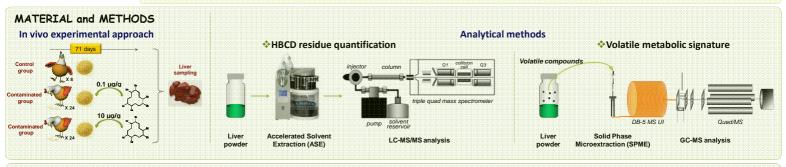
C. PLANCHE¹, J. RATEL¹, A. FOURNIER^{2,4}, P. BLINET¹, P. MARCHAND³, B. LE BIZEC³, C. JONDREVILLE², E. ENGEL^{1*}

¹ INRA, UR370 QuaPA, MASS Group, Saint-Genès-Champanelle, France; ² Université de Lorraine, INRA, USC340, UR AFPA, Vandoeuvre-lès-Nancy, France; ³ ONIRIS, LABERCA, Nantes, France; ⁴ ITAVI, Nouzilly, France. * e-mail: erwan.engel@clermont.inra.fr



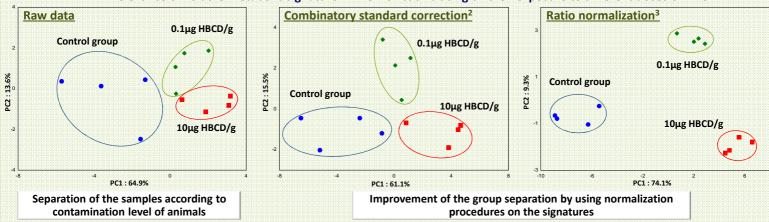


CONTEXT and OBJECTIVES Human activity is the main cause of the emission of pollutants which may accumulate in environmental compartments, then in livestock tissues and subsequently in the food chain. These chemicals are particularly monitored in food products and include brominated flame retardants. Among brominated flame retardants, hexabromocyclododecane (HBCD) is a chemical of potential concern. HBCD is an emerging toxic micropollutant found in the environment and in animal tissues. Direct HBCD quantification is extremely difficult because it undergoes a rapid metabolism in biota. Based on a previous report showing the relevance of volatile compound metabolic signature in chicken liver for back-tracing a dietary exposure to rapidly metabolized xenobiotics¹, the present study investigates the relevance of this approach to evidence a previous HBCD contamination in laying hens.

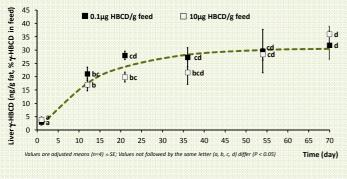


RESULTS

1-Relevance of volatile metabolic signature in liver for back-tracing chicken exposure to different doses of HBCD

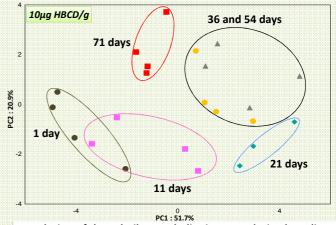


2-Evolution of both HBCD concentration and volatile metabolic signature in the liver of laying hens during breeding



No change in liver HBCD concentration according to contamination level

No change in liver HBCD concentration after 21 days of contamination



Evolution of the volatile metabolic signature during breeding

CONCLUSIONS After data normalization, volatile compound signature enabled the differentiation of samples according to HBCD contamination level of animals. For a same contamination level, a discrimination of the samples according to exposure duration was achieved. To validate the metabolomic approach and to enable its further use, new investigations are in progress in order to determine the biochemical origin of these volatile biomarkers.

REFERENCES

1 Berge et al., Use of volatile compound metabolic signatures in poultry liver to back-trace dietary exposure to rapidly metabolized xenobiolicis. Environ. Sci. Technol. 2011, 45, 6584-6591.

2 Engel and Ratel, Correction of the data generated by mass spectrometry analyses of biological tissues: Application to food authentication. J. Chromatogr. A. 2007, 1154, 331-341.

² Engel and Ratel. Correction of the data generated by mass spectrometry analyses of biological tissues: Application to food authentication. J. Chromatogr. A. 2007, 1154, 331-341.
³ Leshallier et al., Systematic ratio normalization of gas chromatography signals for biological sample discrimination and biomarket discovery. Anal. Chim. Acta. 2012, 733, 16-22.

discovery. Anal. Chim. Acta. 2012, 733, 16-22

6th International Symposium on RECENT ADVANCES IN FOOD ANALYSIS, November 5-8, 2013, Prague, Czech Republic





