

Saprophytic survival of Fusarium graminearum in crop residues

Johann Leplat, Laurent Falchetto, Pierre P. Mangin, Cécile Héraud, Elodie Gautheron, Nadine Gautheron, Véronique Edel-Hermann, Christian Steinberg

► To cite this version:

Johann Leplat, Laurent Falchetto, Pierre P. Mangin, Cécile Héraud, Elodie Gautheron, et al.. Saprophytic survival of Fusarium graminearum in crop residues. 12. European Fusarium Seminar, May 2013, Bordeaux, France. 2013, 'Fusarium – Mycotoxins, Taxonomy, Genomics, Biosynthesis, Pathogenicity, Resistance, Disease control'. hal-02746711

HAL Id: hal-02746711 https://hal.inrae.fr/hal-02746711v1

Submitted on 3 Jun2020

HAL is a multi-disciplinary open access archive for the deposit and dissemination of scientific research documents, whether they are published or not. The documents may come from teaching and research institutions in France or abroad, or from public or private research centers. L'archive ouverte pluridisciplinaire **HAL**, est destinée au dépôt et à la diffusion de documents scientifiques de niveau recherche, publiés ou non, émanant des établissements d'enseignement et de recherche français ou étrangers, des laboratoires publics ou privés.



Saprophytic survival of *Fusarium graminearum* in crop residues







J. Leplat¹, L. Falchetto², P. Mangin², C. Heraud¹, E. Gautheron¹, N. Gautheron¹, V. Edel-Hermann¹, <u>C. Steinberg¹</u> ¹ INRA, UMR1347 Agroécologie 17 rue Sully, BP 86510, F-21000 Dijon, France. <u>http://www6.dijon.inra.fr/umragroecologie</u> ² INRA, UE Domaine d'Epoisses, F-21110 Bretenières, France This poster reports part of a PhD work (J. Leplat) funded by the Vitagora–FUI programme Farine+ 2007–11

Fusarium Head Blight (FHB) is one of the most important disease altering wheat crops.

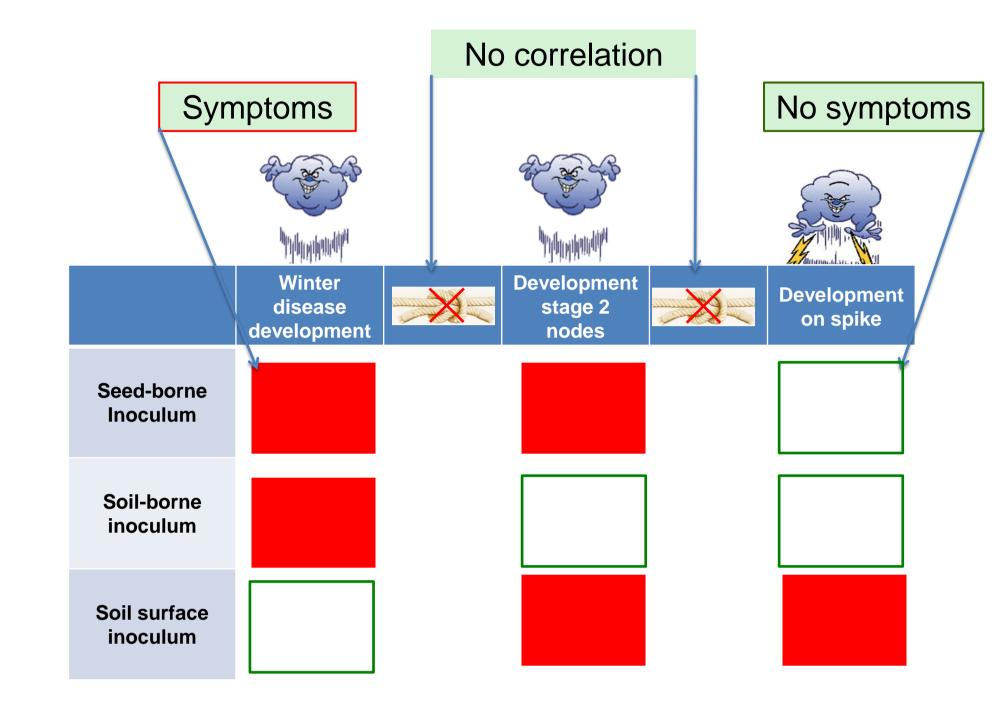
A field experiment was conducted i) to better understand the saprotrophic development of *Fusarium graminearum* and its consequences on FHB, ii) to characterize the relative importance of the different sources of FHB inoculum and the accumulation of mycotoxins in grains and subsequently, iii) to determine early indicators of future disease development on ears and accumulation of mycotoxins in grains.

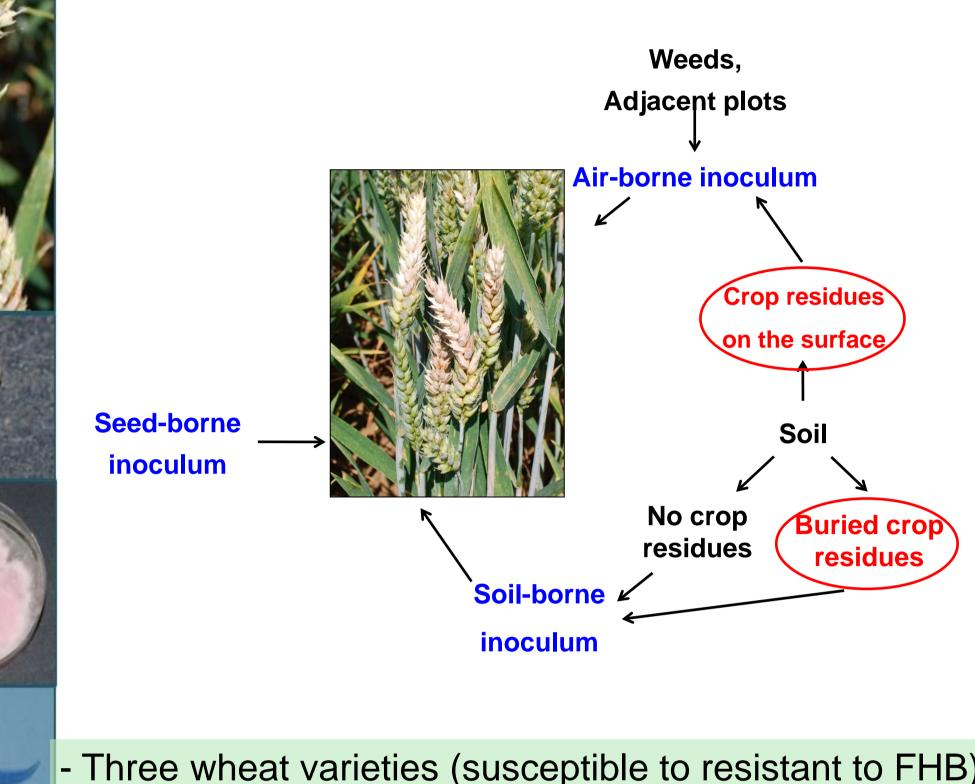


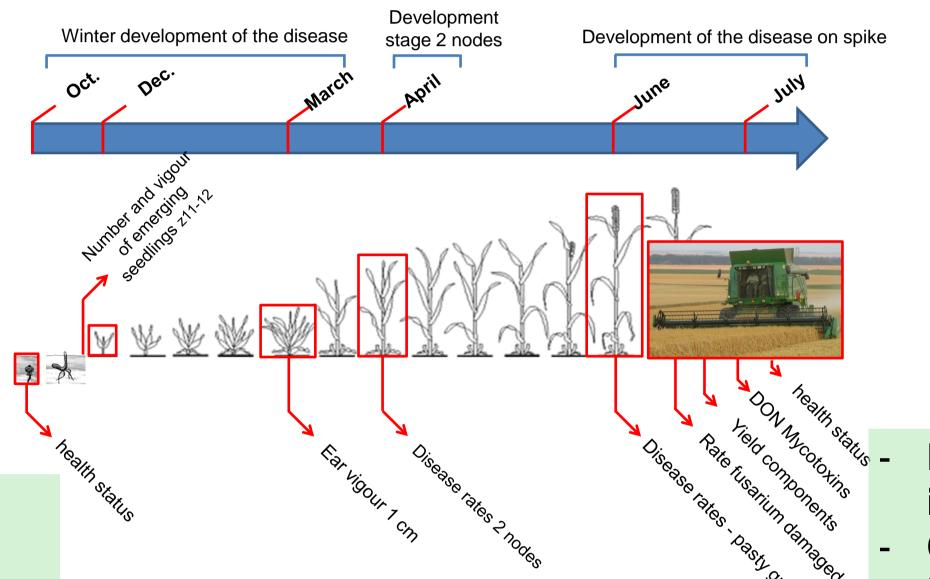
Relative contribution of different sources of inoculum in the development of Fusarium diseases



Relationship between early symptoms and the severity of Fusarium Head Blight



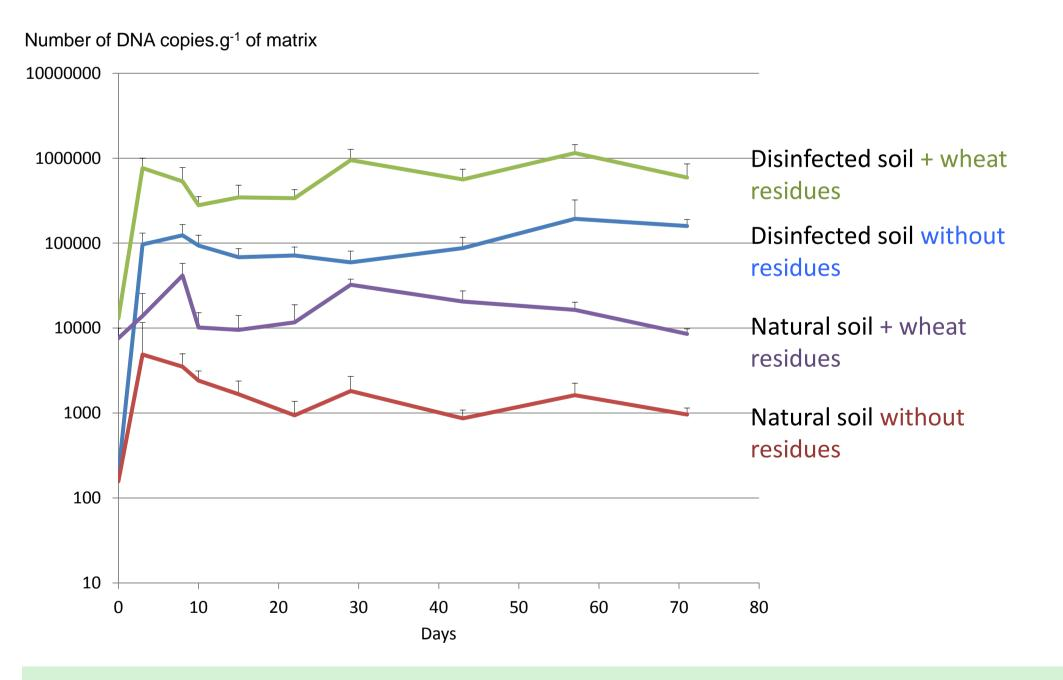




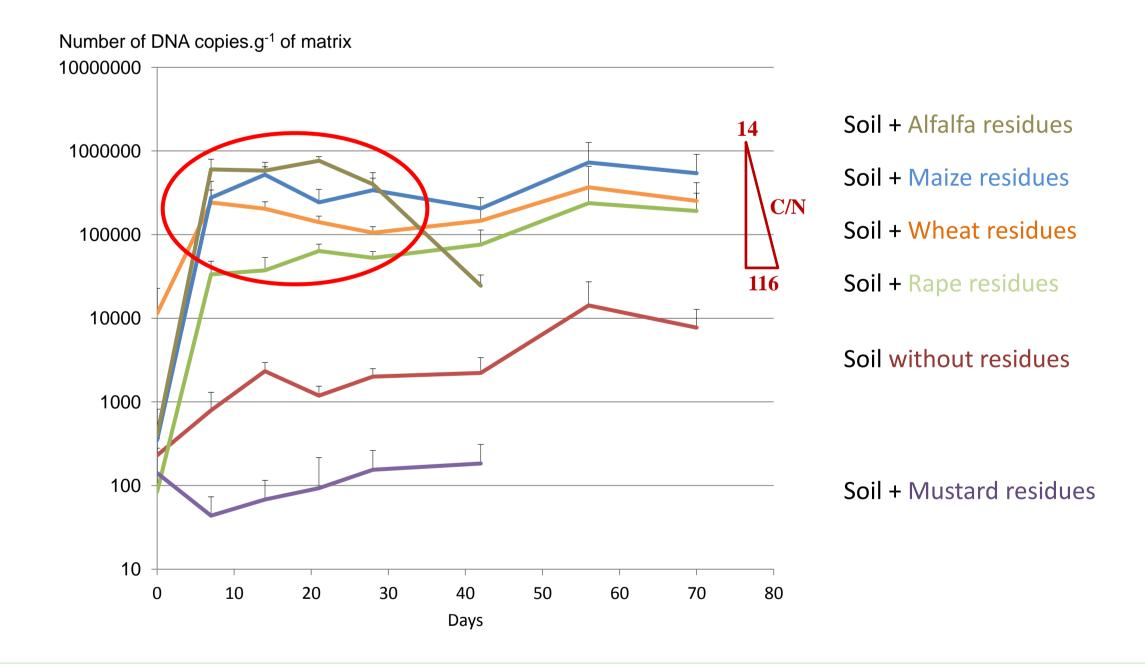
- Three wheat varieties (susceptible to resistant to FHB) - Various sources of inoculum of *F. graminearum* (seed, soil,
- buried and non buried crop residues)
- 3 replicates/treatment, bioassay was performed two consecutive years
- Measurements (field and lab) were carried out throughout the duration of the culture

- No correlation between early symptoms and FHB => No early indicators
- Climate plays a decisive role
- Image analyses (not shown here) of spikes and spikelets revealed a positive correlation between symptoms and mycotoxin contents
- Air borne inoculum was not taken into account in this study.
- Crop residues left on the surface are the main source of FHB symptoms => they need a specific focus !

Saprophytic survival of *Fusarium graminearum* in soil in presence of various crop residues Population dynamics of *F. graminearum* were assessed in controlled conditions (small microcosms) by Q PCR measurements



The soil-borne biota limits *F. graminearum* development The wheat residues provide exploitable resources for *F. graminearum* and consequently promote its saprotrophic survival.



The exploitation of trophic and spatial resources provided by the crop residues depends on their nature (previous crop and C/N) : maize stubbles provide a greater carrying capacity than wheat straw and rapeseed residues while mustard has a suppressive effect for the fungus.

The growth promoting effect of Alfalfa for *F. graminearum* is likely due to the rich N content of the residues but this effect is short-lived because its decomposition is probably also facilitated by the presence of N

Conclusion :

There is no early indicators enabling to predict and control FHB. Part of the life cycle of *F. graminearum* relies on a saprotrophic phase during which the fungus seems to exhibit weakness.

Therefore, the management of crop residues appears as the key point to control the development of FHB. A strong emphasis should be placed on the biological decomposition of crop residues at the soil surface or/and on the use of suppressive intermediate crops such as mustard to limit the soil inoculum potential of saprotrophic *F. graminearum*.

