

Genome-wide gene expression analysis during solea sp. embryo-larval development

Xavier Cousin, M. Gonzalo Claros, David Mazurais, Rocío Bautista, Hicham Benzekri, Marie-Laure Bégout, Marian Ponce, Paula Armesto, Jose Luis Zambonino, Josep V Planas, et al.

▶ To cite this version:

Xavier Cousin, M. Gonzalo Claros, David Mazurais, Rocío Bautista, Hicham Benzekri, et al.. Genomewide gene expression analysis during solea sp. embryo-larval development. 6. Fish and Shellfish Larviculture Symposium (Larvi 2013), Ghent University [Belgium] (UGENT). BEL., Sep 2013, Gand, Belgium. hal-02747871

HAL Id: hal-02747871 https://hal.inrae.fr/hal-02747871

Submitted on 3 Jun 2020 $\,$

HAL is a multi-disciplinary open access archive for the deposit and dissemination of scientific research documents, whether they are published or not. The documents may come from teaching and research institutions in France or abroad, or from public or private research centers. L'archive ouverte pluridisciplinaire **HAL**, est destinée au dépôt et à la diffusion de documents scientifiques de niveau recherche, publiés ou non, émanant des établissements d'enseignement et de recherche français ou étrangers, des laboratoires publics ou privés.











GENOME-WIDE GENE EXPRESSION ANALYSIS DURING *SOLEA SP*. EMBRYO-LARVAL DEVELOPMENT

X. Cousin, M.G. Claros, D. Mazurais, R.Bautista, H. Benzekri, M.-L. Bégout, M. Ponce, P. Armesto, J. Zambonino, J.V. Planas and M. Manchado



AQUAGENET network

- AQUAGENET is an Interreg IVB funded project
 - IFAPA El Toruño Manuel Manchado (coordination)
 - Ifremer Genetics and Pathology Lab (La Tremblade) and Fisheries Lab (La Rochelle)
 - Universidad de Barcelona Physiology Department
 - CNRS Evolution sciences Institute (ISEM) UMR 5554 Sète
 - Universidad de Cadiz Biomedecine and public health Department
 - IPIMAR Aquaculture Unit Olhaõ
- Goal: Set-up of a transnational network aiming at the development of biotechnologies in aquaculture in SUDOE South Western Europe area
 - Fish Solea senegalensis and Solea solea
 - Bivalves Oysters, mussel and clam
 - Pathogens of these species



Ifremer



D10-PH

D1-PH



Solea sp. in aquacuture

- Solea sp. are high value species in fisheries and aquaculture. Solea sp., in particular Solea senegalensis, aquaculture is increasing thanks to advances in husbandry, in particular larval breeding. However production remains low (200+40 MT/y)
- As flatfish *Solea sp.* larvae experiment a dramatic tissue remodeling during metamorphosis
- Impaired metamorphosis could lead to a loss of individual fitness as well as a decrease in commercial value
- Urgent need of tools which could support rise of *Solea sp.* aquaculture and in particular of larval development – understand underlying mechanisms

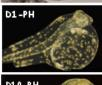


- D1 0 -P H
- D46-PH
- At the beginning of the project some data were available for *S. senegalensis* (Cerda *et* al., 2008 and almost nothing for S. solea
- Since the start of the project, a publication reported the identification of 22 252 sequences in *S. solea* of which 16 731 were annotated (Ferraresso *et al.*, 2013)











Stages 7/8

itages 52/53

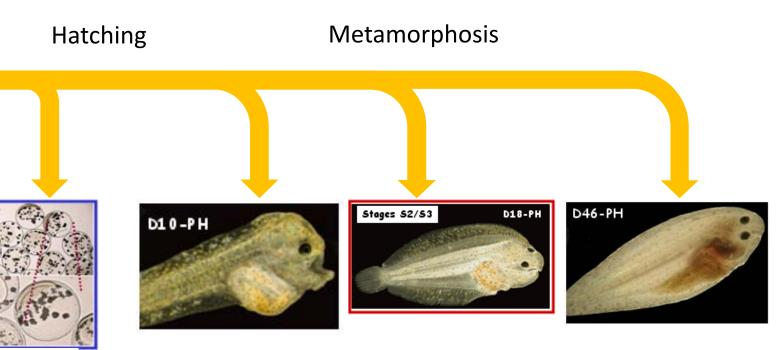


D46-PH

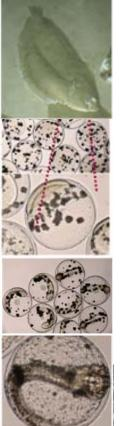


Experimental design

A similar design was used for sampling in both species and includes embryonic, premetamorphic, metamorphic and post-metamorphic stages providing a temporal series.



AQUAGENE Inter UE/EU- FEDER/



D1-PH





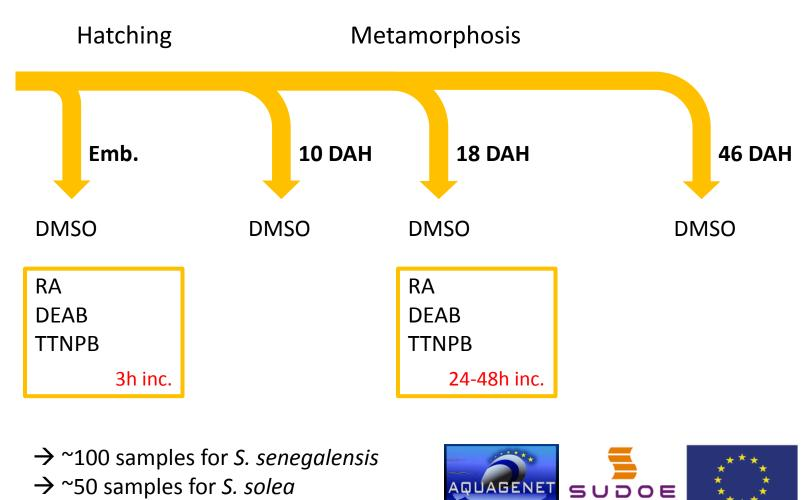


D46-PH



Experimental design

In order to trigger differentiation processes, we also performed incubation with retinoic acid (RA) pathway modulators at embryonic and metamorphic stages.



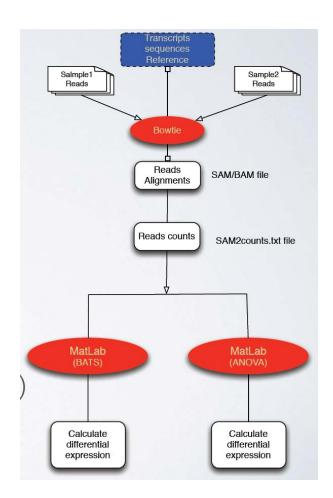
UE/EU- FEDER/ER

Inter




NGS strategy

- Previously (and additional performed on selected tissues) 454 sequencing provided ~250 000 *S. senegalensis* unigenes which were used a reference
- Additional 454 sequencing was performed on selected tissues and provided a total of ~5 10⁶ reads
- Illumina sequencing was performed on described samples and provided a total of ~4 10⁹ reads
- Reads pre-processing was performed using SeqtrimNext
- Reads were mapped to the transcriptome using Bowtie2
 - Reads were then counted and differential expression assessed using MatLab routines BATS and ANOVA



Ifremer

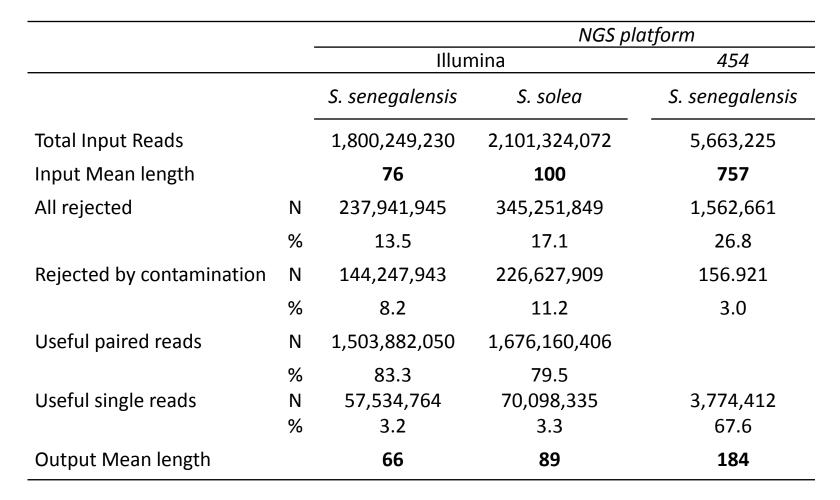




Stages 52/53 D18-



Sequencing data



stages 52/53



D46-PH

D1-PH

D1 0 -PH





New Solea sp. transcriptome Ifremer

		S. senegalensis	S. solea
	Contigs	73 932	74 812
ply bly	Singletons	623 193	448 825
ina em	Unigenes	697 125	523 637
Final assembly	N seqs> 500:	154 226	160 854
10	Mean lengths:	525	799
_	Unigenes>500pb	22.36%	31.22%
Jes	Unigenes>200pb	55.18%	63.89%
gei	Longest unigene	40 163	62 715
Unigenes	With orthologue	152 031 (21.68%)	119 771 (22.62%)
_	Without orthologue	549 179 (78.04%)	409 670 (77.04%)
⊃	•	• •	



Stages 52/53 Dill



D46-PH

D1 - PH



Data publicly available *after registration* in *Solea-DB* http://www.scbi.uma.es/soleadb



Differential expression

Differential expression (DE) has been analyzed – not yet in full details – between

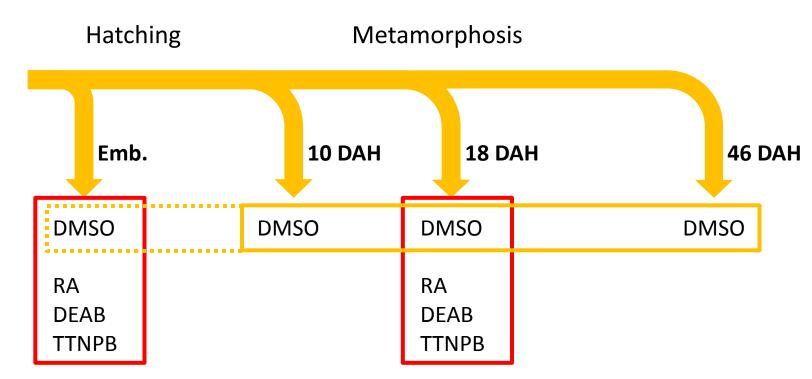
- treatments at the same stage
- over development

D1-PH

D1 0 -PH

tages 52/53

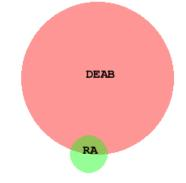
D46-PH



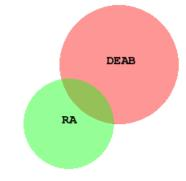


DE / RA pathway larvae

Larvae J18 - 24h treatment Larvae J18 - 48h treatment



7942 regulated genes



Ifremer

6195 regulated genes

and the second s										
	DEAB	7704	DEAB only	7486	97%	DEAB	4228	DEAB only	3737	88%
H	RA total	456	RA only	238	52%	RA total	2458	RA only	1967	80%
2/53 D18-PH			DEAB+RA	218				DEAB+RA	491	



D46-PH

D1-P

D1 0


Stages S2

DE / RA pathway larvae











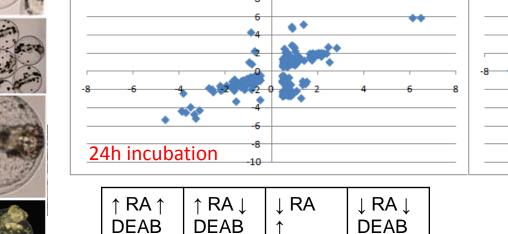
93

40

Stages S2/S3 D18



D46-PH



DEAB

4

44 (20%)

81

DEAB = f(RA) - 218 genes

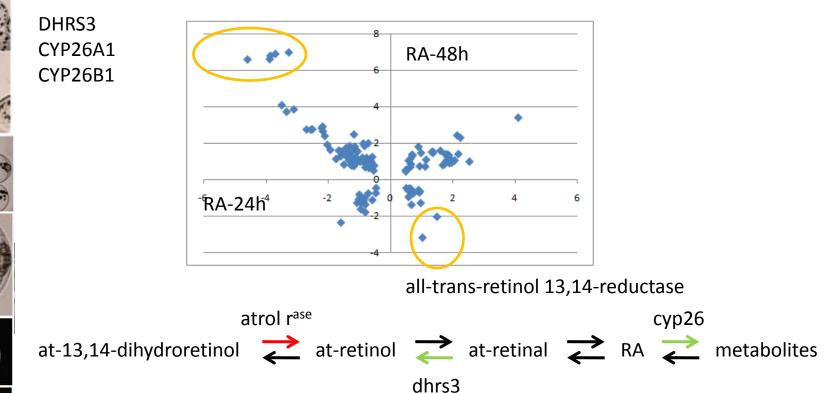
8	
	•
8 -6 -4 -2 -2 0	2 4 6 8 10
-4	*
	48h incubation
-12	<u>48N INCUDATION</u>

DEAB = f(RA) - 491 genes

↑ RA ↑ DEAB	↑ RA ↓ DEAB	↓ RA ↑ DEAB	↓ RA ↓ DEAB
139	129	77	146
	206 (



DE / RA pathway larvae





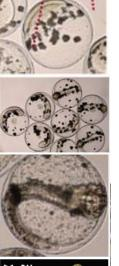
D1-PH

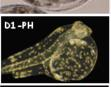


The increase in the number of genes regulated by RA likely reflects transcriptional and translational requirement











Stage: S2/S3 D10-PH



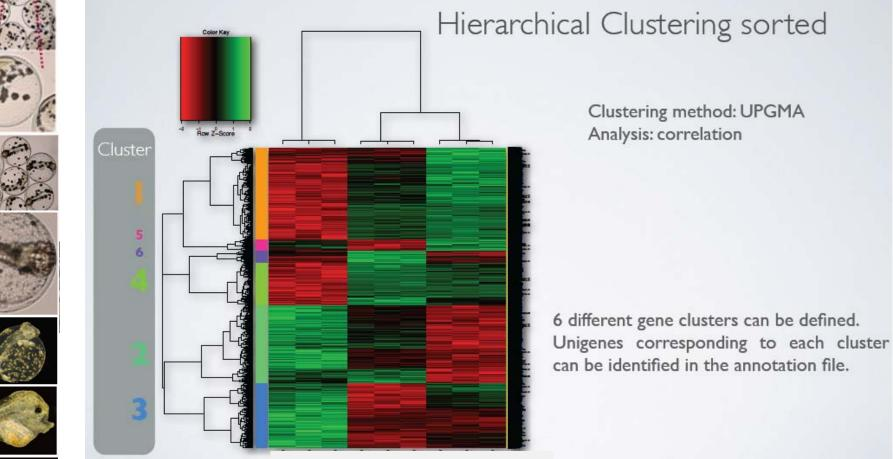
Raldh Cyp26 CRBPI_retinol-BP CRBPII_cellular RA-BP beta-carotene 15,15'monooxygenase 1 At retinol dehydrogenase RDH1 retinol dehydrogenase RDH5 retinol dehydrogenase RDH10A retinol dehydrogenase

	RA / 7	ГТЛРВ	DEAB		
	RNA-seq S solea	Open array S. sen	RNA-seq S solea	Open array S. sen	
	\checkmark	\checkmark	=	=	
	\uparrow	\uparrow	\checkmark	=	
	NA	\uparrow	\checkmark	\uparrow	
	NA	=	NA	\uparrow	
	\checkmark	=	=	=	
	\checkmark	=	=	=	
se	NA	=	NA	=	
se	NA	=	NA	\uparrow	
nase	\checkmark	\checkmark	\uparrow	\uparrow	

There is a good correspondance between RNA-Seq values from *S. solea* and open-array data from *S. senegalensis*



DE / Development series



Stages S2/S3 D18-PH

D1-PH

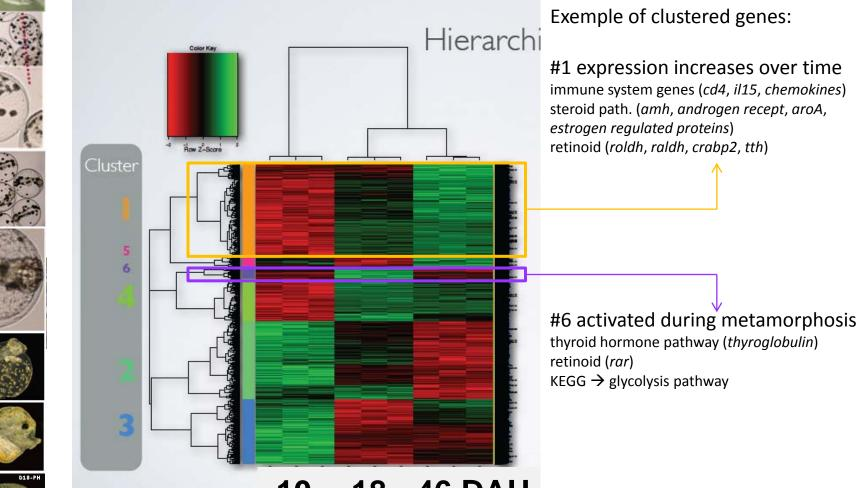
D10-PH



10 18 46 DAH



DE / Development series





D46-PH

D1-PH

D1 0 -PH



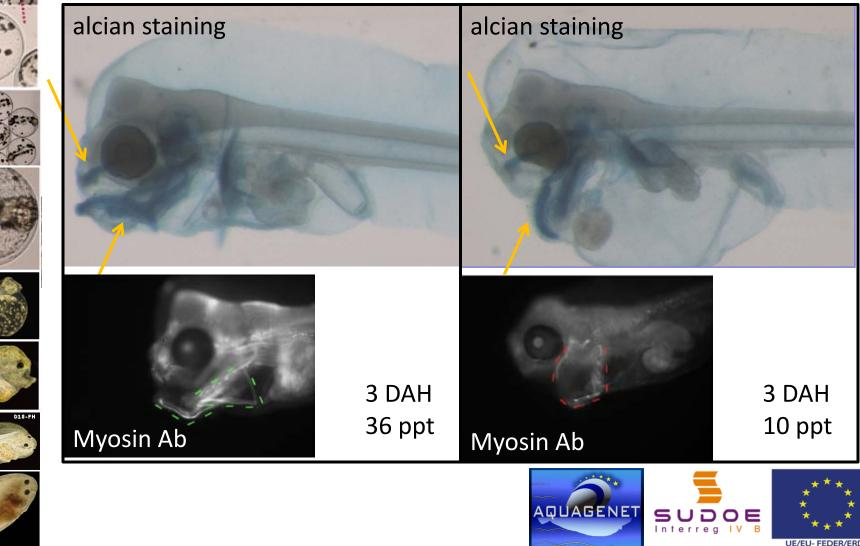






Larvae rearing at low salinity Ifremer

Low salinity improves larval growth and is more adapted to some rearing practices but generates deformations



D1-PH

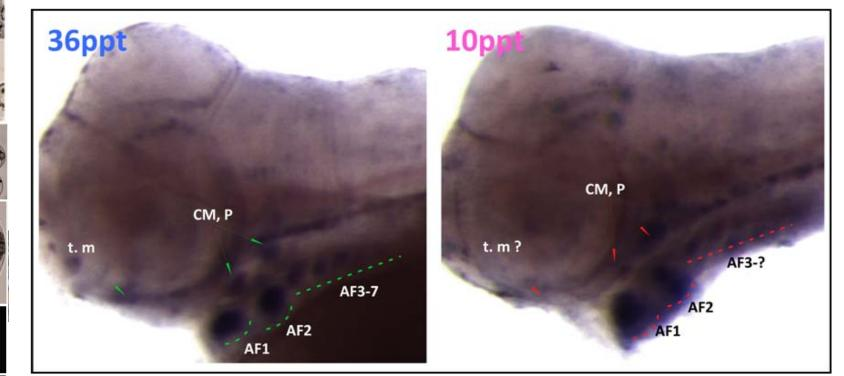
D10-PH

ages S2/S3

Deciphering mechanisms

sox9a 1DAH

Ifremer





D1-PH



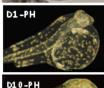
Neural crest cells are not proliferating and/or migrating correctly – specially for precursors of upper jaw





Conclusions

- A combination of 454 and Illumina sequencing has allowed the increase in the knowledge of *Solea sp.* transcriptomes with the identification of ca. 600.000 unigenes for each species
 - ~150.000 have a length >500 bp
 - 150.000/120.000 (22%) have identified orthologues
- This has allowed the development of several tools suitable for genes expression analysis (µarray, openarray) and has made easier the use of classical methods (qPCR, ish)







The use of several developmental stages and embryos or larvae manipulation (RA/DEAB but also salinity, temperature) will allow the deciphering of particular pathways in response to these factors and will give indications to improve or adapt rearing



Aknowledgments



Instituto de Investigación y Formación Agraria y Pesquera CONSEJERÍA DE AGRICULTURA Y PESCA

IFAPA El Toruño M. Manchado M. Ponce P. Armesto



D10-PH

D1 - PH

ages S2/S3 D46-PH



Univ. Malaga M.G. Claros **R.Bautista**

Ifremer **Ifremer** La Rochelle X. Cousin M.-L. Bégout



Ifremer

Univ. Barcelona J.V. Planas

Brest J. Zambonino D. Mazurais



MGX-Montpellier L. Journot

H. Parrinello

H. Benzekri http://www.scbi.uma.es/soleadb





