

# Development of a risk-ranking framework to evaluate simultaneously biological and chemical hazards related to food safety: Application to emerging dietary practices in France

Mounia Eygue, Florence Richard-Forget, Jean-Michel Cappelier, Laetitia Pinson-Gadais, Jeanne-Marie Membré

#### ▶ To cite this version:

Mounia Eygue, Florence Richard-Forget, Jean-Michel Cappelier, Laetitia Pinson-Gadais, Jeanne-Marie Membré. Development of a risk-ranking framework to evaluate simultaneously biological and chemical hazards related to food safety: Application to emerging dietary practices in France. Food Control, 2020, 115, pp.1-14. 10.1016/j.foodcont.2020.107279 . hal-02793400

HAL Id: hal-02793400 https://hal.inrae.fr/hal-02793400

Submitted on 20 May 2022

**HAL** is a multi-disciplinary open access archive for the deposit and dissemination of scientific research documents, whether they are published or not. The documents may come from teaching and research institutions in France or abroad, or from public or private research centers.

L'archive ouverte pluridisciplinaire **HAL**, est destinée au dépôt et à la diffusion de documents scientifiques de niveau recherche, publiés ou non, émanant des établissements d'enseignement et de recherche français ou étrangers, des laboratoires publics ou privés.



# Development of a risk-ranking framework to evaluate simultaneously biological and chemical hazards related to food safety: Application to emerging dietary practices in France

Mounia Eygue<sup>1</sup>, Florence Richard-Forget<sup>2</sup>, Jean-Michel Cappelier<sup>1</sup>, Laetitia Pinson-Gadais<sup>2</sup>, Jeanne-Marie Membré<sup>1\*</sup>

- 1. INRAE, Oniris, Secalim, 44307 Nantes, France
- 2. INRAE, MycSA, 33883 VILLENAVE D'ORNON, France

Running title: Development of a risk-ranking framework related to food safety

**Keywords:** MCDA; public health; PROMETHEE; toxicological risk assessment; microbiological risk assessment

<sup>\*</sup> Corresponding author: Jeanne-Marie Membré, INRAE, Secalim, Oniris – Site de la Chantrerie, CS 40706, 44307 Nantes Cédex 3, France. Email : jeanne-marie.membre@oniris-nantes.fr, Tel : +33 (0)2 40 68 40 58

## Abstract

1

2

3

4

5

6

7

8

9

10

11

12

13

14

15

16

17

18

19

20

21

22

The objective of this study was to develop a structured and transparent framework to rank emerging dietary practices. The first challenge was to rank simultaneously biological and chemical hazards using the same criteria whatever the nature of the hazard. For a list of dietary practices selected based on the results of a survey, hazard identification and health effect characterization was carried out. Taking only the top five practices led to the identification of 41 triplets "emerging dietary practice – hazard – health effect", which highlights the complexity of scoring risk in food safety. A wide variety of hazards, including microbes, parasites, mycotoxins, allergens and other chemical compounds were considered together with a range of health effects such as foodborne pathogen disease, anaphylaxis, cancer, immunosuppression, endocrine disturbance, etc. The second challenge was to develop a framework easy to populate and run. The risk-ranking framework included eight criteria: five to describe the severity, three to describe the likelihood. All of them were informed by literature data and food safety agencies' reports, plus experts' opinion. The PROMETHEE outranking MCDA technique, available in R package, was implemented. This risk-ranking framework applied to the results of our smallscale survey revealed that consuming nuts on a regular basis could be the emerging dietary habit presenting the highest-risk score, due to the aflatoxin B1 hazard and its associated health effect (liver cancer). This risk-ranking framework requires however to be applied furthermore in other contexts to evaluate its robustness and identify opportunities for improvement. Once consolidated, this framework will be highly relevant for food safety authorities and policy makers to move forward transparent and evidence-informed decisions.

#### 1 -Introduction

The issue of dietary practices has become an increased subject of interest and concern for European citizens as well as for public authorities for several decades (Balanza et al., 2007; Recours & Hebel, 2007; Varela-Moreiras et al., 2010). In fact, this evolution of consumer's behaviour could lead to ambivalent situations such as those pointed out by the French survey INCA 2 (Gazan et al., 2016). The authors noticed that the so-called "health-conscious consumers" seeking for high nutritional value food and with food preferences including wholemeal flour or multigrain bread, fruits and vegetables, soup and also uncooked fish, were potentially more at risk for exposure to some chemical substances than the average French population (Gazan et al., 2016). Likewise, the consumption of raw fruits and vegetables could lead to an over exposure to microbiological risk (European Commission, 2002). In the same manner, eating raw fish - a type of consumption that has doubled within the last ten years in France (Anses, 2017) - could contribute to increase biological risk including risk due to zoonotic parasites. Furthermore, food safety risks could also result from the trendy and increasingly popular dietary practices such as daily intake of nuts and seeds or soy milk drinking (Eneroth, Wallin, Leander, Nilsson Sommar, & Akesson, 2017; Sataque Ono, Hirooka, Rossi, & Ono, 2011; Setchell, 2001).

Evaluating and ranking food safety risks associated with emerging dietary habits is required to move forward to comprehensive recommendations to consumers who may be inclined to neglect food safety in favour of healthy nutritional messages. Risk-ranking is a coherent, comprehensive, transparent and evidence-based process that permits to identify and prioritize risks (Anderson, Jaykus, Beaulieu, & Dennis, 2011; EFSA, 2015; FAO, 2017; National Academies of Sciences, 2010). It has been used for years in food safety monitoring programs and its interest has been highlighted in numerous reports (Van der Fels-Klerx et al., 2018). In the context of dietary practices, it is particularly important that the risk-ranking methodology combines all relevant biological and chemical hazards that might be related to these practices. Thus, it is necessary to deliver a realistic, comprehensive and accurate rank of the practices whatever the nature of the hazards. However, it should be mentioned that ranking risks related to both biological and chemical hazards is highly complex since these two kinds of hazards

significantly differ in their characteristics which makes it hard to compare them using the same metrics (Langerholc, Lindqvist, & Sand, 2018). That is why, to date, only few developments aiming at comparing and ranking risks related to these two types of hazards associated with foods have been initiated by national and international agencies, like FDA and FAO (FAO, 2017; Newsome et al., 2009). One quantitative framework (FDA-iRISK) enabling users to assess, compare, and rank the risks posed by microbiological and chemical hazards in each of the food system stages (primary production; processing; distribution etc.) has been developed by the FDA in cooperation with the Institute of Food Technologists (IFT). FDA-iRISK uses input data related to exposure (consumption, prevalence, contamination levels), to dose-response relationships and to anticipated health effects of the hazard (Chen et al., 2013). Unfortunately, this whole set of data is not always available for all identified hazards and acquiring the lacking data may require considerable time, which prevents the implementation of rapid corrective actions. According to Van der Fels-Klerx et al. (2018), Multicriteria Decision Analysis (MCDA) appears as one of the most suitable methods for ranking simultaneously risks related to chemical and biological hazards, using both quantitative and qualitative data and criteria chosen by the decision maker. MCDA has been applied to public health (Baltussen & Niessen, 2006; Linkov et al., 2006); in food safety, a few MCDA frameworks have been suggested to include the burden of diseases in the decision making process beside cost of intervention, acceptability or sustainability (FAO, 2017; Fazil, Rajic, Sanchez, & McEwen, 2008; Ruzante, Grieger, Woodward, Lambertini, & Kowalcyk, 2017). However, in these frameworks, the details of the scoring method related to the biological and toxicological risk have not been provided.

52

53

54

55

56

57

58

59

60

61

62

63

64

65

66

67

68

69

70

71

72

73

74

75

76

77

78

79

80

The objective of the present study was to develop a structured and transparent framework to rank dietary practices considering simultaneously biological and chemical hazards. Moreover, the framework was design to i) be informed relatively rapidly (no need to generate data), ii) be reproducible and verifiable, iii) have a user-friendly interface, and finally iv) enable further improvement afterward. The MCDA PROMETHEE (Preference Ranking Organization Method for Enrichment Evaluations) method was chosen; PROMETHEE is an outranking method particularly efficient when quantitative and qualitative criteria have to be taken into consideration (Wątróbski, Jankowski, Ziemba, Karczmarczyk, & Zioło, 2019). Moreover, PROMETHEE method

has been used and advocated by FAO to classify risks related to food safety (FAO, 2017). The developed framework was tested using a set of data collected in France through a small-scale survey.

#### 2-Materials and methods

#### 2-1- Designing the risk-ranking framework for dietary practices

The framework developed here had the risk assessment definition (FAO/WHO Codex Alimentarius Commission, 2003) as reference, with severity and likelihood characterizing the risk. For each dietary practice, the list of hazards was established. For each hazard, the list of health effects was completed. These "dietary practice-hazard-health effect" constituted the triplets to be ranked. Next, for each triplet, eight criteria describing either the severity or the likelihood were scored according to a pre-established scoring rule (see columns in Table 1). The details of collected data to populate Table 1 is provided in the next section. Finally, different weights were given to each criterion (five criteria for severity and three for likelihood) with the aim to give the same importance to both severity and likelihood.

#### 2-2-Generating the data to populate the framework

#### 2-2-1-Identifying new dietary practices

An online survey was conducted using the SurveyMonkey tool: https://fr.surveymonkey.com/. SurveyMonkey has been operating in the EU for a number of years; the international headquarters are based in Dublin, Ireland. SurveyMonkey process respects the General Data Protection Regulation (GDPR) in force in Europe. It is reasonably cheap, the questionnaire is easy to set up and the survey is an on-line one. These four criteria led us to select this company. The survey was intended to the adult French population over 25 years old. It was published on French consumer's online forums such as "60 Millions de Consommateurs". Questions were closed-ended with single or multiple choice. The questions were oriented towards potentially risky practices based on INCA3 conclusions (Anses, 2017) and co-author's opinion. Moreover, two experts from public research institutes working in food safety domain were consulted:

Gaud Dervilly (Oniris, Nantes) for practices related to chemical contaminants, Jean-Pierre Cravedi (INRAE, Toulouse) for practices related to all other hazards. The two experts were consulted by individual interviews. After one month on-line, the questionnaire was closed. Results were transferred to Excel for a first analysis. It was considered that a practice was "emerging" when a person responding to the survey said that he/she had currently adopted this practice AND he/she did not (or only sporadically) have this practice 10 years ago. To develop the risk-ranking framework, the top five emerging practices were kept in the study.

#### 2-2-2-Identifying the hazards and the health effects related to each practice

#### a-Identifying the hazards

The list of hazards to be considered for each practice was established using the Food and Feed Safety Alerts – RASFF. The notifications associated with the food included in the practice (e.g. raw fish, nuts...) were checked for the period between March 2009 to March 2019. Next, the list of hazards was completed using the EFSA reports: "Trends and sources of zoonoses and zoonotic agents in foodstuffs, animals and feeding stuffs" during the 2000 to 2017 period and "The European Union summary report on trends and sources of zoonoses, zoonotic agents and food-borne outbreaks in 2017" (EFSA and ECDC, 2018). Finally, besides all the co-authors, the expert Jean-Pierre Cravedi, specialist in food toxicology was interviewed to refine the list.

#### b- Identifying the health effects

For each hazard, the health effects were established using the ANSES food-borne biohazard description factsheets (Anses, Updated 2019a) and "Les Etudes de l'Alimentation Totale – EAT" (Anses, Updated 2019b), for biological hazards and chemical hazards, respectively. The established list was completed by literature search and fine-tuned by food toxicologists and microbiologists (all co-authors plus Jean-Pierre Cravedi cited above).

#### 2-2-3-Scoring the criteria

For the severity, five criteria were informed: Fatality Rate, Proportion of hospitalized people among diagnosed people, Duration of symptoms, Probability of sequelae, Target population

134 (Table 1). For each triplet "practice-hazard-health effect", the criteria were scored as detailed 135 below. For mortality and hospitalization statistics related to biological hazards, the report « Morbidité 136 137 et mortalité dues aux maladies infectieuses d'origine alimentaires en France" (Vaillant, de Valk, & Baron, 2003) was considered. For mortality statistics related to carcinogenic chemicals, the 138 139 report « Survie des personnes atteintes de cancer en France métropolitaine 1989-2013 » 140 (Cowppli-Bony et al., 2016) was the primary source of information. The percentage of mortality 141 obtained from the previous reports was scored in a semi-quantitative scale to characterize the Fatality Rate as "low" for less than 5%, "medium" for scores between 5 and 50%, and "high" 142 when the score was higher than 50%. Likewise, the Proportion of hospitalized people among 143 144 diagnosed people was scored as "low" when less than 5%, "medium" for the 5-50 % range and "high" for values higher than 50%. 145 146 For the duration of symptoms related to biological hazards, the Anses food-borne biohazard 147 description factsheets (Anses, Updated 2019a) were analysed in addition to ICMSF (2018). 148 When this information was missing, the assigned score was based on a consensus among coauthors. The **Duration of symptoms** criterion was scored "Low" when duration was estimated 149 150 to be few days by co-authors or short according to ICMSF classification (ICMSF, 2018), "medium" when it was few weeks or moderate, "high" when it was more than several weeks or 151 152 long. The presence or absence of sequelae was assessed based on ICMSF (2018) or by co-author 153 154 consensus when the information was missing. The Probability of sequelae score was "low" 155 when associated to no sequelae, "medium" in the case of possible sequelae, "high" when sequelae are likely to occur. 156 The concerned population or "target population" by the health effect was assessed using ICMSF 157 (2018) or by consensus among co-authors when the information was missing; the Target 158 population score was "yes" when the general population was concerned, "no" when only a 159 specific population was concerned. 160

161 For the likelihood, three criteria were informed: Strength of the link between habit/food and 162 the hazard, Number of people adopting this habit, Percentage of people who "always" or 163 "often" follow this habit (Table 1). Data from the RASFF Portal were analysed to highlight the number of notifications related to 164 biological and chemical hazards. The number of outbreaks related to biological hazards was 165 166 defined according to the EFSA reports "Trends and sources of zoonoses and zoonotic agents in foodstuffs, animals and feeding stuffs" (from 2000 to 2017). These two quantitative values were 167 168 used to establish the Strength of the link between habit/food and hazard criteria. Firstly, the 169 RASFF notifications values were converted to low, medium, high scores respectively when there 170 were less than 100 notifications, between 100 and 1000 notifications, and more than 1000 171 notifications. The EFSA outbreak values were converted to low, medium, high scores when there were less than 5 outbreaks, between 5 and 50 outbreaks, and more than 50 outbreaks, 172 respectively. Secondly, the strength of the link between habit/food and hazard criterion was 173 174 established using the following rules: when the notification AND outbreak were both scored low, the Strength of the link between habit/food and hazard criterion was characterized as 175 176 "low"; when notification was scored high and the outbreak medium or high, and vice versa, 177 then the Strength of the link between habit/food and hazard criterion was characterized "high"; 178 in the other cases, the Strength of the link between habit/food and hazard criterion was characterized as "medium". 179 The Number of people having this habit and the Percentage of people "always" or "often"

The Number of people having this habit and the Percentage of people "always" or "often"

having this habit resulted from the survey analysis (Table 1). These numbers were reported as
they were, without any particular scoring system.

#### 2-2-4-The multicriteria analysis

- Table 1 was analysed with the MCDA PROMETHEE method (Brans, Vincke, & Mareschal, 1986).
- 185 PROMETHEE belongs to the outranking methods first introduced by Roy (1968). The analysis
- was done with the PROMETHEE package in R (version 3.5.1) associated with the R Studio
- 187 interface (version 1.1.463).

183

- In PROMETHEE, the overall ranking of the alternatives (hereby "practice-hazard-health effect"
- triplets) is generated using "positive flows", "negative flows" and "net flows". The positive flow,

190  $\phi^+$ , indicates the degree to which the alternative is dominating all others, the negative flow,  $\phi^-$ , indicates the degree to which the alternative is being dominated by all the others (Brans & 191 Vincke, 1985). The net flow,  $\phi = \phi^+ - \phi^-$ , is used to rank overall the alternatives: the 192 preferred alternative will get the highest net flow. An ideal alternative would have a positive 193 194 flow equal to 1, a negative flow equal to 0 and consequently a net flow equal to 1. 195 The preference chosen was V-shape for all criteria and the indifference was set to zero. The 196 weights were 1, 0.75, 0.75, 0.25, 0.25 for Fatality Rate, Proportion of hospitalized people among 197 diagnosed people, Duration of symptoms, Probability of sequelae, Target population, 198

respectively. This led to a total of 3 for the severity. The weights were 1, 1, 1 for Strength of the

link between habit/food and the hazard, Number of people having this habit, Percentage of

people "always" or "often" having this habit, respectively. This led to a total of 3 for the

likelihood, meaning that the same importance was given to severity and likelihood.

When the score of a criterion was given as a range - for instance the Medium to High score for 202

Hospitalization related to the triplet "Raw Fish - Cadmium - Renal impairment" - the lowest

value of the interval was used to establish the rank, for instance Medium in the previously

205 mentioned case.

199

200

201

203

204

206

207

208

209

210

211

212

213

214

215

216

217

#### 3-Results and Discussion

# 3-1- Framework to rank dietary practices regarding their potential biological and

#### chemical risks

The key conceptual features of the risk-ranking framework developed in the present study are reported in Figures 1 and 2. Figure 1 describes the general approach used to rank the dietary habits based on their potential biological and chemical risks. The first step aims at identifying dietary habits of interest. In our case, the considered dietary habits were the emerging ones selected based on the results of a survey. When such an initiative is undertaken by decision makers or food safety agencies, they usually use available data or build their own survey when the required data are lacking. The second step of the framework development aims identifying the most significant hazards associated with each practice: this hazard identification step can be achieved using different sources of information including data provided by Rapid Alert Systems

available in a specific country or area, experts knowledge and additional published scientific information. The last step of the framework development consists in identifying the adverse health effects for each hazard. There may be more than one health effect for a given hazard. This health effect identification can be carried out using scientific articles, agencies reports and experts' opinions. Once these three steps are achieved, a list of "Practice-Hazard-Health effect" triplets is obtained. The next step consists in ranking these triplets, based on an outranking MCDA method as detailed in Figure 2. Once each triplet had a score, i.e. a Phi value, dietary habits could be scored: the dietary habit included in the triplet having the highest score was ranked at the highest risky dietary habit.

Figure 2 highlights the steps implemented in the outranking PROMETHEE MCDA method to assess and compare the risks related to the whole set of "Practice-Hazard-Health effect" triplets previously identified. To rank all the triplets regardless of the nature of the hazard (i.e. microbes, parasites, mycotoxins, allergens, other chemical compounds), it was decided to adopt a unique set of criteria. Since the risk in the food safety domain is defined as a function of the probability of an adverse health effect and the severity of that effect consequential to a hazard(s) in food (FAO/WHO Codex Alimentarius Commission, 2003), it was decided to keep severity and likelihood as supra criteria (Figure 2). Moreover, it was decided to ascribe the same weight for these two supra criteria, i.e. to consider that severity was as important as likelihood and vice versa. This latter decision is of course subjective, some decision makers might have considered that severity is more important than likelihood, others the opposite. The advantage of using an outranking method relies on the fact that all the inputs, i.e. data and weights, are transparently implemented. If the framework developed here is used for the same application (i.e. emerging dietary habit) but with different inputs or weights, the outputs (i.e. the risk ranking) is likely to be affected. For instance, decision makers can visualise the effect of attributing a set of weights on the outputs. In other words, they can visualize how the final risk ranking score is sensitive, or not, to the weights that they have given to the eight criteria.

According to experts in food safety risk assessment and reports on risk-ranking, there are two main measures for estimating the severity of a health effect. The first measure is mortality and the second one is morbidity. For the microbiological hazards, these measures are

simultaneously quantified by calculating the Disability-Adjusted Life Year (DALY). Unfortunately this metric is not always applicable to chemicals since for many of them, the cause-effect relationship is hard to characterize (Van der Fels-Klerx et al. 2018). Accordingly, in the present study, we used the case fatality rate to score the mortality: this score was calculated by dividing the number of deaths due to a disease over the number of people diagnosed for this disease. As regards the morbidity, we used the following three criteria: (1) the proportion of hospitalized people due to a disease among the people that were diagnosed for the disease, (2) the duration of the symptoms and (3) the probability of sequelae. To better characterize the severity of the health effect, an additional criterion corresponding to the target population (the whole population or only a subset) was considered.

The likelihood, was assessed according to prevalence in food and consumption pattern (Figure 2). Prevalence in food was established using the strength of the link between dietary habit and/or food and the hazard based on the number of notifications and the number of outbreaks reported by food safety agencies. The consumption pattern includes the number of people who adopt the dietary habit and how often they are practising it. Such an assessment of the likelihood can be rapidly obtained and is objective (based on data) but of course this assessment is not as accurate as one based on the quantification of the contamination doses in the food. It is important to keep in mind that collecting dose level information is resource- and labour-intensive, especially if a large variety of dietary habits and food is considered.

Interestingly, the framework we developed enables ranking dietary practices based on their potential risk regarding either the population level or the individual level. Indeed, by excluding the consumption criteria from the likelihood, the analysis can be interpreted per individual. An assessment at the population level makes sense for a decision maker, for instance a food safety authority, who wants to issue recommendations or make decisions at the national or international level. An assessment at the individual level enables to target, for instance in a communication plan, a specific dietary habit which can result in potential risks for some consumers. Indeed, consumers have the right to be informed as regards the food they consume. A Eurobarometer survey in 2019 showed that food safety is equally as important as food origin, cost and taste in their purchasing decision-making (EFSA, 2019). More generally, consumer's

decisions are influenced, among other things, by health, economic, environmental, social, and ethical considerations.

276

277

278

279

280

281

282

283

284

285

286

287

288

289

290

291

292

293

294

295

296

297

298

299

300

301

302

303

304

To develop our risk-ranking framework, the PROMETHEE method (Brans et al., 1986), that has been used and advocated by FAO to classify risks related to food safety (FAO, 2017), was privileged. Besides, this approach is available as a package in R and is easy to implement. The general principle of outranking methods is to rank alternatives two by two based on criteria defined by the user and weights assigned to these criteria. Outranking methods enable to compare alternatives even if the criteria are semi-quantitative (e.g. low, medium, high) which is very convenient in the public health domain where the scoring system results at least partially from experts' opinion. Outranking methods have been widely employed in environmental problems when users are asked to select from a number of discrete alternatives (Herva & Roca, 2013). In the present study, the use of an outranking method was even more relevant as our objective was to establish a framework enabling to rank simultaneously biological and chemical hazards and that we had to face to a lack of data to quantify all criteria. The outranking PROMETHEE method has been acknowledged by Fazil et al. (2008) as an easy one to be implemented in the food safety domain. The PROMETHEE approach has allowed Ruzante et al. (2010) to prioritize six "pathogen bacteria – food matrix" pairs considering five criteria: public health, market impact, consumer perception and social sensitivity. In this latter study, the public health criteria were assessed according to the DALY metric, which is frequently used for estimating the burden of foodborne pathogens (Gkogka, Reij, Havelaar, Zwietering, & Gorris, 2011; Havelaar et al., 2004; Lake, Cressey, Campbell, & Oakley, 2010). Unfortunately this metric is rarely useable when chemical pollutants are considered (Van der Fels-Klerx et al. 2018).

While there have been recent initiatives of using MCDA to solve food supply chain problems (Duret et al., 2019; Sharma, Yadav, Mangla, & Patil, 2018), MCDA still remain less frequently used in the food industry sector than in other engineering sectors such as energy management (Mardani et al., 2017), building technology (Zavadskas, Antucheviciene, Vilutiene, & Adeli, 2018) or waste management (Soltani, Hewage, Reza, & Sadiq, 2015). However, recent initiatives performed at national scale (Merad, 2018) illustrate the interest of food safety agencies for aids in evidence-based decisions. Likewise, at the European scale, there is currently a demand for

holistic approaches considering food safety in addition to health benefits, public savings, environmental impacts, etc. (EFSA, 2018). Accordingly, , food safety research has been introduced as part of a systemic food system approach to achieve food and nutrition security in the Food2030 agenda (European Commission, 2016). Thus, the use of MCDA applications in food safety is planned to increase in the next future.

#### 3-2-Application to a case study

#### 3-2-1-Results of the survey:

A total of 301 people aged of more than 25 years, mainly from the French department "Loire Atlantique" responded to the survey addressing the issue of new dietary practices. Results are gathered in Figure 3. The five most important emerging practices that were highlighted by the survey were the consumption of seeds, the use of silicone cookware, the consumption of nuts, the consumption of plant milks and finally the consumption of raw fish with percentages of 47.84%, 33.55%, 31.56%, 28.57% and 26.91% of the total respondents, respectively. The survey size was relatively small and geographically not representative of France. Therefore, the conclusions of this case-study cannot be considered as definitive for the French population even if the top-five emerging practices identified here were in-line with what generally reported for the French population (Anses, 2017). Nevertheless, the main objective of this survey, that was quick to set up and easy to organise through internet, was to collect an objective list of emerging dietary practices, or at least a more objective list than one obtained by consulting a limited number of experts or scientists. It enabled to test the risk-ranking framework on real data since the survey provided enough information to this purpose.

#### 3-2-2- Hazards and health effects for each dietary habit

For each practice dietary habit, hazards were identified, and for each hazard, health effects were listed. For the first five most frequent dietary practices, a total of 41 Practice-Hazard-Health effect triplets with a large variety of hazards (microbes, parasites, mycotoxins, allergens, other chemical compounds) and health effects (foodborne pathogen disease, anaphylaxis, cancer, immunosuppression, endocrine disturbance...) was obtained. These first five dietary practices were used to validate the risk ranking framework. The associated data are presented in Table 1. For the most popular dietary habit within our 301-sample, i.e. the consumption of

seeds, 10 hazards and 13 Practice-Hazard-Health effect triplets were identified. Regarding the emerging consumption of nuts and plant milks, 11 and 2 triplets were identified, respectively. The consumption of raw fish led to a list of 15 triplets. Finally, concerning the use of silicone cookware, no particular hazard was identified and consequently no health effect; this absence of hazard was discussed with a toxicologist expert who stated that when consumers buy silicone cookware stamped "French Standard" in dedicated cooking shops or established supermarkets, no proven record of any potential harm effect can be retrieved (Jean-Pierre Cravedi, unpublished data). This emerging dietary habit was therefore discarded from the risk-ranking analysis.

For most of the biological hazards identified such as *Salmonella spp., Bacillus cereus*, norovirus, *Listeria monocytogenes, Clostridium perfringens, Vibrio parahaemolyticus*, it was considered that the health effect was "food poisoning" indiscriminately of the nature of the clinical signs since most of these agents are responsible for different syndromes including at the same time digestive signs, neurological signs, systemic signs etc. Moreover, since those hazards are acknowledged agents of specific food poisonings, associated mortality and morbidity data are well-informed whatever the related health effect. On the opposite, no mortality and morbidity data were available as regards chemical hazards. For this reason, the most significant health effects induced by a chronic digestive exposure were detailed (Ex: Liver cancer, reprotoxicity, anaphylaxis etc.) in order to estimate mortality and morbidity data based on these health effects.

After identifying the hazards and the health effects, the eight criteria were scored based on available data and experts' knowledge. It clearly appears in the red columns of Table 1 that almost all the triplets were characterized by high scores on certain criteria while medium or low scores were attributed to other criteria, which prompt us to use a multicriteria analysis to be able to classify the triplets.

#### 3-2-3- Risk-ranking based upon the PROMETHEE algorithm

For the whole population, the final rank of the Practice-Hazard-Health effect triplets is presented in Figure 4. The triplets with the highest risk, considering only four dietary practices,

were: Nuts-Aflatoxins B1-Liver Cancer, Nuts-Aflatoxins B1-Immunosuppression, Nuts-Propylene-Cancer, Nuts-Allergens-Anaphylaxis and Seeds-Aflatoxins B1-Liver Cancer with respective Phi(s) of 0.21, 0.14, 0.11, 0.11, and 0.10. The triplets Nuts-Aflatoxins B1-Liver Cancer and Seeds-Aflatoxins B1-Liver Cancer were characterized by equal scores on the Severity criteria. In contrast, on the likelihood criteria, with more than 3000 RASFF notifications as regards aflatoxin B1 contamination, nuts exceed largely seeds (105 notifications) in term of prevalence. Concerning the consumption, data included in the ranking analysis were the total number of consumers, whatever it was a new habit or not (meaning that the data used for scoring the likelihood are different from data used to identify new habit, see Figure 3). Nuts were declared to be consumed by 276 people 212 people have indicated a consumption of seeds. This difference is an additional reason explaining why nuts were scored above seeds in term of risk. The dietary habits having the lowest Phi scores were raw fish consumption, with Phi values of -0.10 for raw fish-C. perfringens-Food Poisoning and Raw fish-Norovirus-Food Poisoning. These low values mainly resulted from the "Low" scores ascribed to all the Severity criteria (Table 1). Risk-ranking results per individual are reported in Figure 5. Interestingly, when Nuts-Aflatoxins B1-Liver cancer and Nuts-Aflatoxins-Immunosuppression were still at the top, Plant milk-Phytoestrogens-Endocrine disturbance was in the third position in this individual ranking. This result indicates that when an individual frequently consumes plant milk, he/she exposes

4. Conclusion

362

363

364

365

366

367

368

369

370

371

372

373

374

375

376

377

378

379

380

381

382

383

384

385

386

387

388

389

A structured and transparent framework to rank emerging dietary practices considering simultaneously biological and chemical hazards was successfully developed and applied to a case study. The framework was adapted to a large variety of hazards, i.e. microbes, parasites, mycotoxins, allergens, other chemical compounds and of health effects: foodborne pathogen disease, anaphylaxis, cancer, immunosuppression, endocrine disturbance, etc. The risk-ranking framework included in total eight criteria: five to describe the severity, three to describe the

him/herself to a high risk of endocrine disturbance. As it was observed for the entire population,

applying the framework at the individual level led to the observation that consuming raw fish

was the dietary habit at the lowest risk among the emerging habits studied here in details.

likelihood. It was decided to give the same weight to severity and likelihood. Results could be interpreted at both population and individual levels. In our data-limited case-study, consuming nuts on a regular basis was the dietary habit presenting the highest risk score, due to the hazard aflatoxin B1 and its associated health effect (liver cancer). Nuts are increasingly appreciated and consumed, as a result of their nutritional benefits (source of omega-3 fatty Acids) and their ready to eat character (no need of preparation or cooking). A recent study addressing the riskbenefit of consuming nuts showed that cardiovascular health benefits may outweigh the burden of carcinogenic effects attributed to aflatoxin B1 exposure (Eneroth et al., 2017). Nevertheless, ranking food safety risks associated with dietary practices remains essential for setting priorities in research, identifying vulnerable sub-populations and tailoring consumer communication plan. It may be as well as a preliminary step before carrying out a more comprehensive risk-benefit assessment of food (Nauta et al., 2018). The risk-ranking framework was developed using the PROMETHEE outranking MCDA technique, available as a package in R. The technique was transparent and easy to run. Developing transparent, structured and easy-to-use tools are highly useful to food safety authorities in charge of making decisions and disseminating them to a large audience. Nevertheless, the risk-ranking framework developed here is still in an infancy stage, it needs to be tested furthermore and in other contexts. Once consolidated, this framework will be highly relevant for policy makers willing to move forward transparent and evidence-informed decisions. Besides, this framework could go beyond consumers's choices as food safety requirements should also consider the product origins (imported or exported), the way the product has been handled in processing and trade, and even the choice of raw materials.

412

413

414

415

416

390

391

392

393

394

395

396

397

398

399

400

401

402

403

404

405

406

407

408

409

410

411

#### Acknowledgement

Gaud Dervilly (Oniris, Nantes, France) and Jean-Pierre Cravedi (INRAE, Toulouse, France) are gratefully acknowledged for having shared their expertise in food contaminant and food toxicology.

417

Literature

120	Anderson, M., Jaykus, LA., Beaulieu, S., & Dennis, S. (2011). Pathogen-produce pair attribution
121	risk ranking tool to prioritize fresh produce commodity and pathogen combinations for
122	further evaluation (P <sup>3</sup> ARRT). Food Control, 22, 1865-1872.
123	http://dx.doi.org/10.1016/j.foodcont.2011.04.028
124	Anses. (2017). Étude individuelle nationale des consommations alimentaires 3 (INCA 3). In (pp.
125	1-535). Maisons-Alfort: ANSES/Santé publique France/ Ministère des solidarités et de la
126	santé/ Ministère de l'Agriculture.
127	https://www.anses.fr/fr/system/files/NUT2014SA0234Ra.pdf. Accessed 18 March 2020.
128	Anses. (Updated 2019a). Fiches de dangers biologiques transmissibles par les aliments.
129	https://www.anses.fr/fr/content/fiches-de-dangers-biologiques-transmissibles-par-les-
130	aliments. Accessed 18 March 2020.
131	Anses. (Updated 2019b). Les études de l'Alimentation Totale (EAT).
132	https://www.anses.fr/fr/content/les-%C3%A9tudes-de-lalimentation-totale-eat.
133	Accessed 18 March 2020.
134	Balanza, R., Garcia-Lorda, P., Perez-Rodrigo, C., Aranceta, J., Bonet, M. B., & Salas-Salvado, J.
135	(2007). Trends in food availability determined by the Food and Agriculture Organization's
136	food balance sheets in Mediterranean Europe in comparison with other European areas.
137	Public Health Nutrition, 10(2), 168-176. https://doi.org/10.1017/S1368980007246592
138	Baltussen, R., & Niessen, L. (2006). Priority setting of health interventions: the need for multi-
139	criteria decision analysis. Cost Effectiveness and Resource Allocation, 4, 9 pages.
140	https://doi.org/10.1186/1478-7547-4-14
141	Brans, J. P., & Vincke, P. (1985). A Preference Ranking Organisation Method: The PROMETHEE
142	Method for Multiple Criteria Decision-Making. Management Science, 31(6), 647-656.

https://doi.org/10.1287/mnsc.31.6.647

444	Brans, J. P., Vincke, P., & Mareschal, B. (1986). How to select and how to rank projects: The
445	Promethee method. European Journal of Operational Research, 24(2), 228-238.
446	http://dx.doi.org/10.1016/0377-2217(86)90044-5
447	Chen, Y., Dennis, S. B., Hartnett, E., Paoli, G., Pouillot, R., Ruthman, T., & Wilson, M. (2013). FDA
448	iRISK-A comparative risk assessment system for evaluating and ranking food-hazard
449	Pairs: Case studies on microbial hazards. Journal of Food Protection, 76(3), 376-385.
450	https://doi.org/10.4315/0362-028X.JFP-12-372
451	Cowppli-Bony, A., Uhry, Z., Guizard, V., Trétarre, B., Bouvier, A. M., Woronoff, A. S., &
452	Grosclaude, P. (2016). Survie des personnes atteintes de cancers solides en France
453	métropolitaine, 1989–2013. Revue d'Epidemiologie et de Sante Publique, 64, S201-S202.
454	https://doi.org/10.1016/j.respe.2016.06.084
455	Duret, S., Hoang, H. M., Derens-Bertheau, E., Delahaye, A., Laguerre, O., & Guillier, L. (2019).
456	Combining Quantitative Risk Assessment of Human Health, Food Waste, and Energy
457	Consumption: The Next Step in the Development of the Food Cold Chain? Risk Analysis,
458	39(4), 906-925. https://doi.org/10.1111/risa.13199
459	EFSA. (2015). Scientific Opinion on the development of a risk ranking toolbox for the EFSA
460	BIOHAZ Panel. <i>EFSA Journal</i> , <i>13</i> (1), 3939-4060. https://doi.org/10.2903/j.efsa.2015.3939
461	EFSA. (2018). Risk Assessment Research Assembly. EFSA Supporting Publications, 15(4), 1408E.
462	https://doi.org/10.2903/sp.efsa.2018.EN-1408
463	EFSA. (2019). 2019 Eurobarometer on Food Safety in the EU:
464	https://doi.org/doi:10.2805/661752.
465	EFSA and ECDC. (2018). The European Union summary report on trends and sources of
466	zoonoses, zoonotic agents and food-borne outbreaks in 2017. EFSA Journal, 16(12),
467	5500. https://doi.org/10.2903/j.efsa.2018.5500
468	Eneroth, H., Wallin, S., Leander, K., Nilsson Sommar, J., & Akesson, A. (2017). Risks and Benefits
469	of Increased Nut Consumption: Cardiovascular Health Benefits Outweigh the Burden of
470	Carcinogenic Effects Attributed to Aflatoxin B(1) Exposure. Nutrients, 9(12).
471	https://doi.org/10.3390/nu9121355

472	European Commission. (2002). Risk profile on the microbiological contamination of fruits and
473	vegetables eaten raw. In (pp. 1-45). Bruxelles: European Commission Health &
474	Consumer Protection Directorate-General.
475	https://ec.europa.eu/food/sites/food/files/safety/docs/sci-com_scf_out125_en.pdf.
476	Accessed 18 March 2020.
477	European Commission. (2016). Food 2030 - European R&I for food and nutrition security:
478	https://doi.org/doi:10.2777/069319.
479	FAO. (2017). Food Safety Risk Management Evidence-informed Policies and Decisions,
480	Considering Multiple Factors. FAO Guidance Materials. In Food Safety and Quality Series
481	4. Roma: FAO. http://www.fao.org/3/i8240en/I8240EN.pdf. Accessed 18 March 2020
482	FAO/WHO Codex Alimentarius Commission. (2003). Report of the Twenty-Sixth Session, Rome,
483	30 June - 7 July 2003. In (pp. 143). Rome: World Health Organization, Food and
484	Agriculture Organization of the United Nations.
485	http://www.fao.org/3/Y4800E/y4800e0o.htm#bm24. Accessed 18 March 2020.
486	Fazil, A., Rajic, A., Sanchez, J., & McEwen, S. (2008). Choices, choices: the application of multi-
487	criteria decision analysis to a food safety decision-making problem. Journal of Food
488	Protection, 71(11), 2323-2333. https://doi.org/10.4315/0362-028x-71.11.2323
489	Gazan, R., Bechaux, C., Crepet, A., Sirot, V., Drouillet-Pinard, P., Dubuisson, C., & Havard, S.
490	(2016). Dietary patterns in the French adult population: a study from the second French
491	national cross-sectional dietary survey (INCA2) (2006-2007). British Journal of Nutrition,
492	116(2), 300-315. https://doi.org/10.1017/s0007114516001549
493	Gkogka, E., Reij, M. W., Havelaar, A. H., Zwietering, M. H., & Gorris, L. G. (2011). Risk-based
494	estimate of effect of foodborne diseases on public health, Greece. Emerging Infectious
495	Diseases, 17(9), 1581-1590. https://doi.org/10.3201/eid1709.101766
496	Havelaar, A. H., Van Duynhoven, Y. T., Nauta, M. J., Bouwknegt, M., Heuvelink, A. E., De Wit, G.
497	A., Nieuwenhuizen, M. G., & van de Kar, N. C. (2004). Disease burden in The Netherlands
498	due to infections with Shiga toxin-producing Escherichia coli O157. Epidemiology and
499	Infection, 132(3), 467-484. https://doi.org/10.1017/S0950268804001979

500	Herva, M., & Roca, E. (2013). Review of combined approaches and multi-criteria analysis for
501	corporate environmental evaluation. Journal of Cleaner Production, 39, 355-371.
502	https://doi.org/10.1016/j.jclepro.2012.07.058
503	ICMSF. (2018). Microorganisms in Foods 7: Microbiological Testing in Food Safety Management
504	(2 <sup>nd</sup> ed.): Springer International Publishing. https://doi.org/10.1007/978-3-319-68460-4.
505	Lake, R. J., Cressey, P. J., Campbell, D. M., & Oakley, E. (2010). Risk ranking for foodborne
506	microbial hazards in New Zealand: Burden of disease estimates. Risk Analysis, 30(5), 743
507	752. https://doi.org/10.1111/j.1539-6924.2009.01269.x
508	Langerholc, T., Lindqvist, R., & Sand, S. (2018). Risk ranking of chemical and microbiological
509	hazards in food. <i>EFSA Journal, 16</i> . https://doi.org/10.2903/j.efsa.2018.e160813
510	Linkov, I., Satterstrom, F. K., Kiker, G., Batchelor, C., Bridges, T., & Ferguson, E. (2006). From
511	comparative risk assessment to multi-criteria decision analysis and adaptive
512	management: recent developments and applications. Environment International, 32(8),
513	1072-1093. http://doi.org/10.1016/j.envint.2006.06.013
514	Mardani, A., Zavadskas, E. K., Khalifah, Z., Zakuan, N., Jusoh, A., Nor, K. M., & Khoshnoudi, M.
515	(2017). A review of multi-criteria decision-making applications to solve energy
516	management problems: Two decades from 1995 to 2015. Renewable and Sustainable
517	Energy Reviews, 71, 216-256. https://doi.org/10.1016/j.rser.2016.12.053
518	Merad, M. (2018). La hiérarchisation des dangers microbiologiques et chimiques : les choux et
519	les carottes peuvent-ils être comparés ? https://www.anses.fr/fr/system/files/RSC-Co-
520	230518MERAD.pdf. Accessed 18 March 2020.
521	National Academies of Sciences. (2010). Enhancing Food Safety: The Role of the Food and Drug
522	Administration. https://www.nap.edu/read/12892/chapter/1. Accessed 18 March 2020.
523	Nauta, M. J., Andersen, R., Pilegaard, K., Pires, S. M., Ravn-Haren, G., Tetens, I., & Poulsen, M.
524	(2018). Meeting the challenges in the development of risk-benefit assessment of foods.
525	Trends in Food Science & Technology, 76, 90-100.
526	https://doi.org/10.1016/j.tifs.2018.04.004
527	Newsome, R., Tran, N., Paoli, G. M., Jaykus, L. A., Tompkin, B., Miliotis, M., Ruthman, T.,
528	Hartnett, F., Busta, F. F., Petersen, B., Shank, F., McEntire, L., Hotchkiss, L., Wagner, M., &

529	Schaffner, D. W. (2009). Development of a risk-ranking framework to evaluate potential
530	high-threat microorganisms, toxins, and chemicals in food. Journal of Food Science,
531	74(2), R39-R45. https://doi.org/10.1111/j.1750-3841.2008.01042.x
532	Recours, F., & Hebel, P. (2007). Évolution des comportements alimentaires : le rôle des
533	générations. Cahiers d'Economie et de Sociologie Rurales, 82-83, 79-108.
534	https://hal.archives-ouvertes.fr/hal-01201149
535	Roy, B. (1968). Classement et choix en présence de points de vue multiples. RAIRO - Operations
536	Research - Recherche Opérationnelle, 2, 57-75.
537	http://www.numdam.org/item/RO_19681962_1961_1957_1960/.
538	Ruzante, J. M., Davidson, V. J., Caswell, J., Fazil, A., Cranfield, J. A. L., Henson, S. J., Anders, S. M.,
539	Schmidt, C., & Farber, J. M. (2010). A multifactorial risk prioritization framework for
540	foodborne pathogens. Risk Analysis, 30(5), 724-742. https://doi.org/10.1111/j.1539-
541	6924.2009.01278.x
542	Ruzante, J. M., Grieger, K., Woodward, K., Lambertini, E., & Kowalcyk, B. (2017). The use of
543	multi-criteria decision analysis in food safety risk-benefit assessment. Food Protection
544	Trends, 37(2), 132-139. https://www.foodprotection.org/publications/food-protection-
545	trends/archive/2017-2003-the-use-of-multi-criteria-decision-analysis-in-food-safety-risk-
546	benefit-assessment/.
547	Sataque Ono, E. Y., Hirooka, E. Y., Rossi, C. N., & Ono, M. A. (2011). Chapter 13 - Mycotoxins in
548	Seeds and Nuts. In V. R. Preedy, R. R. Watson & V. B. Patel (Eds.), Nuts and Seeds in
549	Health and Disease Prevention (pp. 121-127). San Diego: Academic Press.
550	https://doi.org/10.1016/B978-0-12-375688-6.10013-1.
551	Setchell, K. D. R. (2001). Soy Isoflavones—Benefits and Risks from Nature's Selective Estrogen
552	Receptor Modulators (SERMs). Journal of the American College of Nutrition, 20, 354S-
553	362S. https://doi.org/10.1080/07315724.2001.10719168
554	Sharma, Y. K., Yadav, A. K., Mangla, S. K., & Patil, P. P. (2018). Ranking the Success Factors to
555	Improve Safety and Security in Sustainable Food Supply Chain Management Using Fuzzy
556	AHP. Materials Today: Proceedings, 5(5, Part 2), 12187-12196.
557	https://doi.org/10.1016/j.matpr.2018.02.106

558	Soltani, A., Hewage, K., Reza, B., & Sadiq, R. (2015). Multiple stakeholders in multi-criteria
559	decision-making in the context of Municipal Solid Waste Management: A review. Waste
560	Management, 35, 318-328. https://doi.org/10.1016/j.wasman.2014.09.010
561	Vaillant, V., de Valk, H., & Baron, E. (2003). Morbidité et mortalité dues aux maladies
562	infectieuses d'origine alimentaire en France https://www.anses.fr/fr/system/files/MIC-
563	Ra-MaladiesAlim.pdf Accessed 18 March 2020.
564	Van der Fels-Klerx, H. J., Van Asselt, E. D., Raley, M., Poulsen, M., Korsgaard, H., Bredsdorff, L.,
565	Nauta, M., D'Agostino, M., Coles, D., Marvin, H. J. P., & Frewer, L. J. (2018). Critical
566	review of methods for risk ranking of food-related hazards, based on risks for human
567	health. Critical Reviews in Food Science and Nutrition, 58(2), 178-193.
568	https://doi.org/10.1080/10408398.2016.1141165
569	Varela-Moreiras, G., Avila, J. M., Cuadrado, C., del Pozo, S., Ruiz, E., & Moreiras, O. (2010).
570	Evaluation of food consumption and dietary patterns in Spain by the food consumption
571	Survey: updated information. European Journal of Clinical Nutrition, 64, S37-43.
572	https://doi.org/10.1038/ejcn.2010.208
573	Wątróbski, J., Jankowski, J., Ziemba, P., Karczmarczyk, A., & Zioło, M. (2019). Generalised
574	framework for multi-criteria method selection. Omega, 86, 107-124.
575	https://doi.org/10.1016/j.omega.2018.07.004
576	Zavadskas, E. K., Antucheviciene, J., Vilutiene, T., & Adeli, H. (2018). Sustainable Decision-
577	Making in Civil Engineering, Construction and Building Technology. Sustainability, 10(1)
578	14. https://doi.org/10.3390/su10010014
579	
J. J	

## **Table**

Table 1: Scores given to the eight criteria (five related to severity, three to likelihood) used in the framework to rank simultaneously chemical and biological risks due to dietary practices. When the criteria were built on indicators, the score given to these indicators are provided as well. Table 1A: Plant origin products, Severity criteria. Table 1B: Plant origin products, Likelihood criteria. Table 1C: Silicone cookware and raw fish, Severity criteria. Table 1D: Silicone cookware and raw fish, Likelihood criteria.

588

581

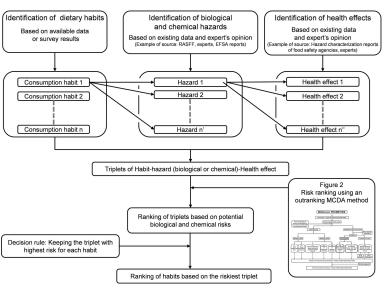
589

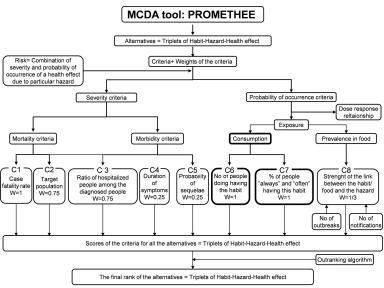
590

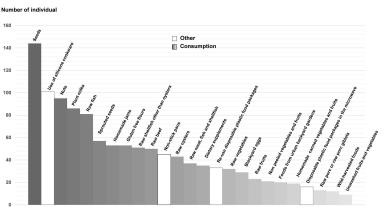
# Figure captions

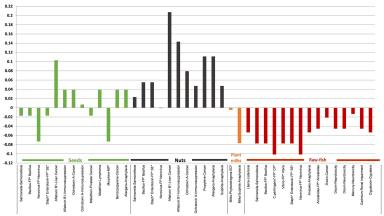
- Figure 1: Framework to rank food safety risk. One consumption habit could lead to more than
- one hazard, itself potentially associated with more than one health effect. Once all the triplets
- of "habit-hazard-health effect" are established, they are ranked using the PROMETHEE MCDA
- method (detailed in Figure 2).
- 595 Figure 2: Details of the PROMETHEE method applied for ranking food safety risk. The ranking is
- 596 based on criteria associated with severity or likelihood. All triplets "practice-hazard-health
- 597 effect" (named here alternative) are scored using the same criteria whatever the nature of the
- 598 hazard and the type of health effect.
- 599 Figure 3: List of emerging dietary practices sorted by the number of people having adopted in
- the last 10 years, it in our survey (301 people in total)
- 601 Figure 4: Net flow Phi, φ, given to the 41 triplets "practice-hazard-health effect" scored with the
- 602 PROMETHEE method. Analysis done at the population level.
- Figure 5: Net flow Phi,  $\phi$ , given to the 41 triplets "practice-hazard-health effect" scored with the
- 604 PROMETHEE method. Analysis done at the individual level.

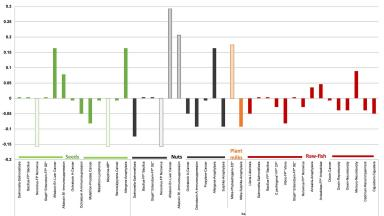
605











			_									Severity					I						Likelihood				
		Adverse health	Weight	Casa	e Fatality rat	to	Score	Ratio of hos	-	Score Ratio of		D. satisfact	0		D l l . !!!!	0		<b>T</b>	0	Strength of the	link betweer	n the habit/ food	and the hazar	rd	Score Strenght	Consur	
Habits	Hazard	effect	of evidence	Case	e Falailly fal	ie	Case	people ar diagnosed		hospitalized	Duration of symptoms	Duration of symptoms	Score Duration of	Probability of sequelae	Probability of sequelae	Score Probability	Target population	Target population	Score Target	No outbreaks (EFSA tends and sources of	Score of	No RASFF	Score of	Experts	of the link between the	Score No of people	Score % of people
			evidence	INVS AFSSA	Other	Experts	rate	INVS AFSSA	Experts	people among diagnosed	Anses factsheets	(Experts)	symptoms	Anses factsheets	(Experts)	of sequelae	Anses factsheets	(Experts)	population	Zoonoses and zoonotic agents reports 2009-2017)	No of outbreaks	notifications (2009-2019)	No of notifications	opinion	habit/ food and the hazard	having this	"always" or "often" having
				2004	reports			2004	-	people											·				tile ilazai u	040	this habit
_	Salmonella spp.  Bacillus cereus	Salmonellosis Food poisoning		<1% 0%		NA NA	L	22% 12%	NA NA	M	Few days Few hours	-	L I			L	-	NA		18	L M	442	M		M	212 212	46 46
-	Norovirus	Food poisoning	Proven	NA	NA	L	L	NA	L	L	Few days	NA	L		None	L	General population	NA		2	L	0			L	212	46
-	Staphylococcal Enterotoxins	Food poisoning	-	0%		NA	L	18%	NA	M	Few hours		L			L				24	М	0	_		M	212	46
-		Liver Cancer	Proven		85%	NΑ	н		>90%	н		Few weeks to	M to H			M			Yes			105	M		M	212	46
	Aflatoxin B1		(Group 1)		NA	1 1			M	··		few years						General					NA				46
-		Immunosuppression	Proven Possibly			L	L L			IVI		Long Few weeks to	M to U		Possible	IVI		population				105	IVI		IVI	212	46
0	Ochratoxin A	Cancer	(Group 2B)		34-67% NA	NA L to M	M to H		>90% M to H	M to U		few years	M to H			IVI	-					7		NA	<u> </u>	212	46 46
Seeds		Immunosupression Prostate Cancer	Proven			L to M	L to M		>90%	M to H		Long Few weeks to	M to H	NA	Sequelae	IVI	-	Specific	No	-		7			L	212	46
	Malathion		Probably (Group 2A)	NA	6%	INA	_	NA			NA	few years Few weeks to			-		NA NA	popultaion	140	NA NA	NA	<i>I</i>			_	212	40
_		Lymphoma	(3:33.4 = 3.4)		34%	NA	M		>90%	Н		few years	M to H		Possible	M						7	L		L	212	46
	Morphine	Morphine poisoning	Proven		NA NA	L	L		L	L		Short	L		None	L		General population	Yes			9			L	212	46
	Benzo(a)pyrene	Cancer	Proven		34-67%	NA	M to H		>90%	н		Few weeks to	M to H		Possible	М	-	рорололо				3			L	212	46
			(Group 1)		NA							few years						Specific		_							
	Allergens	Anaphylaxis	Proven		NA	M to H	M to H		Н	Н		Short	L		None	L		popultaion	No			NA	NA	Н	Н	212	46
Silicone Cookware	No hazard was identified	No adverse health effect was identified																									
_	Salmonella spp.	Salmonellosis	Proven	<1%			L	22%		M	Few days		L			L				3	L	52			L	276	69
_	Bacillus cereus	Food poisoning	Proven	0%	NA	NA	L	12%	NA NA	M	Few hours	_ NA	L		None	L	General population	NA		18	M	1	L	-	M	276	69
_	Staphylococcal Enterotoxins	Food poisoning	Proven	0%			L	18%		. M	Few hours	_	L			L	-		Yes	24	M .	0			M .	276	69
-	Norovirus	Food poisoning	Proven Proven	ND	NA 050/	L	L		L	L	Few days	Few weeks to	L			L		_		2	L	0		_	L	276	69
	Aflatoxin B1	Liver Cancer	(Group 1)		85%	NA	Н		>90%	н		few years	M to H			M	_	General population				3225	Н	NA	H	276	69
Nuts		Immunosuppression	Proven Possibly		NA 0.1.070/	L	L		M	M		Long Few weeks to	Н	NA		M	-			-		3225			н .	276	69
	Ochratoxin A		(Group 2B)		34-67%	NA	M to H	NA	>90%	н		few years	M to H		Possible	IVI		Specific population	No			29		-		276	69
-		Immunosupression	Proven Possibly	NA		L to M	L to M		M to H	M to H	NA	Long Few weeks to	Н			M	NA T	General		NA NA	NA	29	L	_	L	276	69
_	Propylene oxid (ppo)	Cancer	(Group 2B)		34-67%	NA	M to H		>90%	Н		few years	M to H			M		population	Yes	-		3			L	276	69
_	Allergens	Anaphylaxis	Proven		NA	M to H	M to H		Н	Н		Short	L		None	L		Specific	No			NA	NA	Н	Н	276	69
	Sulphite	Anaphylaxis				M to H	M to H		Н	Н		Short	L		None	L		population				12	L	NA	L	276	69
Plant	Phytoestrogenes	Endocrine disturbance	Proven	NA	NA	L to M	L to M	NA	M to H	M to H	Long	NA	Н	NA	Sequelae	Н	NA	Specific	No	NA	NA	0	NA	Н	Н	125	40
milks	Sulphite	Anaphylaxis				M to H	M to H	NA	Н	Н	NA	Short	L		None	L		population				6	L	У	L	125	40
	Listeria monocytogenes	listeriosis		25%			M	100%		Н	Many days	NA	M	Possible	NA	M	NA	Specific population	No	NA	NA	92	L	NA	L	178	22
-	Salmonella spp.  Bacillus cereus	Salmonellosis Food poisoning		<1% 0%			L	22% 12%	-	M	Few days Few hours		L			L				10 42	M	27			M	178 178	22
-	Clostridium perfringens	Food poisoning	_	<0 .1%		NA	L	1 .2%	_ NA	L	Few flours	+ +	L			L			v	10	M	0			M	178	22
	Vibrio parahaemolyticus	Food poisoning		7%	NA		L	21%		M	Few days		L		None	L	General population	NIA	Yes	2	L	0	L		L	178	22
_	Staphylococcal Enterotoxins	Food poisoning		0%			L	18%		M	Few hours	NA _	L			L	_	NA		62	H	3		_	M	178	22
D	Norovirus	Food poisoning  Anaphylaxis	5	ND NA		M to H	M to H	NA NA	H	H	Few days One day		L			L	Specific popultation	_	No	9	IVI	350	M		M	178 178	22 22
Raw fish	Anisakidae	Food poisoning	Proven -	0%		NA	L	75%	NA	Н	Few days to few weeks	5	L to M	NA NA	Possible	M	General population		Yes			350	M	NA	M	178	22
		Cancer		NA	34-67%	NA	M to H		>90%	Н		Few weeks to	M to H		Possible	M									L	178	22
	Dioxin and dioxin like PCBs	Reprotoxicity					L			M	NA	few years	Н			Н				NA	NA	22	L		L	178	22
	Mercury	Neurotoxicity  Neurotoxicity		NA	NA	L	L	NA	M	M	INA	Long	H		Sequelae	H	NA NA	General	Yes		INA	898	M		L M	178 178	22 22
	Cadmium	Renal empairment				L to M	L to M		M to H	M to H			Н			Н		population				56	L		L	178	22
	Ciquatoxins	Ciquatera poisoning		NΙΛ	10/	NΙΛ			N	Few months to few	NΔ	JA H	Possible	M				62	Н	ρ				178	22		

Possible

L: Low, M: Medium, H: High

Ciguatoxins

Ciguatera poisoning

												Severity							
Habits	Hazard	Adverse health effect	Weight of evidence		Case Fatality rate		Score Case Fatality	Ratio of hos people ar diagnosed	nong	Score Ratio of hospitalized people among	Duration of symptoms Anses factsheets	Duration of symptoms (Experts)	Score Duration of symptoms	Probability of sequelae Anses factsheets	Probability of sequelae (Experts)		Target population Anses factsheets	Target population (Experts)	Score Target population
				INVS AFSSA 2004	Other reports	Experts	rate	INVS AFSSA 2004	Experts	diagnosed people	7 41.000 140.0010010	(Exporto)	oyp.oo	7 11 10 00 1 11 10 10 10 10 10 10 10 10 1	(ZXPO:10)	o, coquoido		(Exporto)	population
	Salmonella spp.	Salmonellosis		<1%		NA	L	22%	NA	M	Few days		L			L		NA	
	Bacillus cereus	Food poisoning		0%		NA	L	12%	NA	M	Few hours	]	L			L			
	Norovirus	Food poisoning	Proven	NA	] NA	L	L	NA	L	L	Few days	NA	L		None	L	General population	NA	
	Staphylococcal Enterotoxins	Food poisoning		0%		NA	L	18%	NA	M	Few hours		L			L		General population	
	Ochratoxin A seeds	Liver Cancer	Proven (Group 1)		85%	NA	Н		>90%	Н		Few weeks to few years	M to H			M			Yes
		Immunosuppression	Proven		NA	L	L		M	M		Long	н		Possible	M			
	Ochratoxin A	Cancer	Possibly (Group 2B)		34-67%	NA	M to H	 	>90%	Н		Few weeks to few years	M to H	NA _		M			
Seeds	Johnatozin	Immunosupression	Proven	Proven	NA	L to M	L to M		M to H	M to H		Long	Н			M			
	NA de di Sec	Prostate Cancer	Probably		6%	NA	L		>90%	Н		Few weeks to few years	M to H		Sequelae	Н		Specific popultaion	No
	Malathion	Lymphoma	(Group 2A)	NA	34%	NA	M	NA	>90%	Н	NA	Few weeks to few years	M to H		Possible	M			
	Morphine	Morphine poisoning	Proven		NA NA	L	L M to H	L	L		Short	L		None	L		General population	Yes	
	Benzo(a)pyrene	Cancer	Proven (Group 1) Proven		34-67%	NA		_	>90%	н		Few weeks to few years	M to H		Possible	M			
	Benzo(a)pyrene  Allergens	Anaphylaxis		NA	M to H	M to H			Н	н		Short	L		None	L		Specific popultaion	No
	Salmonella spp.	Salmonellosis	Proven	<1%	NA		-	22%		M	Fow days							popultaiori	
	Bacillus cereus	Food poisoning	Proven	0%				12%	-	M	Few days	1	<u> </u>			L L			
					NA	NA			- INA		Few hours	NA NA			None		General population	NA	
	Staphylococcal Enterotoxins	Food poisoning	Proven	0%			L	18%		M	Few hours	-	L			L			Yes
	Norovirus	Food poisoning	Proven	ND	NA	L	L		L	L	Few days	<b>.</b>	L			L			
	Aflatoxin B1	Liver Cancer	Proven (Group 1)		85%	NA	Н		>90%	Н		Few weeks to few years	M to H			M		General population	
Nuts		Immunosuppression			NA	L	L		M	M		Long	Н	NA		M		population	
	Ochratoxin A	Cancer	Possibly (Group 2B)		34-67%	NA	M to H	NIA.	>90%	Н		Few weeks to few years	M to H		Possible	M		Specific	No
		Immunosupression	Proven	NA		L to M	L to M	NA	M to H	M to H	NA	Long	н			M	NA	population	
	Propylene oxid (ppo)	Cancer	Possibly (Group 2B)		34-67%	NA	M to H		>90%	Н		Few weeks to few years	M to H			M		General population	Yes
	Allergens	Anaphylaxis	Proven		NA	M to H	M to H		Н	Н		Short	L		None	L		Specific	No
	Sulphite	Anaphylaxis	1 10/611		INA	M to H	M to H		Н	Н		Short	L		None	L		population	140
Plant	Phytoestrogenes	Endocrine disturbance	Duarran	NIA	NIA	L to M	L to M	NA	M to H	M to H	Long	NA	Н	NIA	Sequelae	Н	NIA	Specific	Ne
milks	Sulphite	Anaphylaxis	Proven	NA	NA	M to H		NA	Н	н	NA	Short	H L	- NA	None	L	NA	Specific population	No No
							INI TO L												

							Likelihood				
				Strength of the li	nk between	the habit/ food	and the hazard		Score Strenght	Consu	ımption
Habits	Hazard	Adverse health effect	Weight of evidence	No outbreaks (EFSA tends and sources of Zoonoses and zoonotic agents reports 2009-2017)	Score of No of outbreaks	No RASFF notifications (2009-2019)	Score of No of notifications	Experts opinion	of the link between the habit/ food and the hazard	Score No of people having this habit	Score % of people "always" or "often" having this habit
	Salmonella spp.	Salmonellosis		3	L	442	М		M	212	46
	Bacillus cereus	Food poisoning		18	М	1			M	212	46
	Norovirus	Food poisoning	Proven	2	L	0	L		L	212	46
	Staphylococcal Enterotoxins	Food poisoning		24	M	0			M	212	46
	Aflatoxin B1	Liver Cancer	Proven (Group 1)			105	М	NA	M	212	46
		Immunosuppression	Proven			105	M		M	212	46
	Ochratoxin A	Cancer	Possibly (Group 2B)			7			L	212	46
Seeds		Immunosupression	Proven			7			L	212	46
	Malathion	Prostate Cancer	Probably	NA	NA	7	_		L	212	46
		Lymphoma	(Group 2A)		IVA	7	L		L	212	46
	Morphine	Morphine poisoning	Proven			9			L	212	46
	Benzo(a)pyrene	Cancer	Proven (Group 1)			3			L	212	46
	Allergens	Anaphylaxis	Proven			NA	NA	Н	н	212	46
	Salmonella spp.	Salmonellosis	Proven	3	L	52			L	276	69
	Bacillus cereus	Food poisoning	Proven	18	М	1			M	276	69
	Staphylococcal Enterotoxins	Food poisoning	Proven	24	M	0	L		M	276	69
	Norovirus	Food poisoning	Proven	2	L	0			L	276	69
	Aflatoxin B1	Liver Cancer	Proven (Group 1)			3225	Н	NA	Н	276	69
Nuts		Immunosuppression	Proven			3225			Н	276	69
	Ochratoxin A	Cancer	Possibly (Group 2B)			29			L	276	69
		Immunosupression	Proven	NA	NA	29	L		L	276	69
	Propylene oxid (ppo)	Cancer	Possibly (Group 2B)			3			L	276	69
	Allergens	Anaphylaxis	5			NA	NA	Н	н	276	69
	Sulphite	Anaphylaxis	Proven			12	L	NA	L	276	69
Plant	Phytoestrogenes	Endocrine disturbance	_			0	NA	Н	Н	125	40
milks	Sulphite	Anaphylaxis	Proven	NA	NA	6	L	у	L	125	40

											Severity								
Habits	Hazard	Adverse health effect	Weight of evidence	Case Fatality rate		Score Case Fatality	Ratio of hospitalized people among diagnosed people		Score Ratio of hospitalized people among	Duration of symptoms	Duration of symptoms	Score Duration of	Probability of sequelae Anses factsheets	oi sequeiae	Probability	Target population Anses factsheets	population		
				INVS AFSSA 2004	Other reports	Experts	rate	INVS AFSSA 2004	Experts	diagnosed people	Anses factsheets	(Experts)	symptoms		(Experts)	of sequelae		(Experts)	population
Silicone Cookware	No hazard was identified	No adverse health effect was identified																	
	Listeria monocytogenes	listeriosis		25%			M	100%		н	Many days	NA	M	Possible	NA	M	NA	Specific population	No
	Salmonella spp.	Salmonellosis		<1%			L	22%		M	Few days		L			L			
	Bacillus cereus	Food poisoning		0%		NA	L	12%	NA	M	Few hours		L			L			
	Clostridium perfringens	Food poisoning		<0 .1%			L	1 .2%		L	Few days		L			L	General population		Yes
	Vibrio parahaemolyticus	Food poisoning	<del> </del>	7%	NA		L	21%		M	Few days		L		None	L	General population	NA NA	163
	Staphylococcal Enterotoxins	Food poisoning		0%			L	18%		M	Few hours	Few days One day	L			L			
	Norovirus	Food poisoning		ND		L	L	NA	L	L	Few days		L			L	Specific popultation		
Raw fish	Anisakidae	Anaphylaxis	Proven	NA		M to H	M to H	NA	Н	Н	_		L			L			No
	Ailisakiuae	Food poisoning		0%		NA	L	75%	NA	н	Few days to few weeks		L to M	NA	Possible	M	General population		Yes
	Diavis and diavis like DODs	Cancer		NA	34-67%	NA	M to H		>90%	н		Few weeks to few years	M to H		Possible	M			
	Dioxin and dioxin like PCBs	Reprotoxicity					L			M	NA		Н			Н			
		Neurotoxicity		NA	NA	L	L	NA	M	M	NA.	Long	H		Sequelae	Н	NA	General	Yes
	Mercury	Neurotoxicity				1.1-14	L	NA NA	Maria	M		3	H		'	Н	14/1	population	103
	Cadmium	Renal empairment				L to M	L to M		M to H	M to H			Н			Н			
	Ciguatoxins	Ciguatera poisoning		NA	1%	NA	L		М	M	Few months to few years	NA	Н		Possible	M			

							Likelihood				
				Strength of the	e link betweer	n the habit/ food	d and the hazar	d	Score Strenght	Consur	mption
Habits	Hazard	Adverse health effect	Weight of evidence	No outbreaks (EFSA tends and sources of Zoonoses and zoonotic agents reports 2009-2017)	Score of No of outbreaks	No RASFF notifications (2009-2019)	Score of No of notifications	Experts opinion	Score Strenght of the link between the habit/ food and the hazard	Score No of people having this habit	Score % of people "always" or "often" having this habit
Silicone Cookware	No hazard was identified	No adverse health effect was identified									
	Listeria monocytogenes	listeriosis		NA	NA	92	L	NA	L	178	22
	Salmonella spp.	Salmonellosis		10	М	27			M	178	22
	Bacillus cereus	Food poisoning		42		0			M	178	22
	Clostridium perfringens	Food poisoning		10	М	0			M	178	22
	Vibrio parahaemolyticus	Food poisoning			2	L	0	L		L	178
	Staphylococcal Enterotoxins	Food poisoning		62	Н	3			M	178	22
	Norovirus	Food poisoning		9	М	1			M	178	22
Raw fish		Anaphylaxis	Proven			350	М		M	178	22
itaw iisii	Anisakidae	Food poisoning	1 10 101			350	M	NA	M	178	22
	Diamin and diamin like DODs	Cancer		NA		22			L	178	22
	Dioxin and dioxin like PCBs	Reprotoxicity			NIA	22	L		L	178	22
		Neurotoxicity			NA				L	178	22
	Mercury	Neurotoxicity				898	М		M	178	22
-	Cadmium	Renal empairment				56	L		L	178	22
	Ciguatoxins	Ciguatera poisoning		62	Н	8	L		L	178	22