

Stem damage in New Zealand planted forests

Jenny C. Grace, Céline Meredieu

▶ To cite this version:

Jenny C. Grace, Céline Meredieu. Stem damage in New Zealand planted forests. COST FP0603 Final meeting, Regional office EFIATLANTIC. FRA., Mar 2012, Pierroton-Cestas, France. 18 p. hal-02803533

HAL Id: hal-02803533 https://hal.inrae.fr/hal-02803533


Submitted on 5 Jun2020

HAL is a multi-disciplinary open access archive for the deposit and dissemination of scientific research documents, whether they are published or not. The documents may come from teaching and research institutions in France or abroad, or from public or private research centers. L'archive ouverte pluridisciplinaire **HAL**, est destinée au dépôt et à la diffusion de documents scientifiques de niveau recherche, publiés ou non, émanant des établissements d'enseignement et de recherche français ou étrangers, des laboratoires publics ou privés.



Stem damage in New Zealand planted forests

J.C. Grace and C. Meredieu



Background

- Growth Models
 - Assume straight stems
 - Regular branching pattern
- But trees are not "perfect", especially in windy environments
 - For example: trees can lose their top in a storm
 - Results in:
 - Poor stem form
 - Large branches
- Descriptive codes are recorded in New Zealand
 Permanent Sample Plots



Descriptive codes – related to branching

- BW: Basket Whorl
- DL: Double leader
- FK: forked, two leaders above 1.4 m
- ML: multileader
- DT: dead top
- TO: top out
- LR: leader replacement
- RC: ramicorn
- MF: undefined malformation



Descriptive codes – related to stem form

- SW: gentle sweep
- BS: extreme butt sweep
- CK: crooked
- LN: growing with excessive lean
- SO: socketing
- TP: toppled, roots damaged but tree alive



Descriptive codes – forked trees

- Trees forked below 1.4 m counted as separate trees
- For this study, such trees assigned descriptive code LF (low fork)



This study: Analysis of stem descriptive codes

- Radiata Pine trials
 - Genetics and stocking
 - Eight radiata pine trials containing a range of improved seedlots including ones developed for wood density
- Douglas-fir trial
 - Stocking and Pruning
 - One trial with a range of silvicultural treatments

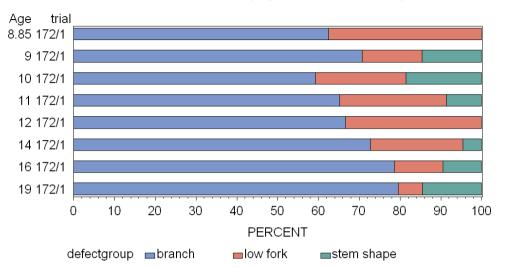


5 trials planted in 1992, 3 planted in 1994 Each trial contains:

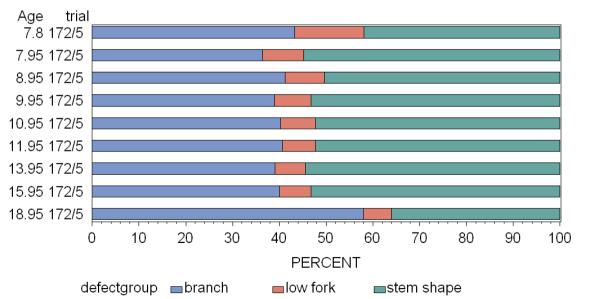
- Up to 7 seedlots
- Two silvicultural treatments
 - 1. Plant 500 stems/ha and leave
 - Plant 1000 stems/ha, thin to 400 at mean crop ht of 7 to 8 m and prune to 2 m



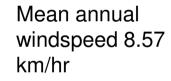
 Proportion of different defect codes varies with site conditions



Stem defects FR172/1, Woodhill (only A and W status codes)



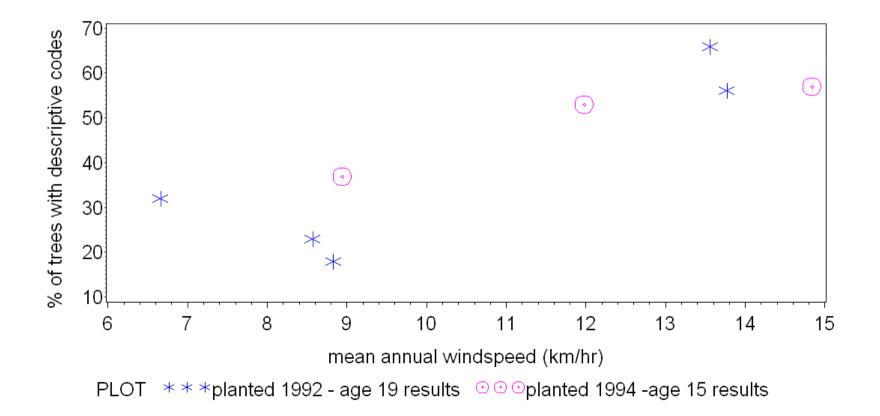
Stem defects FR172/5, Takitoa (only A and W status codes)



Mean annual windspeed 13.56 km/hr



• Proportion of trees with descriptive codes tends to increase with increasing mean annual windspeed



- Treatment significant: 5 of 8 sites
- Seedlot significant: 4 of 8 sites
- Long-internode seedlot (selected for few branch cluster) generally more trees with "defects" than other seedlots
- Seedlots selected for high and low wood density similar amounts of defects



Douglas-fir trial in North Island



•

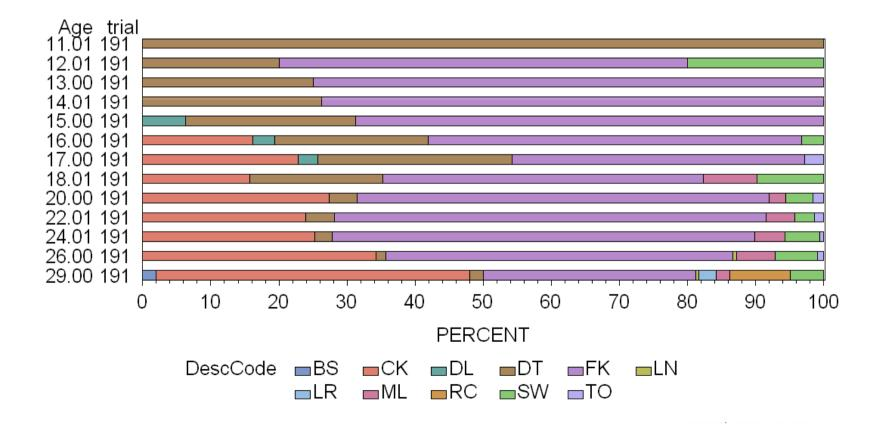
Douglas fir trial

- Site: mean annual windspeed 8.34 km/hr
- Planted 1982
- Thinned once at age 10.93 years
- Final stocking either 250, 500 or 750 stems/ha
- Unpruned or pruned regimes
- Pruning regimes combination of:
- Crown remaining after pruning lift: 4, 6 or 8 m
 - Nominal prune height 6 or 12 m (did not reach 12 m)
 - Stems pruned 250 or 500 sph




Douglas fir Trial

• Fork, most recorded defect. Crook also common



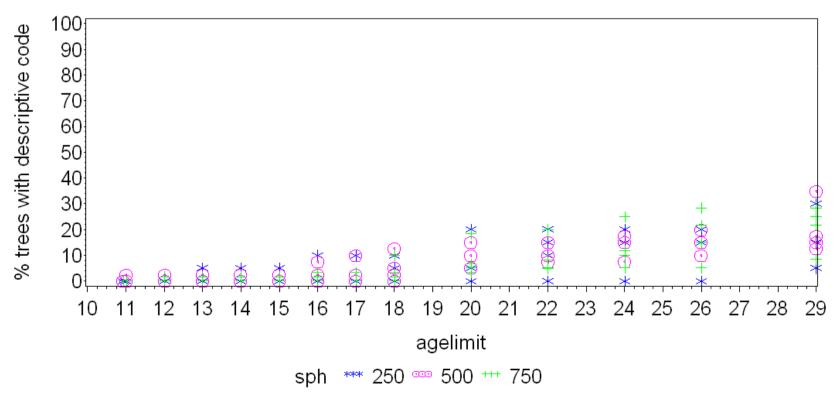
Douglas-fir Trial

- No significant difference with treatment
- On average 9% of trees have a descriptive code at age 20 years, and 18% by age 29 years



Douglas-fir trial

• Time trend in descriptive codes for unpruned plots with different final crop stockings



silviculture=.- 0- 0

How to integrate descriptive codes into forest management tools?

- Tree growth model
 - Add a descriptive code to the individual tree
 - At a thinning step in order to constraint the thinning
 - At each step depending of age/ tree density/genetic
 - In connection with a wind model to model the wind breakage probability
- Wood quality model
 - Add a descriptive code to the individual tree
 - To integrate a decrease in wood quality due to tree form



How to integrate descriptive codes into forest management tools

- GIS system
 - To display the risk zone for worst tree form

- Perception from New Zealand industry
 - Too difficult to integrate branch response to damage into modelling systems
 - They already have "fudge-factors" that account for this type of loss



Acknowledgements

- Future Forest Research for use of data
- Carolyn Andersen for extracting the tree data
- Duncan Harrison for extracting wind data
- TRANZFOR for funding Celine's visit to New Zealand

