

Impact of the statistical method, training dataset, and spatial scale of post-processing to adjust ensemble forecasts of the height of new snow

Jari-Pekka Nousu, Matthieu Lafaysse, Guillaume Evin, Matthieu Vernay, Joseph Bellier, Bruno Joly, Maxime Taillardat, Michaël Zamo

▶ To cite this version:

Jari-Pekka Nousu, Matthieu Lafaysse, Guillaume Evin, Matthieu Vernay, Joseph Bellier, et al.. Impact of the statistical method, training dataset, and spatial scale of post-processing to adjust ensemble forecasts of the height of new snow. EGU General Assembly Conference, EGU, May 2020, Virtual, France. hal-02912563

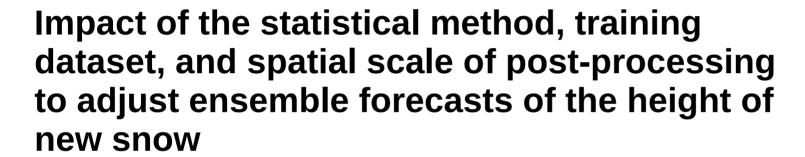
HAL Id: hal-02912563 https://hal.inrae.fr/hal-02912563v1

Submitted on 6 Aug 2020

HAL is a multi-disciplinary open access archive for the deposit and dissemination of scientific research documents, whether they are published or not. The documents may come from teaching and research institutions in France or abroad, or from public or private research centers.

L'archive ouverte pluridisciplinaire **HAL**, est destinée au dépôt et à la diffusion de documents scientifiques de niveau recherche, publiés ou non, émanant des établissements d'enseignement et de recherche français ou étrangers, des laboratoires publics ou privés.





Jari-Pekka Nousu^{1,2}, <u>Matthieu Lafaysse</u>¹, Guillaume Evin³ Matthieu Vernay¹, Joseph Bellier^{4,5}, Bruno Joly⁶, Maxime Taillardat^{6,7}, Mickaël Zamo^{6,7}







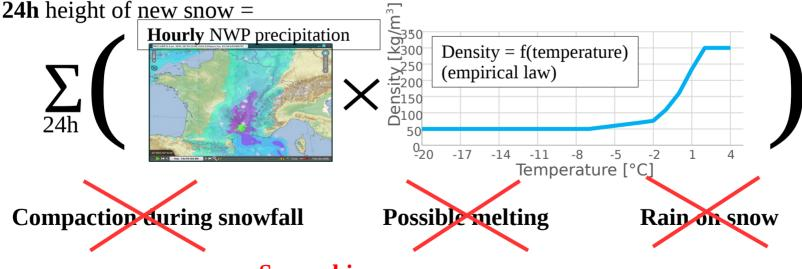


Context

- Forecasting the height of new snow:
 - Safety and economic concerns



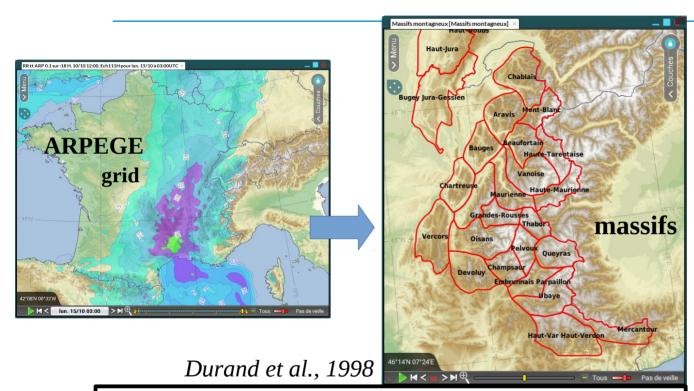
Meteo-France automatic forecasts currently available (website and smartphone apps) :





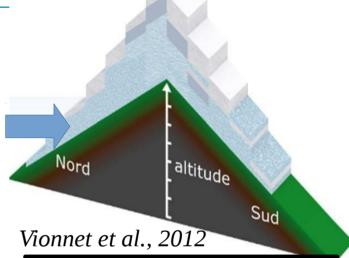


Alternative: Physical modelling SAFRAN-Crocus



SAFRAN:

- Spatial aggregation of ARPEGE on *massifs* (~1000 km²)
- Adjust meteorological variables at various elevations



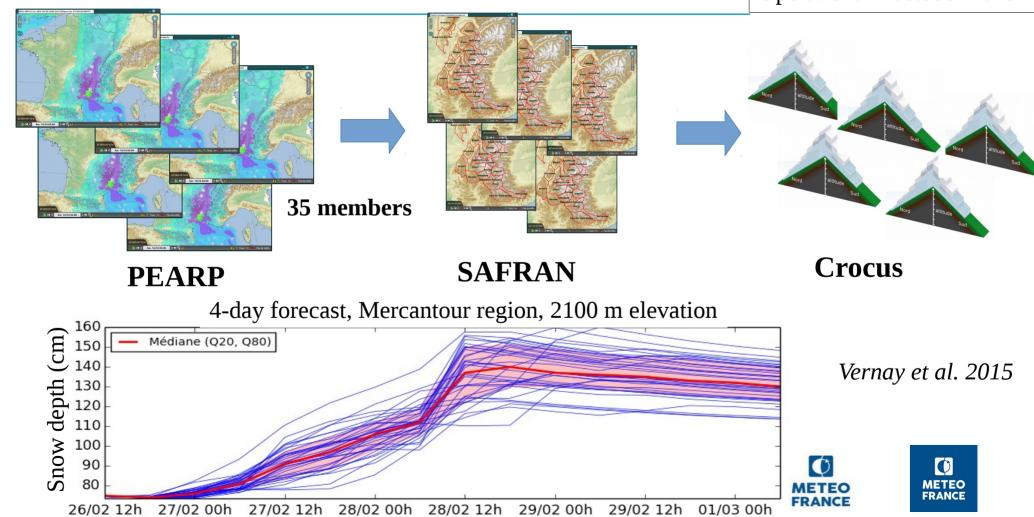
Crocus:

- Falling snow density = f(temperature, wind speed)
- Explicit mechanical compaction
- Melting (energy balance)
- Compaction due to liquid water (rain on snow)



Ensemble forecasts PEARP-S2M

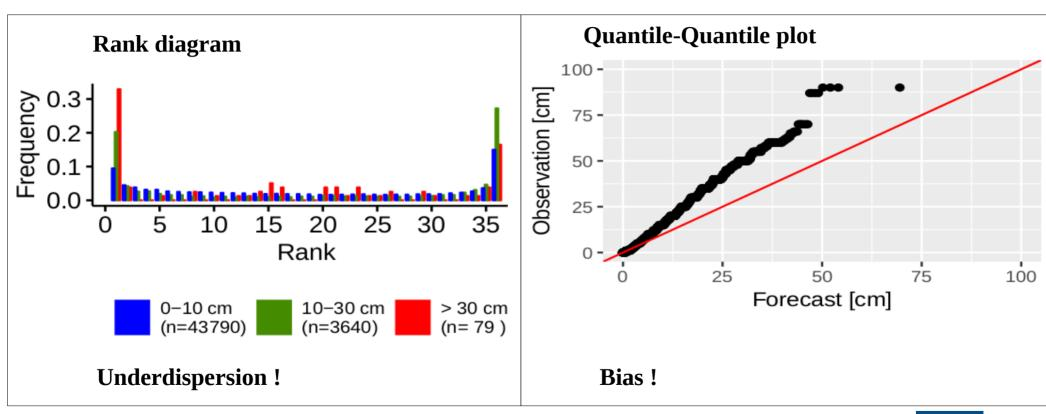
Experimental from 2014 Operational : october 2019





Raw ensemble forecasts PEARP-S2M

Evaluation over all massifs Winter 2017-2018







State of the art

- Physical ensemble modelling of the snowpack improves the forecast of the height of new snow compared to:
 - Direct NWP outputs (Champavier et al., 2018)
 - Deterministic systems (Vernay et al., 2015)
- Ensemble Model Output Statistics (EMOS) are useful to forecast the height of new snow from direct ensemble NWP outputs (precipitation and temperature)
 (Stauffer et al., 2018; Scheuerer and Hamill, 2019)
- Quantile Regression Forests (QRF) can incorporate more predictors and have added value for precipitation forecasts (Taillardat et al., 2019)

Questions

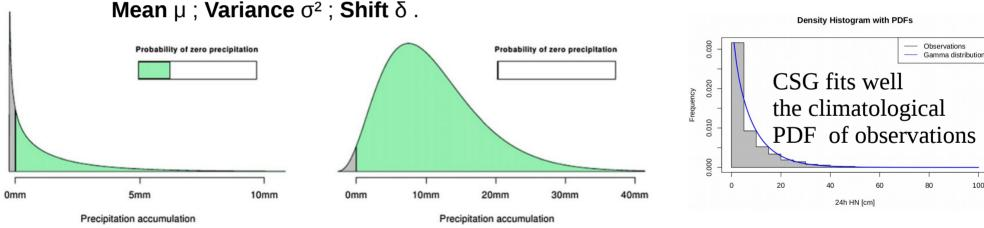
- Can Ensemble Model Output Statistics (EMOS) improve the forecasts from physical modelling ?
 - What is the best training dataset?
 - What is the spatial validity of the post-processing?
- Can Quantile Regression Forests (QRF) improve the skill compared to EMOS?





Statistical post-processing: method

- In Nousu et al., NPG, 2019, we apply the EMOS method used by Scheuerer and Hamill (2015; 2018) for precipitation forecasts:
 - We assume that the conditional distribution of the forecast HN to the raw ensemble forecasts follow a Censored Shifted Gamma (CSG) defined by 3 parameters :



 Regression model between CSG parameters and synthetic properties of the raw ensemble (mean, dispersion, probability of 0 cm)

FRANCE



Statistical post-processing: calibration

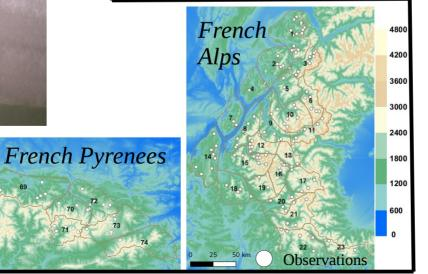
Predictand:

Network of local observations of the 24h height of new snow



Observations

2 Predictor datasets: Ensemble forecasts PEARP-S2M				
	Period	Members	Initial conditions	Resolution and physics
Reforecast	1994-2016	10	Unperturbed	Homogeneous
Real-time forecasts	2014-2017	35	Perturbed	Heterogeneous



Spatial scale of the calibration:

- Massif scale
- Station scale

Evaluations:

- From real-time forecasts, winter **2017-2018**



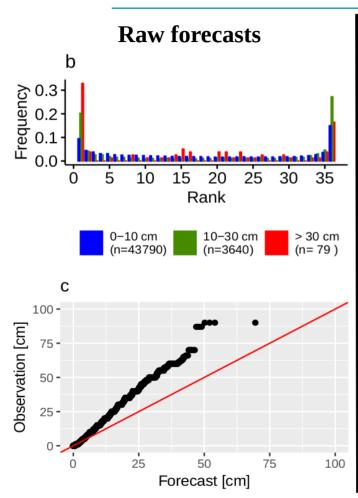
EMOS: results

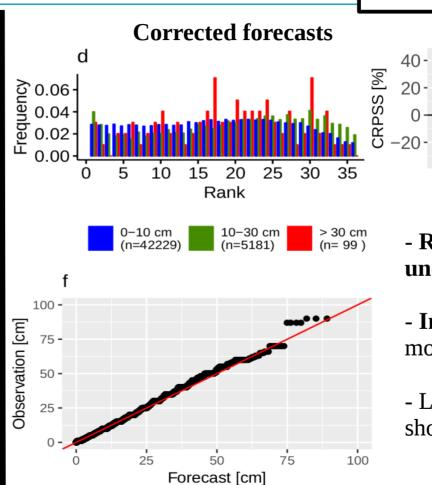
Nousu et al., NPG, 2019

Training: reforecasts 1994-2016 Evaluation: real-time forecasts 2017-2018

CRPSS (Reference: raw forecasts)

96h







40-

- **Improvement of CRPS** on most stations.

O

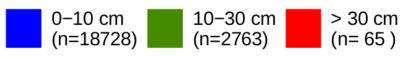
METEO

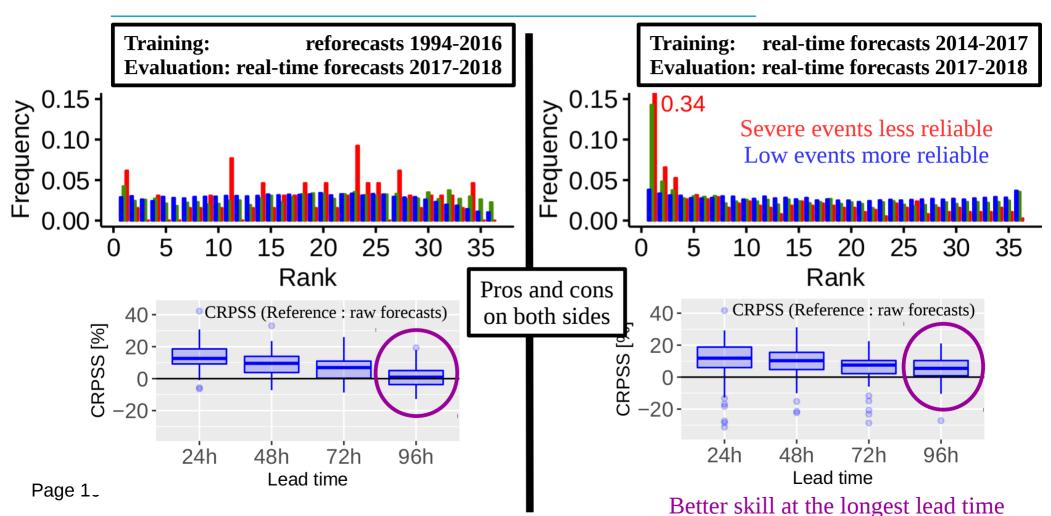
FRANCE

- Larger improvement at short lead times.



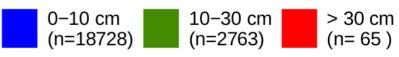
Sensitivity to training dataset Nousu et al., NPG, 2019

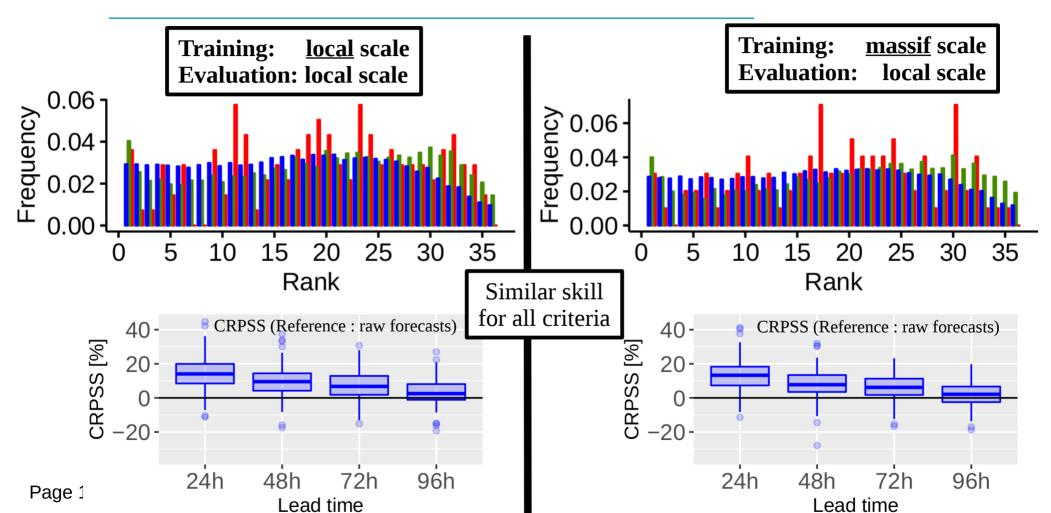






Sensitivity to spatial scale Nousu et al., NPG, 2019



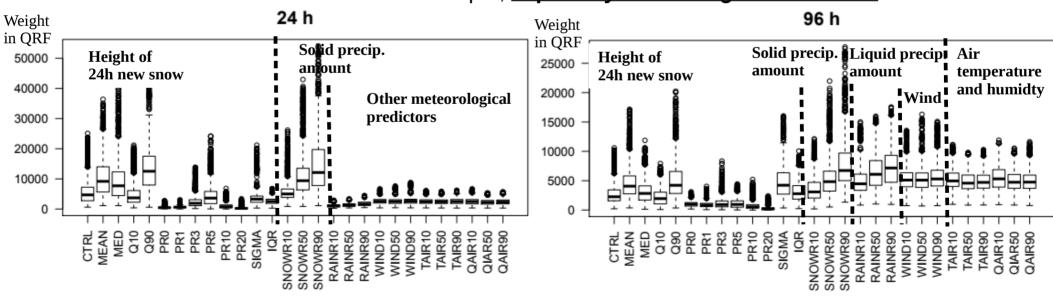




Added value of Quantile Regression Forests (QRF)

Evin et al., in prep.

- Limitation of EMOS :
 - When all raw members expect 0 cm of snow but some rainfall, EMOS always forecast 0 cm (it does not account for potential errors in the rain-snow limit elevation)
- QRF has been tested with a large set of variables as predictors
 - It is shown that rainfall amount and temperature are useful predictors to be associated with the simulated new snow depth, <u>especially at the longest lead times</u>



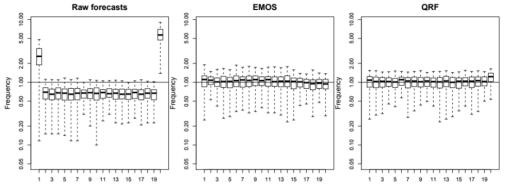


Added value of Quantile Regression Forests (QRF)

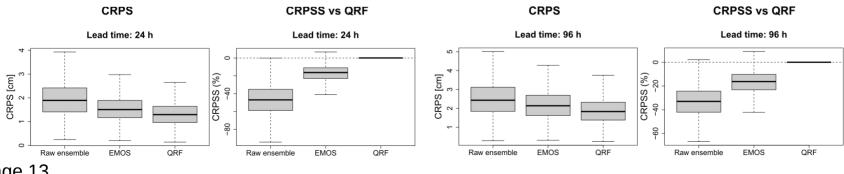
Evin et al., in prep.

The statistical properties of the post-processed are satisfactory in both cases

(flat rank histograms for both EMOS and QRF)



- A significant improvement of CRPS is obtained with QRF in theoretical experiments based on the 22-year reforecast dataset (22* [21-year training, 1-year validation])
 - → Better predictive power





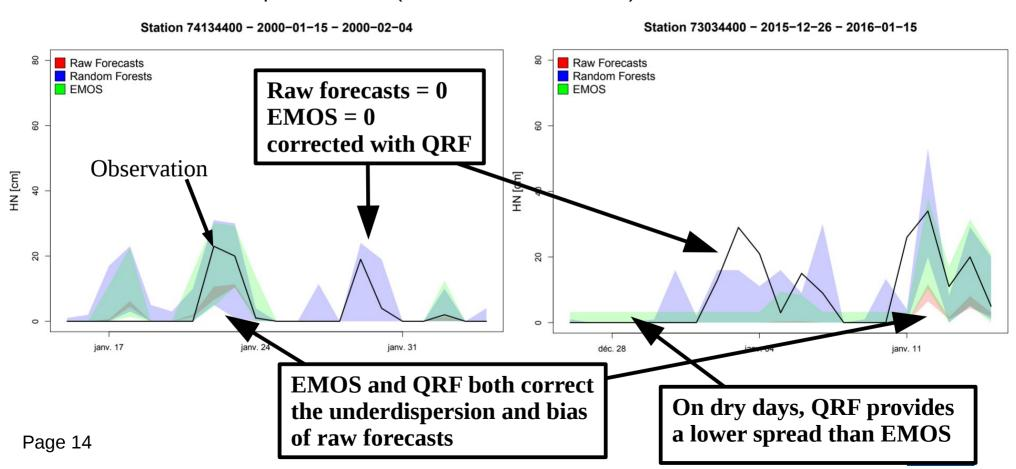
Page 13



Added value of Quantile Regression Forests (QRF)

Evin et al., in prep.

Illustrations on specific cases (24h lead time forecasts):





Conclusions

- Raw ensemble forecasts + snowpack modelling provide predictive but biased and underdispersive forecasts not well suited for automated products.
- Ensemble Model Output Statistics (EMOS) improve the forecasts from physical modelling.
 - What is the **best training dataset**?
 - → **Long reforecasts** improve the **reliability** of the post-processed forecasts for the severe and **unusual events**
 - → But they should me **more homogeneous** with the operational system (initial perturbations)
 - What is the spatial validity of the post-processing?
 - → **Spatial consistence of biases** allows to apply corrections at the massif scale (1000 km²)
- Quantile Regression Forecasts (QRF)
 - Better predictive skill in theoretical experiments thanks to other predictors
 - Further work required to test the robustness when transfered to real time forecasts





References

More details for the EMOS results in our main reference:

Nousu, J.-P., Lafaysse, M., Vernay, M., Bellier, J., Evin, G., and Joly, B.: Statistical post-processing of ensemble forecasts of the height of new snow, Nonlin. Processes Geophys., 26, 339–357, https://doi.org/10.5194/npg-26-339-2019, 2019.

Other references

Champavier, R., Lafaysse, M., Vernay, M., and Coléou, C.: Comparison of various forecast products of height of new snow in 24 hours on French ski resorts at different lead times, in: Proceedings of the International Snow Science Workshop - Innsbruck, Austria, pp. 1150–1155, http://arc.lib.montana.edu/snow-science/objects/ISSW2018_O12.11.pdf, 2018.

Scheuerer, M. and Hamill, T. M.: Statistical Postprocessing of Ensemble Precipitation Forecasts by Fitting Censored, Shifted Gamma Distributions, Mon. Weather Rev., 143, 4578–4596, https://doi.org/10.1175/MWR-D-15-0061.1, 2015.

Scheuerer, M. and Hamill, T. M.: Generating Calibrated Ensembles of Physically Realistic, High-Resolution Precipitation Forecast Fields Based on GEFS Model Output, J. Hydrometeorol., 19, 1651–1670, https://doi.org/10.1175/JHM-D-18-0067.1, 2018.

Scheuerer, M. and Hamill, T. M.: Probabilistic Forecasting of Snowfall Amounts Using a Hybrid between a Parametric and an Analog Approach, Mon. Weather Rev., 147, 1047–1064, https://doi.org/10.1175/MWR-D-18-0273.1, 2019.

Stauffer, R., Mayr, G. J., Messner, J. W., and Zeileis, A.: Hourly probabilistic snow forecasts over complex terrain: a hybrid ensemble postprocessing approach, Adv. Stat. Climatol. Meteorol. Oceanogr., 4, 65–86, https://doi.org/10.5194/ascmo-4-65-2018, https://www.adv-stat-clim-meteorol-oceanogr.net/4/65/2018/, 2018.

FRANCE

Taillardat, M., Fougères, A., Naveau, P., and Mestre, O.: Forest-based and semi-parametric methods for the postprocessing of rainfall ensemble forecasting, Weather Forecast., in press, https://doi.org/10.1175/WAF-D-18-0149.1, 2019.

Vernay, M., Lafaysse, M., Merindol, L., Giraud, G., and Morin, S.: Ensemble Forecasting of snowpack conditions and avalanche hazard, Cold. Reg. Sci. Technol., 120, 251–262, https://doi.org/10.1016/j.coldregions.2015.04.010, 2015.