

Comparison of 3 ionisation methods - electron ionisation, chemical ionisation and atmospheric pressure photoionisation - for the characterisation of volatile organic compounds (VOCs)

Géraldine Lucchi, Jean-Luc Le Quéré, Karine Gourrat, Marine Crépin

▶ To cite this version:

Géraldine Lucchi, Jean-Luc Le Quéré, Karine Gourrat, Marine Crépin. Comparison of 3 ionisation methods - electron ionisation, chemical ionisation and atmospheric pressure photoionisation - for the characterisation of volatile organic compounds (VOCs). Journées françaises de Spectrométrie de Masse, Jun 2021, web conference, France. , 2021. hal-03264399

HAL Id: hal-03264399

https://hal.inrae.fr/hal-03264399

Submitted on 18 Jun 2021

HAL is a multi-disciplinary open access archive for the deposit and dissemination of scientific research documents, whether they are published or not. The documents may come from teaching and research institutions in France or abroad, or from public or private research centers.

L'archive ouverte pluridisciplinaire **HAL**, est destinée au dépôt et à la diffusion de documents scientifiques de niveau recherche, publiés ou non, émanant des établissements d'enseignement et de recherche français ou étrangers, des laboratoires publics ou privés.


Comparison of 3 ionisation methods - electron ionisation, chemical ionisation and atmospheric pressure photoionisation - for the characterisation of volatile organic compounds (VOCs)

Géraldine Lucchi¹, Jean-Luc Le Quéré², Karine Gourrat¹, Marine Crépin¹



¹ChemoSens Platform, UMR1324 CSGA, INRAE, Dijon, France ²FOP team, UMR1324 CSGA, INRAE, Dijon, France

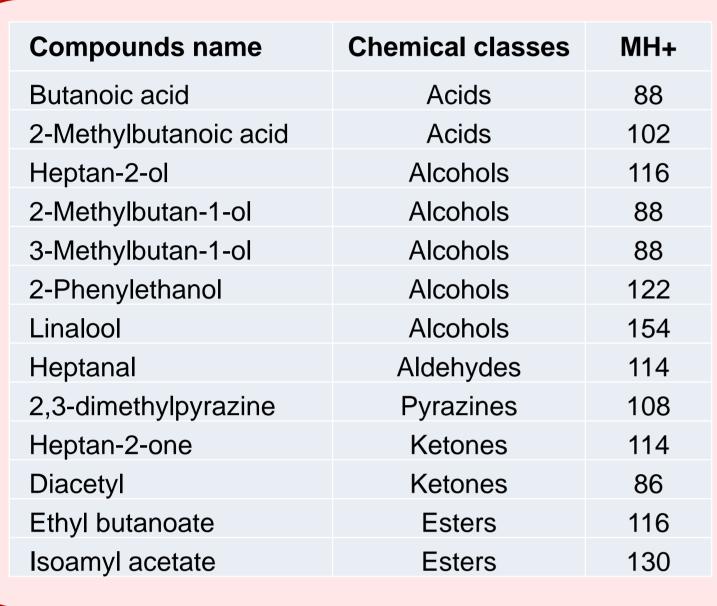
Introduction

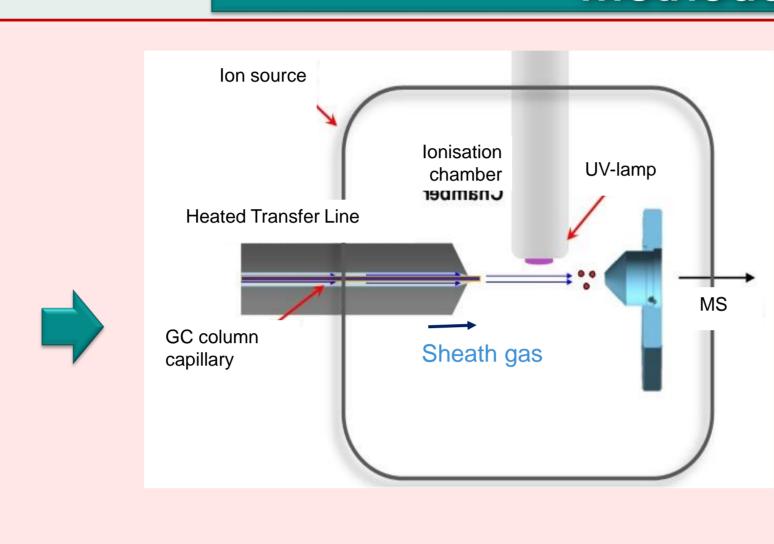


Gas chromatography - Mass Spectrometry (GC-MS) is the method of choice to identify and quantify VOCs in food. The main ionisation method is the Electron Ionisation (EI): high energy exchanges occur, causing reproducible molecular fragmentations. Chemical Ionisation (CI) is another ionisation method where a reactive gas (i.e. methane or ammonia) is ionised to form reactant ions. These ions react with the analytes by proton transfer or charge transfer to produce quasi-molecular ions, sometimes accompanied by characteristic adduct ions. Atmospheric Pressure Photolonisation (APPI) is the most recent source [1]. Emitted photons give rise to an odd-electron radical cation; hydrogen atom abstraction frequently occurs during in-source collisions, and produces a large quantity of protonated molecules, MH⁺.

In our research platform, we recently coupled a GC Trace 1310 to a High Resolution Mass Spectrometer (HRMS) Orbitrap Fusion (ThermoScientific) with the APPI source developed by Mascom (Bremen, Germany). In this work, first, we present a general overview of the technical developments carried out on 13 VOCs with the GC-APPI-HRMS hyphenated technique. Secondly, we compare the ionisation methods listed above. For this purpose, we used 6 VOCs of different chemical classes to determine the Limit Of Detection (LOD) for each source.

Methodology

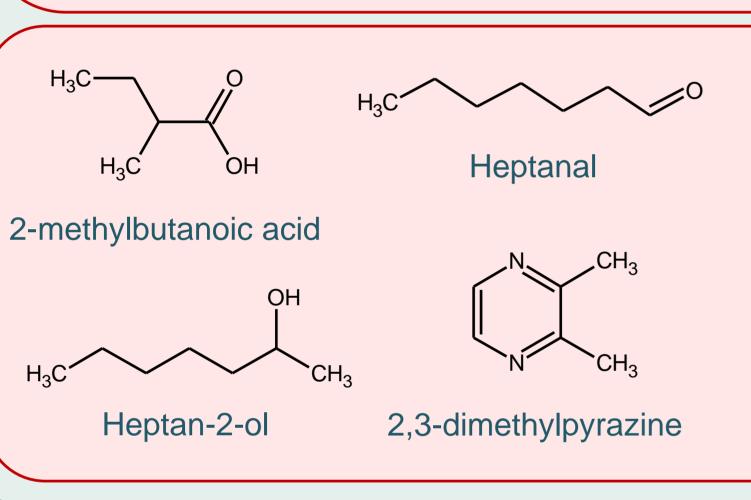


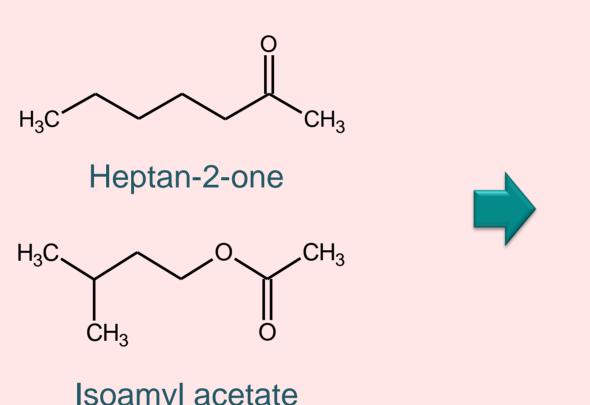


In blue, optimised parameters

Dual-Pressure Ultra-High Field Orbitrap Linear Ion Trap Pos/Neg) Low Pressure Advanced Quadrupole Advanced Technology High Pressure **Active Beam** (HCD/CID fragmentation) (% RF Lens) (AGC) Ion Source Electrodynamic ligh Capacity







- ✓ Standard solutions in triplicate (0.1 to 200 ng/µL)
- √ 4 to 7 points in the compound linearity domain
- ✓ Selection of 1 to 3 ions for each ionisation method
- $\checkmark \sum_{\text{abundances}}$ of these ions for each triplicate and each solution
- ✓ Average and standard deviation for each solution
- ✓ LOD calculation
- ✓ Calculation of minimal detectable concentration

LOD comparison according to the ionisation method

Results

Methodological development in GC-APPI-HRMS

M = M + M

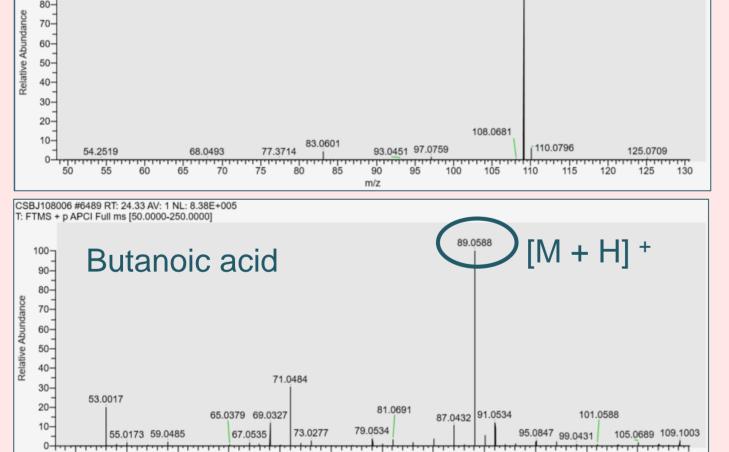


Figure 1 – MS profile in GC-APPI-HRMS for 3 VOCs.

Table I – Optimised parameters for VOCs analysis.

Optimum

Pos

15000 (0.006 Da à 89 m/z)

20 - 40

20 % (best fragmentation)

22 %

15000

150°C

MS

MS2

Detector

Resolution

% RF Lens

HCD

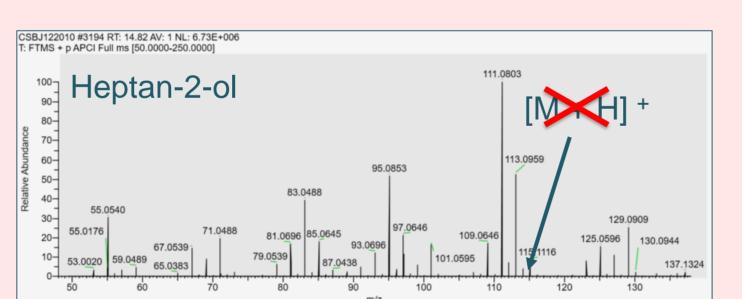
CID

Resolution

Sheath gas

Source T°C

2,3-dimethylpyrazine



✓ Fragmentation occurs in MS mode for several VOCs (Figure 1)

✓ MS parameters have been optimised (Table I) to limit these fragmentations and to enhance the sensitivity

✓ In-source fragmentation remains important for several chemical classes: in fact, the radical cation of the linear oxygenated aroma compounds is subject to rearrangements that require very little activation energy. Ionisation energy of oxygenated molecules is relatively low, then, fragmentations occur.

LOD comparison

Table II – LOD (ng/μL) of different VOCs according to the ionisation method.

		LOD (ng/μL)			
Compound names	Chemical classes	EI	CI (CH ₄)	CI (NH ₃)	APPI
2-Methylbutanoic acid	Acids	0.029	0.038	2.706	0.331
Heptan-2-ol	Alcohols	0.006	0.028	0.719	0.165
Heptanal	Aldehydes	0.023	0.008	6.872	0.052
2,3-dimethylpyrazine	Pyrazines	0.002	0.002	0.005	0.004
Heptan-2-one	Ketones	0.003	0.004	0.052	0.020
Isoamyl acetate	Esters	0.003	0.009	0.064	0.223

- ✓ EI and CI (CH₄) are the most sensitive ionisation methods for the studied acid, ketone and ester
- \checkmark For the alcohol, EI is the best one while CI (CH₄) is most appropriate for the aldehyde
- ✓ The bad sensitivity obtained in CI (NH₃) could be explained by a relatively high background noise in the spectra compared to CH₄, which makes data processing more complex. Moreover, ionisation of molecules occurs if their proton affinity is less than those of the reagent gas (204 Kcal/mol for NH₃ and 129 Kcal/mol for CH₄). Except 2,3-dimethylpyrazine, whose proton affinity is around 219 Kcal/mol, our other VOCs are not able to give rise to MH+ ions in CI NH₃.
- ✓ The studied pyrazine is the better-detected molecular species for the 4 considered methods, maybe because of the good stability of the nitrogen cycle and its proton affinity very favourable
- ✓ LODs in APPI are better than those described in the literature, where the limit of detection in GC-APPI-MS is between 1 and 100 ng/µL [2]

Conclusion & Perspectives

These preliminary results allowed to set up optimised parameters to better characterise VOCs by GC-APPI-HRMS.

LOD were calculated for different chemical classes and compared to other ionisation methods. El remains the most appropriate one to identify chemical compounds in databases, while Cl (CH₄) could provide supplementary information for molecular characterisation. APPI, a promising technique to resolve coelution problems, has to be improved, especially to reduce in-source fragmentation. The use of a dopant gas (acetone) should be tested in the near future.

Contact

Centre des Sciences du Goût et de l'Alimentation

UMR1324 INRAE – 6265 CNRS – Université de Bourgogne - Franche

Comté – AgroSupDijon, Dijon, France

https://www2.dijon.inrae.fr/csga/ contact: geraldine.lucchi@inrae.fr



