

Caught on camera: Field imagery reveals the unexpected importance of vertebrates for biological control of the banana weevil (Cosmopolites sordidus Col. Curculionidae)

Paul Tresson, Philippe Tixier, William Puech, Bernard Abufera, Antoine Wyvekens, Dominique Carval

▶ To cite this version:

Paul Tresson, Philippe Tixier, William Puech, Bernard Abufera, Antoine Wyvekens, et al.. Caught on camera: Field imagery reveals the unexpected importance of vertebrates for biological control of the banana weevil (Cosmopolites sordidus Col. Curculionidae). PLoS ONE, 2022, 17 (9), pp.1-17/e0274223. 10.1371/journal.pone.0274223. hal-03789580

HAL Id: hal-03789580 https://hal.inrae.fr/hal-03789580

Submitted on 27 Sep 2022

HAL is a multi-disciplinary open access archive for the deposit and dissemination of scientific research documents, whether they are published or not. The documents may come from teaching and research institutions in France or abroad, or from public or private research centers. L'archive ouverte pluridisciplinaire **HAL**, est destinée au dépôt et à la diffusion de documents scientifiques de niveau recherche, publiés ou non, émanant des établissements d'enseignement et de recherche français ou étrangers, des laboratoires publics ou privés.



Distributed under a Creative Commons Attribution 4.0 International License



Citation: Tresson P, Tixier P, Puech W, Abufera B, Wyvekens A, Carval D (2022) Caught on camera: Field imagery reveals the unexpected importance of vertebrates for biological control of the banana weevil (*Cosmopolites sordidus* Col. Curculionidae). PLoS ONE 17(9): e0274223. https://doi.org/ 10.1371/journal.pone.0274223

Editor: Bi-Song Yue, Sichuan University, CHINA

Received: May 10, 2022

Accepted: August 23, 2022

Published: September 20, 2022

Peer Review History: PLOS recognizes the benefits of transparency in the peer review process; therefore, we enable the publication of all of the content of peer review and author responses alongside final, published articles. The editorial history of this article is available here: https://doi.org/10.1371/journal.pone.0274223

Copyright: © 2022 Tresson et al. This is an open access article distributed under the terms of the Creative Commons Attribution License, which permits unrestricted use, distribution, and reproduction in any medium, provided the original author and source are credited.

Data Availability Statement: The image dataset is publicly available at dataverse.cirad.fr repository at the following DOI: <u>https://doi.org/10.18167/DVN1/</u>5F7FVI.

RESEARCH ARTICLE

Caught on camera: Field imagery reveals the unexpected importance of vertebrates for biological control of the banana weevil (*Cosmopolites sordidus* Col. Curculionidae)

Paul Tresson^{1,2,3,4¤a¤b}*, Philippe Tixier^{1,2}, William Puech⁴, Bernard Abufera^{2,3}, Antoine Wyvekens^{2,3}, Dominique Carval^{1,2,3}

1 CIRAD, UPR GECO, Montpellier, France, 2 GECO, Univ Montpellier, CIRAD, Montpellier, France, 3 CIRAD, UPR GECO, Saint-Pierre, France, 4 LIRMM, Université de Montpellier, CNRS, Montpellier, France

¤a Current address: CIRAD, UMR AMAP Montpellier, France ¤b Current address: Valorhiz, Montpellier, France

* paul.tresson@cirad.fr

Abstract

Understanding of ecological interactions is necessary for the application of biological control. Banana is the second most produced fruit worldwide and the banana weevil (Cosmopolites sordidus) is the most important pest of banana and plantain. Its biological control remains challenging because of the robustness and cryptic behaviour of the adult and the hidden development of larval stages. Researchers therefore tend to favour conservation biological control of this pest. The commonly used methods for measuring the effects of natural enemies on the regulation of this pest focus on invertebrates and may underestimate the role of vertebrates on biological control. Using cameras, we recorded the predation of sentinel adult weevils in banana plots in La Réunion island that differed in weevil infestation levels and in animal biodiversity. To facilitate image analysis, we used background subtraction to isolate moving parts of image sequences and thus detect predators and predation events. Our cameras recorded only vertebrates as predators of adult banana weevils. The most important predator appeared to be the Asian shrew (Suncus murinus), which was responsible for 67% of the predation events. Other predators included the house mouse (Mus musculus), the oriental garden lizard (Calotes versicolor), and the guttural toad (Sclerophrys gutturalis). The exact time of predation events were determined from the images metadata. It was thus possible to identify predator foraging periods that coincided with activity of adult weevils. Our results confirm that images provide useful information for biological and ecological studies. Along with other recent studies, our results suggest that the role of vertebrates in biological control may be underestimated. Based on these results, we advocate for several management implications such as the installation of hedges, grasslands, and ponds to favour these vertebrate predators of the banana weevil, possibly also favouring other vertebrate and invertebrate natural enemies.

Funding: This work was carried out as part of the CIRAD DPP COSAQ agronomical research programme (activities 2015–2021) funded by a grant from the European Community (ERDF) and the Conseil Régional de La Réunion. This work was also supported by the French National Research Agency under the Investments for the Future Program, referred to as ANR-16-CONV-0004. The Ph.D. thesis of P. Tresson was funded by CIRAD and #DigitAg grants The funders had no role in study design, data collection and analysis, decision to publish, or preparation of the manuscript.

Competing interests: The authors have declared that no competing interests exist.

1. Introduction

Sustainable agriculture relies on ecosystem functions [1], including the control of pests and diseases. A necessary step for the successful control of pests is the accurate assessment of pest regulation and the identification of species responsible for such regulation. This is especially true for conservation biological control as it relies on habitat management to favor occurrence and functionality of natural enemies present on site. Then, key species or assemblage of natural enemies and interactions between them and the pest may not be known [2-4]. to better understand the biological control service it is needed to identify the species at play and their interactions. Data on pest regulation by natural enemies may be obtained by several existing methods such as correlative studies on pest-predator abundances (*e.g.*, [5]), molecular and immunological gut content analysis (*e.g.*, [6, 7]), predator exclusion experiments (*e.g.*, [8]), or sentinel-prev experiments (*e.g.*, [9, 10]). However, as informative as they are, these existing methods to sample biodiversity and study interactions between species may have biases or limitations.

Stable isotopes, for example, have widely been used to analyse the position of species in trophic networks. This method provides information on the structure and modifications of the trophic network but is not sufficiently precise to prove the trophic relationship between two species [11, 12]. Another possibility is the use of metabarcoding or analysis of gut contents [13, 14], but these methods may fail to provide important information on prey such as the prey development stage, hyper-predation, failed predation, or scavenging [7, 15].

Although sentinel prey experiments are informative in estimating pest regulation, long exposure times may lead to biases such as the attraction of opportunist predators and the alteration of foraging behaviour [9]. Without monitoring or use of immunomarking techniques [7] it may be difficult to identify the predator responsible for the disappearance of the prey at the end of the experiment. Indeed, in 40 of the 57 studies reviewed by Lövei and Ferrante [9], the predator responsible for the consumption of the sentinel prey remained unidentified. There is thus a great potential in coupling sentinel prey approaches with monitoring methods in order to identify predators.

All these methods may also involve sampling biases. For instance, pitfall trapping, which is commonly used to sample litter arthropods, has been shown to bebiased [16–18]. One recent study using time-lapse cameras revealed that cockroaches and ants were able to escape pitfall traps [19]. These species would therefore be underestimated in biodiversity samplings.

To counter these limitations and biases, researchers are increasingly relying on images as sources of information [20]. Manual image analysis, however, remains time consuming (*e.g.*, [21]). One solution to this problem is to rely on automated image analysis with, for instance, machine-learning techniques. To date, machine learning in ecology has mostly been used for automatic identification and classification of species [22–24]. More recent uses include for example species detection and tracking [25] or interaction analysis [26]. The use of automated image analysis can allow a detailed study of the recruiting dynamics of ants or of the number of individuals needed to seize a prey animal, enabling the reconstruction of the observed interaction network [26]. In some cases, however, image analysis can be performed with less demanding methods, such as background subtraction or color thresholding, and yield sufficient results without the need of a specific labelled dataset.

Recent experiments with camera-monitored sentinel prey have revealed unexpected importance of vertebrates for biological control of pests (brown planthoppers, [27, 28]; mealworms, [29]). As standard methods used to sample natural enemies are often designed to sample arthropods, the role of vertebrates could easily be underestimated. Vertebrate insectivores, however, may have a large impact on ecosystems as predators of pests [30, 31] or possibly as intra-guild predators [8, 31]. To date, birds (*e.g.*, [32–34]) and bats (*e.g.*, [35, 36]) are the most studied vertebrates for biological control of insect pests. However, amphibians (*e.g.*, [27, 37]), lizards (*e.g.*, [38]), and rodents (*e.g.*, [29]) may also contribute to pest regulation.

In this study, we focused on the banana weevil *Cosmopolites sordidus* (Col. Curculionidae), which is the major pest of banana and plantain around the world [39]. Females lay eggs at the bottom of the banana's pseudo-stem or in the corm, and larvae later develop in the corm (the bulb of the banana plant). The resulting internal damage weakens the plant and can lead to yield losses and crop failure in newly planted stands [39]. The banana weevil has a nocturnal and cryptic behaviour, moving at night and on the ground [40]. The hidden larval development of *C. sordidus* hinders the predation of these stages. Furthermore, the thick cuticle and physical robustness of the adult of *C. sordidus* leave biological control methods based on invertebrate predators difficult for this stage. [41]. To date, the most investigated predators of the banana weevil are arthropods, especially ants [42], beetles [43, 44], and earwigs [6]. All these studies focused on the regulation of *C. sordidus* is considered anecdotal [41].

In this paper, we used cameras to monitor sentinel prey (alive *C. sordidus* adults) to identify possible predators, allowing a more in-depth assessment and understanding of the regulation of the banana weevil. We conducted these observations in five banana plots in La Réunion island, where banana cultivation involves diverse cultural practices and weevil infestation levels. We attempted to answer the following questions: (1) Which predators attack *C. sordidus*? (2) When during the 24-hour period does predation occur? (3) Which predators are most likely to regulate *C. sordidus*?

2. Materials and methods

2.1. Location and studied plots

The experiment was conducted in dessert banana (*Musa, spp.* AAA Cavendish group) plantations on La Réunion Island (French overseas territory). Although five plots were designated in a small area to minimize differences in soil and climate, the plots were selected to include diverse cultural practices and *C. sordidus* levels (Table 1). The plots ranged in size from 0.38 to 2.7 ha and the farmers did not change their cultural practices before or during the experiment. All plots, labelled hereafter BM, LP, PC, PE, and SL, were located between 21°15'35"S and 21° 18'36"S, and 55°24'52"E and 55°30'05"E. Altitudes ranged from 9 to 223 m above sea level. Distances between the plots ranged from 0.5 km to 11.4 km. As weevils disperse slowly and are usually aggregated in the field [40], all the plots were considered as statistically independent. During the experiment, temperatures ranged between 18°C and 31°C, and precipitation was relatively low (< 150 mm of rain over 3 months).

To assess the *C. sordidus* infestation levels at the beginning of the experiment, we deployed weevil traps with pheromones (Cosmolure[®], Chemtica, Costa Rica) two months before the experiment began. For each plot, the trapping was carried out with two traps during four

Table 1. Background information for the five plots. Age indicates the number of years that bananas were continuously grown in the plot. Captures indicates the number of weevils captured in the plot in the 2-month period before the study began. Under Cultural practices, hedges are mostly represented by sugarcane.

Code	Location	Age (years)	Area (ha)	Captures	Cultural practices
BM	Bassin-Martin	1	0.38	14	Grass cover, associated culture (papaya)
LP	Ligne-Paradis	6	1.62	2	Grass cover
РС	Pierrefonds	1	2.7	0	Grass cover, hedges, ponds
PE	Pierrefonds	9	0.86	0	Bare soil, hedges, ponds
SL	Saint-Louis	7	2.4	5	Bare soil, hedges

https://doi.org/10.1371/journal.pone.0274223.t001

weeks (two weeks in August and two weeks in September). As shown on <u>Table 1</u>, the infestation level was highest in the BM plot, was intermediate in LP and SL plots, and was lowest in PE and PC plots.

2.2. Sentinel prey tiles

At the start of the experiment, five sentinel prey tiles were randomly deployed in each of the five plots, leading to 25 different tiles. Between the start of the experiment on September 15th 2020 and its end on December 1st 2020, five recording sessions were conducted for each sentinel tile, resulting in a total of 125 recordings. Although all tiles within a plot were recorded within 24 hours, records were taken on different days for the five plots with at least 5 days between sequential sessions in a plot.

Sentinel *C. sordidus* were collected in plots located in the same region as our studied plots. Then they were reared in controlled conditions during four to eight weeks before the experiment. Each sentinel 30×30 cm prey tile was placed on the soil surface, and included two healthy *C. sordidus* adults. Tiles were made of ceramic, with a light grey and rough surface. The adults were attached to the tile with a 10-cm-long piece of nylon fishing line, which was attached to the top of the cephalothorax of each adult with a drop of cyanoacrylate glue. The other end of the fishing line was tied to a second piece of fishing line that was tightened across the tile (Fig 1a). Sections of banana pseudostems were placed on the tile to provide potential cover for the weevils. Our preliminary observations indicated that, unless attacked by a predator, the sentinel weevils remained alive and mobile for at least 24 h. Each pair of sentinel weevils was subjected to one recording session (described in section 2.3), which began at 16:00, when the sentinel preys were installed, and ended after 24 h, at which time the remaining weevils were vils were counted and recovered.



(a)

(b)

Fig 1. Sentinel tile with a) an attached *Cosmopolites sordidus* weevil and b) a camera on a tripod. Because weevils were about 1 cm long, the cropped detail in a) demonstrates the resolution of our images.

https://doi.org/10.1371/journal.pone.0274223.g001

2.3. Camera setup

We used five Panasonic Lumix DMC-FZ 3000 cameras; each camera was set on a tripod, located above a tile, and facing the tile (see Fig 1b). The tiles on which the weevils were attached provided a homogeneous background. Cameras were powered with external batteries (DLH DY-BE2063, 24 000 mAh), and cameras and batteries were protected from rain by plastic bags. The height of the camera was adjusted such that the width of the image matched the width of the tile. Produced images had a resolution of 3000×4000 pixels, displaying a surface of 22.5×30.0 cm with a resolution of 133 px/cm. This high resolution enabled the visual identification of insects and other small animals (see Fig 1b for an example). Focus, aperture, ISO, and flash were automatic. Images were captured every 30 s during the 24-h recording period, which generated about 3000 images per tile per recording period. Given that we had five tiles on each of five plots and five recording sessions per tile, we generated 125 24-hour recordings, which included a total of 312,024 images and representing 3,000 h of observation (600 h per plot).

2.4. Image and data analysis

2.4.1. Predator detection. The detection of animals passing before a camera may be achieved using sensors (like Passive Infrared sensors, PIR) for the study of medium to large species [45]. However, the use of such technologies for the detection of very small animals presenting no heat differences with the background such as insects is still in development and only possible in controlled conditions (e.g. [46, 47]). Detection of passing insects is to our knowledge only achieved via image analysis on image sequences (e.g., [48-50]). As previously suspected predators of C. sordidus were mostly insects, we relied on background subtraction to be able to detect both small and larger species. Images were first resized to 300×400 pixels to ease computations and to discard background noise. In predation events, the predator appears only during a limited number of images, allowing its detection with background subtraction. During a recording session, a rolling average image is computed for every 50 images to provide a background model. All I_i images are then compared to the rolling average image \hat{I} centred on I_i (see Fig 2). The comparison of I_i and \hat{I} is done pixel by pixel. For each pixel \hat{p} and p_i (belonging to \hat{l} and I_i respectively), if $|\hat{p} - p_i| > 70$ on a grey scale (i.e., 256 bits), they are considered different. The source code for image analysis can be found in the following repository: https:// gitlab.com/ptresson/rolling_average_background_detection.

To select images presenting sudden variations of content, we calculated the rolling average μ and the standard deviation σ of the proportion of different pixels in 50 images. We then selected images presenting more than $\mu + 2\sigma$ different pixels. These images were then manually reviewed. The selected threshold was chosen using five sessions where predation had occurred for calibration.

2.4.2. Predation analysis. After the selection of images displaying animal crossings, the images were reviewed to identify those where predation occurred. Predators were identified in original high-definition images and with a guide of local fauna [51]. An individual observed feeding directly on a weevil or within four frames (2 min) of the disappearance of a weevil was considered a predator. If the predation event was not detected, the session was manually reviewed to identify the frame in which the weevil disappeared.

Every weevil predation was counted as a single predation event, even when both weevils disappeared within the same frame (indicating that both predation events occurred in < 30 s). If a predator did not appear on the images but the weevils disappeared, the predator was labelled "unseen". We also estimated predation frequency as the ratio between the appearances of a predator species during a predation event and their total appearances. All consecutive frames of appearance of an individual predator were counted as a single appearance.

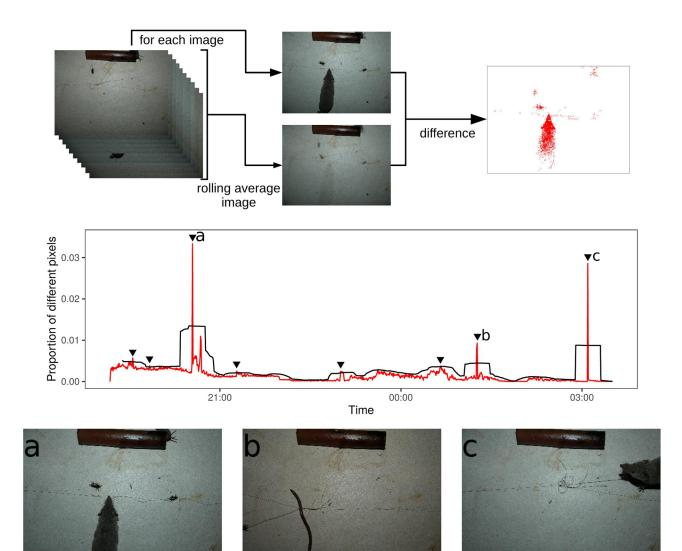


Fig 2. Example of predator detection with a 1000-image sequence in our dataset. The black line represents the μ + 2 σ threshold for the selection of images. When the proportion of different pixels (red line) exceeds this threshold, images are selected for review (pointers on the graph). Here, 8 of 1000 images are selected, including two that showed predation of *C. sordidus* (*a* and *c*). Other large changes in the image content correspond to detection of other animals, such as an earthworm (*b*).

https://doi.org/10.1371/journal.pone.0274223.g002

For each determined predator species, we used a GLM with poisson distribution to test the effect of the hour of the day on the predation events.

3. Results

3.1. Predator detection

The use of background subtraction enabled us to detect tile crossings by multiple animals. Crossing invertebrates were detected in every session. More than 1800 individuals belonging to 60 species, including ants, spiders, slugs, cockroaches, beetles and earwigs have been detected. In addition, 150 vertebrate individuals have been detected crossing the tiles. The predator was detected and identified in 64 (78.0%) of the 82 total predation events. In the 18







Fig 3. Images featuring the following predators of C. sordidus: a) Mus musculus; b) Calotes versicolor; c) Suncus murinus; and d) Sclerophrys gutturalis.

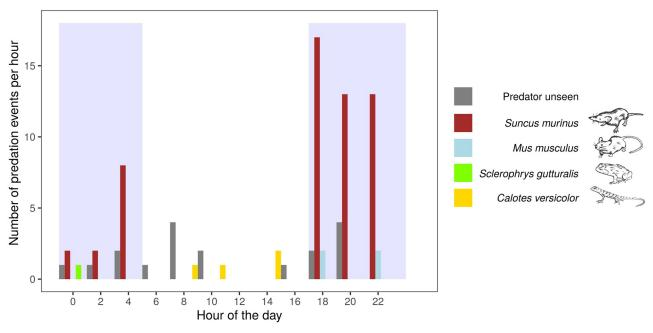
https://doi.org/10.1371/journal.pone.0274223.g003

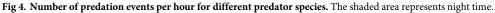
cases where predators were unseen; 6 predations happened between two frames; 9 happened outside the tile; 1 was obscured by a banana leaf displaced by the wind and 2 because of poor image quality (flash failure). In all cases, clues strongly suggested that the disappearance of the weevils was due to predation such as a strong string tension visible on the frame of disappearance or the appearance of weevil remains on the next frame.

In total, 40 individuals performing predation were observed, with 23 being responsible for the nearly simultaneous predation of the two attached weevils. All recorded predation events involved vertebrates. The identified predators included 34 Asian house shrews (Suncus murinus), 3 house mice (Mus musculus), 2 oriental garden lizards (Calotes versicolor), and one guttural toad (Sclerophrys gutturalis) (Fig 3). Although they were detected on the tiles, arthropods were not detected in any predation event. Because of this, we chose to focus only on observed predator species, and data concerning arthropods is therefore not further developed.

3.2. Time of predation

The use of images enabled us to determine the exact time of predation during the 24-hour period (Fig 2). All predators except C. versicolor were most active at night (Fig 4). All predations by S. murinus, M. musculus, and S. gutturalis occurred between 18:00 and 5:00, which corresponded to night on La Réunion Island. Suncus murinus appeared to be mostly active at the beginning of the night. The unseen predation events occurred during day and night (10 events at night and 8 during the day). Of the 82 predated weevils, 43.9, 62.1, and 85.4% have





https://doi.org/10.1371/journal.pone.0274223.g004

been consumed within the first 6, 8, and 12 h of prey deployment, respectively. Predation events were significantly affected by the hour of the day for *S. murinus* and *M. musculus* (p-value < 0,001 and 0,004, respectively). For other species the relation was not significant.

3.3. Proportion of predation events per identified predator

Among the 82 predation events (which involved 32.8% of the deployed weevils), 55 (67.0%) were done by *S. murinus*, 4 (4.9%) by *M. musculus*, 4 (4.9%) by *C. versicolor*, 1 (1.2%) by *S. gut-turalis*, and 18 (21.9%) by unseen predators. *Suncus murinus* achieved predation in all plots (Fig 5). For PE, PC, and LP plots, the predation was achieved by three predator species; in BM and SL plots, the predation was achieved by one or two species, respectively. The predation rate was highest in the PE and LP plots and was lowest in the PC and BM plots (Fig 5). Among the 125 recording sessions, no weevil was predated in 74 and both weevils were predated in 31.

3.4. Percentage of predator appearances resulting in predation (predation frequency)

Predation frequency was highest for *C. versicolor*, lowest for *S. gutturalis*, and intermediate for *S. murinus* and *M. musculus* (Fig 6). The most frequently observed predator, *S. murinus*, was associated with predation events about half the time (Fig 6).

4. Discussion

4.1. Ecological contribution

We found that all the predated weevils were consumed by vertebrates, although reports of predation of *C. sordidus* by vertebrates had previously been considered anecdotal [39, 41]. For the first time, we provide the evidence that rodents (*S. murinus* and *M. musculus*) may be key actors in the regulation of *C. sordidus* given that they were responsible for 71.9% of the recorded predation events. Although lizards and amphibians seemed to be responsible for less

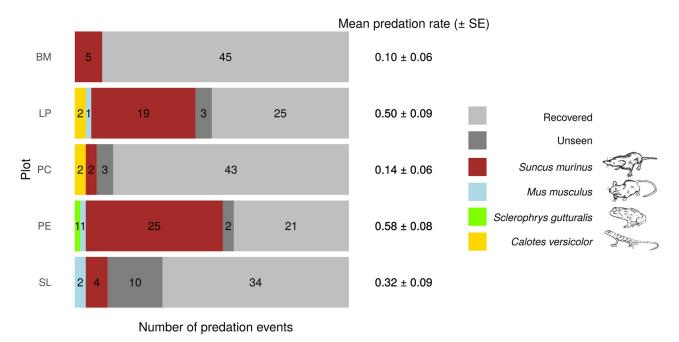


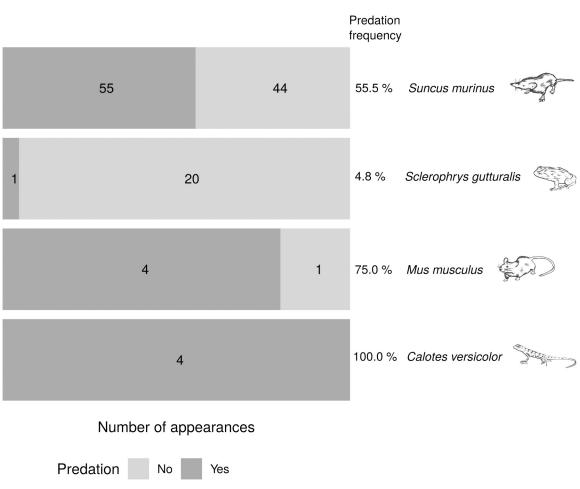
Fig 5. Total number of predation events per plot and per predator specie and the associated mean predation rate (number of predation events/ number of prey deployed). SE is calculated considering each sentinel prey replicate on one plot (*i.e. 25 replicates*).

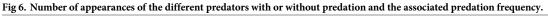
https://doi.org/10.1371/journal.pone.0274223.g005

regulation than rodents, their identification as predators of *C. sordidus* extends the range of possible management solutions for controlling this pest in a sustainable manner. Because the observed species of vertebrate predators are widespread in tropical areas, our results may be relevant to other banana-producing regions.

Data on the time of predation during the 24-hour period is useful because it helps us understand the potential effects of the predator on its prey. For instance, the nocturnal activity and foraging habits of *S. murinus* [52] fit the nocturnal activity of the weevil [40] and are therefore well suited for predation of weevils under natural conditions. On the other hand, our assessment of the role of *C. versicolor* in the regulation of *C. sordidus* is likely overestimated, because *C. versicolor* is most active during the day and may not actively forage in search of prey [53]. In other words, the lizard's activity period and behaviour do not match with the nocturnal and hidden behaviour of *C. sordidus*. Information on the time of predation may also allow researchers to hypothesize about the identities of unseen predators.

In the studies reviewed by Lovei and Ferrante [9], the median predation rate on live prey in sentinel prey experiments was 26%, which is consistent with our results. Working in cereal fields in Sweden, Tschumi et al. [29] found that 38.0% of sentinel preys were consumed by predators, 84.5% of which were rodents. Despite the differences in the studied ecosystems (cereal fields vs. banana fields), our results were very similar to those of Tschumi et al. [29]. Indeed, we found that 32.8% of the sentinel weevils were consumed by predators, 71.9% of which were rodents. In the current study in banana fields, *S. murinus* appeared to be the most important predator of *C. sordidus*. We expect the measured contribution of *S. gutturalis* in the regulation of *C. sordidus* to be substantially underestimated because the weather during the study was exceptionally dry. It was the eighth driest November recorded on La Réunion since 1980, with 50% less precipitation compared to the 1981–2010 average. The location of the PC and PE plots (Pierrefonds) received only 2.0 mm of rain during this month [54]. Consequently, ponds in PC and PE were low, leading to reduced activity of frogs and toads.





https://doi.org/10.1371/journal.pone.0274223.g006

We found vertebrates rather than invertebrates to be predators of adult weevils, and previous research indicated that invertebrates (such as ants or earwigs) are likely to be predators of the egg and larval stages of the weevil [41]. However, it has been hypothesized that eggs only remain accessible for predation during a relatively short time because they are rapidly covered with leaking latex after oviposition [39]. Immature stages of *C. sordidus* are hidden in the corm and are thus of difficult access for predators. Furthermore, given longevity and fecundity of *C. sordidus*, modelling studies focused on this pest have suggested that predation of adults rather than immature stages is more likely to affect weevil population dynamics [55, 56]. The ability to distinguish adult, egg, and larval predation could be useful for understanding the regulation of pests. Indeed, predators targeting different life stages may have complementary roles and lead to a better regulation overall [30, 57].

4.2. Methodological contribution


The use of images as a source of information made it possible to detect the previously unconfirmed role of vertebrates in the regulation of *C. sordidus*. This confirms the potential utility of images in the study of biodiversity and interactions. By using images, valuable information such as the identification of the predators and the time of predation is easily accessed. In our case, the analysis of 312,024 images required one- half of a workday for one person. The use of background subtraction rather than deep learning enabled us to obtain useful results without an extensive training dataset, labelling, or powerful computing resources. In addition to easing data analysis, our method was easy to implement and could be applied to any research question in ecology that could benefit from visual information.

Some image sequences in our dataset suggested situations in which DNA metabarcoding could provide biased information concerning trophic interactions. Some sequences, for example, showed the remains of a previously predated weevil that attracted ants that then fed on the remains without being the primary predators. Similarly, another sequence of images (see Fig 7) showed a cockroach scavenging on the remains of a weevil that had been killed and partly consumed by a shrew. In these cases, DNA metabarcoding would have identified the ants and cockroach as predators even though they were only scavengers.

A common limitation of sentinel prey experiments is the inability to identify the predator. As mentioned earlier, in 70% of the studies reviewed by Lovei and Ferrante [9], the identity of



(a)



(b)



(c)

Fig 7. Example of hyper-predation. a) A shrew (*Suncus murinus*) captures a weevil at 19:27. b) A cockroach then feeds on the weevil remains for almost 1 h before c) it is captured by *S. murinus* at 20:24.

https://doi.org/10.1371/journal.pone.0274223.g007

predators involved in sentinel prey consumption remained unknown. When the experiment is not monitored (by image capture, for example), vertebrate predators are generally identified via exclusion (*e.g.*, [34, 58–60]), sentinel models (*e.g.*, [61]), or correlation. Potential predators are thus targeted in the experimental design based on size, ability to fly, habitat, or other characteristics. Visual monitoring of sentinel prey experiments reduces these possible biases and allows the detection of predator species that were previously unknown. Only recently have rodents (mice and rats) been identified as major actors in mealworm regulation in Sweden, and this resulted from the monitoring of sentinel prey experiments [29]. Similarly, experiments in China have only recently identified toads as biological control agents of the brown planthopper via monitored sentinel prey experiments [27, 28].

4.3. Limitations

No method alone can provide a complete understanding of the functioning of an ecosystem. Although the proposed method opens new perspectives on the predation of this pest, it only captures physical interactions on the ground. Our method would be unfit to the study of flying species (such as bats, see [59]) or predation happening below ground (or in the case of *C. sordidus*, predation of larva inside the corm for instance). Conversely, numerous ecological interactions happen without visual clues or physical interaction, particularly for arthropods that may experience the world more through chemical clues. Behaviours without a physical interaction, such as avoidance of a predator based on environmental cues for instance, can not be recorded using our method.

Our study setup (tiles, cameras with flash) may also have perturbated the behaviour of some species. The weevils remained exposed for long periods of time whereas its natural behaviour would have been to hide during the day. For this reason we consider the observed predation by *C. versicolor* to likely be an experimental artefact. The presence of tiles and camera flashes may also have disturbed the behaviour of some species.

We therefore advocate for the complementarity of methods to get the best understanding possible of ecological interaction. In our case, the potential predation of *C. sordidus* by arthropods had already been studied with other methods [39] and our study brings a new understanding of previous knowledge but would not be sufficient as a first step to study a novel pest in an ecosystem.

4.4. Implications for management

Research has indicated that conservation biological control is enhanced by the preservation of natural habitat [62, 63], the diversification of plant species [64], and the maintenance of complex landscapes [62, 65]. Several studies have suggested that the diversification of plant species in banana plots favours the regulation of C. sordidus; such diversification has involved grass cover [12, 66] or an associated crop [67]. The identification of new predators for C. sordidus extends the range of possible management strategies for the control of this pest. In light of our results, we would also recommend that the banana producers provide habitats, such as hedges or grasslands [52], for S. murinus in their plots. On the other hand, S. murinus and M. musculus are considered invasive species in several tropical ecosystems [68]. Moreover, these species may as well be considered as harmful in banana fields as potential hosts to Leptospira [69]. Actions that favour these species must therefore be carefully considered. Because we suspect that the contribution of S. gutturalis to pest regulation was higher than measured in our study, we also recommend management policies to favour the activity of toads and frogs, such as the installation of ponds near or within banana growing plots.

The spatial organisation of plots designed to favour predation (e.g., patches of bare soil and grass cover) warrants additional research. Indeed, some studies suggest that pest control may be influenced at a local scale. For instance, sward heterogeneity in vineyards may affect preypredator interactions and bird foraging behaviour [32].

Our study in itself does not confirm the relationship between habitat composition and weevil regulation, and further research is needed to evaluate the effects of possible changes in habitat elements on predator abundance and predation rate. Our study also suggests a possible relationship between weevil infestation level and cultural practices on predation of weevils by vertebrates (S1 Fig, Table 1). Before generalizing our results to other regions of the world, il would be needed to carry out other similar experiments in other banana producing regions, including some treatments with additional ponds to favour amphibian species. The methods described in the current report can be used to easily investigate potential predators in other banana growing regions and to clarify the relationships between landscape, habitats, biodiversity, and pest regulation. Knowledge of the key predator species and how to favour them will facilitate the application of conservation biological control.

5. Conclusion

The monitoring of sentinel prey experiments allowed us to identify predators of the adult of banana weevil in La Réunion island. The identified predators were all vertebrates, such as the Asian shrew (*Suncus murinus*), the house mouse (*Mus musculus*), the oriental garden lizard (*Calotes versicolor*), and the guttural toad (*Sclerophrys gutturalis*). This is the first time that vertebrates are proven to be predators of *C. sordidus*. The exact time of predation events were determined from the images metadata. It was thus possible to identify predator foraging periods that coincided with activity of adult weevils. The identification of these predators opens new perspectives for the control of the banana weevil, such as the preservation of habitat or the installation of ponds. Our study also confirms the usefulness of image analysis to study ecological interactions. More broadly, it questions our understanding of the role of vertebrate in the biological control of pests and the complementarity of biodiversity sampling methods.

Supporting information

S1 Fig. Observed predation rate (mean ± SE) compared to the weevil infestation level in the five plots. The sanitary ranking of plots was based on assessment of weevil infestation level before the experiment, damage reported by the farmer, and age of the plot; the ranking increased as the values of these variables increased. The PC plot was newly planted with invitro propagated banana plants and lacked any history of weevil infestation because the plot was not cultivated before, i.e., the absence of weevil damage in the PC plot was probably not caused by regulation by natural enemies. On the contrary, BM plot is planted with in-vitro propagated plants but banana was already cultivated before and the plot had an already installed weevil population.

(TIF)

Acknowledgments

The authors would like to thank the reviewers for their insightful comments.

Author Contributions

Conceptualization: Paul Tresson, Philippe Tixier, William Puech, Dominique Carval.

Data curation: Paul Tresson.

Investigation: Paul Tresson, Bernard Abufera, Antoine Wyvekens, Dominique Carval.

Methodology: Paul Tresson, Philippe Tixier, William Puech, Dominique Carval.

Project administration: Philippe Tixier, William Puech, Dominique Carval.

Software: Paul Tresson.

Supervision: Philippe Tixier, William Puech, Dominique Carval.

Visualization: Paul Tresson.

Writing - original draft: Paul Tresson, Philippe Tixier, Dominique Carval.

Writing – review & editing: Paul Tresson, Philippe Tixier, William Puech, Dominique Carval.

References

- Perović DJ, Gámez-Virués S, Landis DA, Wäckers F, Gurr GM, Wratten SD, et al. Managing biological control services through multi-trophic trait interactions: review and guidelines for implementation at local and landscape scales: Multi-trophic traits & multi-scale filters. Biol Rev. 2018 Feb; 93(1):306–21.
- Shields MW, Johnson AC, Pandey S, Cullen R, Chang MG, Wratten SD, et al. History, current situation and challenges for conservation biological control. Biol Control. 2019 Apr; 131:25–35.
- 3. DeBach P, Rosen D. Biological control by natural enemies. CUP Archive; 1991.
- Rusch A, Bommarco R, Ekbom B. Conservation Biological Control in Agricultural Landscapes. In: Advances in Botanical Research. Elsevier; 2017. p. 333–60.
- 5. Romeu-Dalmau C, Espadaler X, Piñol J. Abundance, interannual variation and potential pest predator role of two co-occurring earwig species in citrus canopies. J Appl Entomol. 2012; 136(7):501–9.
- 6. Mollot G. Biological regulations of *Cosmopolites sordidus* in the food web of banana agroecosystems [Internet] [Theses]. Université d'Avignon; 2014. https://tel.archives-ouvertes.fr/tel-0093246
- 7. Hagler JR. It's Gut Check Time! A Universal Food Immunomarking Technique for Studying Arthropod Feeding Activities. Ann Entomol Soc Am. 2019 Jan; 112(3):211–9.
- 8. Karp DS, Daily GC. Cascading effects of insectivorous birds and bats in tropical coffee plantations. Ecology. 2014; 95(4):1065–74. https://doi.org/10.1890/13-1012.1 PMID: 24933824
- Lövei GL, Ferrante M. A review of the sentinel prey method as a way of quantifying invertebrate predation under field conditions. Insect Sci. 2017 Jan; 24(4):528–42. https://doi.org/10.1111/1744-7917. 12405 PMID: 27686246
- Macfadyen S, Davies AP, Zalucki MP. Assessing the impact of arthropod natural enemies on crop pests at the field scale. Insect Sci. 2015; 22(1):20–34. https://doi.org/10.1111/1744-7917.12174 PMID: 25219624
- Ponsard S, Arditi R. What can stable isotopes (15N AND 13C) tell about the food web of soil macroinvertebrates? Ecology. 2000; 81(3):852–64.
- Tixier P, Dagneaux D, Mollot G, Vinatier F, Duyck PF. Weeds mediate the level of intraguild predation in arthropod food webs. Vol. 137, Journal of Applied Entomology. 111 RIVER ST, HOBOKEN 07030– 5774, NJ USA: WILEY; 2013. p. 702–10.
- Symondson W, Sunderland K, Greenstone M. Can generalist predators be effective biocontrol agents? Annu Rev Entomol. 2002; 47(1):561–94. https://doi.org/10.1146/annurev.ento.47.091201.145240 PMID: 11729085
- King RA, Read DS, Traugott M, Symondson WOC. Molecular analysis of predation: A review of best practice for DNA-based approaches. Mol Ecol. 2008; 17(4):947–63. https://doi.org/10.1111/j.1365-294X.2007.03613.x PMID: 18208490
- Hagler JR. A false-positive food chain error associated with a generic predator gut content ELISA. Entomol Exp Appl. 2016; 161(3):187–92.
- Topping CJ, Sunderland KD. Limitations to the use of pitfall traps in ecological studies exemplified by a study of spiders in a field of winter wheat. J Appl Ecol. 1992; 29(2):485–91.
- Luff ML. Some features influencing the efficiency of pitfall traps. Oecologia. 1975; 19(4):345–57. https://doi.org/10.1007/BF00348110 PMID: 28309246

- Lang A. The pitfalls of pitfalls: A comparison of pitfall trap catches and absolute density estimates of epigeal invertebrate predators in arable land. Anz Schadlingskunde. 2000; 73(4):99–106.
- Collett RA, Fisher DO. Time-lapse camera trapping as an alternative to pitfall trapping for estimating activity of leaf litter arthropods. Ecol Evol. 2017 Aug; 7(18):7527–33. <u>https://doi.org/10.1002/ece3.3275</u> PMID: 28944036
- Pimm SL, Alibhai S, Bergl R, Dehgan A, Giri C, Jewell Z, et al. Emerging Technologies to Conserve Biodiversity. Trends Ecol Evol. 2015 Nov; 30(11):685–96. https://doi.org/10.1016/j.tree.2015.08.008
 PMID: 26437636
- 21. Grieshop MJ, Werling B, Buehrer K, Perrone J, Isaacs R, Doug L. Big Brother is Watching: Studying Insect Predation in the Age of Digital Surveillance. Vol. 58, American Entomologist. 2012. p. 11.
- Weinstein BG. A computer vision for animal ecology. Prugh L, editor. J Anim Ecol. 2017 Nov; 87 (3):533–45. https://doi.org/10.1111/1365-2656.12780 PMID: 29111567
- Wäldchen J, Mäder P. Machine learning for image based species identification. Cooper N, editor. Methods Ecol Evol. 2018 Sep; 9(11):2216–25.
- Høye TT, Årje J, Bjerge K, Hansen OL, losifidis A, Leese F, et al. Deep learning and computer vision will transform entomology. Proc Natl Acad Sci. 2021; 118(2). <u>https://doi.org/10.1073/pnas.2002545117</u> PMID: <u>33431561</u>
- Romero-Ferrero F, Bergomi MG, Hinz RC, Heras FJH, de Polavieja GG. idtracker.ai: tracking all individuals in small or large collectives of unmarked animals. Nat Methods. 2019 Jan; 16(2):179–82. https://doi.org/10.1038/s41592-018-0295-5 PMID: 30643215
- Tresson P, Tixier P, Puech W, Bagny Beilhe L, Roudine S, Pagès C, et al. CORIGAN: Assessing multiple species and interactions within images. Methods Ecol Evol. 2019; 10(11):1888–93.
- Zou Y, de Kraker J, Bianchi FJJA, van Telgen MD, Xiao H, van der Werf W. Video monitoring of brown planthopper predation in rice shows flaws of sentinel methods. Sci Rep. 2017 Feb; 7(1). <u>https://doi.org/ 10.1038/srep42210 PMID: 28211500</u>
- Hemerik L, Bianchi F, van de Wiel I, Fu D, Zou Y, Xiao H, et al. Survival analysis of brown plant hoppers (*Nilaparvata lugens*) in rice using video recordings of predation events. Biol Control. 2018 Dec; 127:155–61.
- Tschumi M, Ekroos J, Hjort C, Smith HG, Birkhofer K. Rodents, not birds, dominate predation-related ecosystem services and disservices in vertebrate communities of agricultural landscapes. Oecologia. 2018 Sep; 188(3):863–73. https://doi.org/10.1007/s00442-018-4242-z PMID: 30187116
- Letourneau DK, Jedlicka JA, Bothwell SG, Moreno CR. Effects of natural enemy biodiversity on the suppression of arthropod herbivores in terrestrial ecosystems. Annu Rev Ecol Evol Syst. 2009; 40:573–92.
- Mooney KA, Gruner DS, Barber NA, Van Bael SA, Philpott SM, Greenberg R. Interactions among predators and the cascading effects of vertebrate insectivores on arthropod communities and plants. Proc Natl Acad Sci. 2010; 107(16):7335–40. https://doi.org/10.1073/pnas.1001934107 PMID: 20368418
- Barbaro L, Rusch A, Muiruri EW, Gravellier B, Thiery D, Castagneyrol B. Avian pest control in vineyards is driven by interactions between bird functional diversity and landscape heterogeneity. Banks-Leite C, editor. J Appl Ecol. 2016 Jul; 54(2):500–8.
- Denmead LH, Darras K, Clough Y, Diaz P, Grass I, Hoffmann MP, et al. The role of ants, birds and bats for ecosystem functions and yield in oil palm plantations. Ecology. 2017; 98(7):1945–56. <u>https://doi.org/ 10.1002/ecy.1882</u> PMID: 28464275
- Martinez-Salinas A, DeClerck F, Vierling K, Vierling L, Legal L, Vilchez-Mendoza S, et al. Bird functional diversity supports pest control services in a Costa Rican coffee farm. Agric Ecosyst Environ. 2016 Nov; 235:277–88.
- Linden VMG, Grass I, Joubert E, Tscharntke T, Weier SM, Taylor PJ. Ecosystem services and disservices by birds, bats and monkeys change with macadamia landscape heterogeneity. Struebig M, editor. J Appl Ecol. 2019 Jun;
- Charbonnier Y, Papura D, Touzot O, Rhouy N, Sentenac G, Rusch A. Pest control services provided by bats in vineyard landscapes. Agric Ecosyst Environ. 2021 Feb; 306:107207.
- Wanger TC, Wielgoss AC, Motzke I, Clough Y, Brook BW, Sodhi NS, et al. Endemic predators, invasive prey and native diversity. Proc R Soc B Biol Sci. 2011; 278(1706):690–4. <u>https://doi.org/10.1098/rspb.</u> 2010.1512 PMID: 20826488
- Dor A, Valle-Mora J, Rodríguez-Rodríguez SE, Liedo P. Predation of Anastrepha ludens (Diptera: Tephritidae) by Norops serranoi (Reptilia: Polychrotidae): Functional Response and Evasion Ability. Environ Entomol. 2014 Jun; 43(3):706–15. https://doi.org/10.1603/EN13281 PMID: 24874158
- Gold CS, Pena JE, Karamura EB. Biology and integrated pest management for the banana weevil Cosmopolites sordidus (Germar) (Coleoptera: Curculionidae). Integr Pest Manag Rev. 2001 Jun 1; 6(2):79– 155.

- Carval D, Cotté V, Notaro M, Ryckewaert P, Tixier P. Spatiotemporal population dynamics of the banana rind thrips, *Elixothrips brevisetis* (Bagnall) (Thysanoptera: Thripidae). J Appl Entomol. 2015; 139(7):510–8.
- Tresson P, Tixier P, Puech W, Carval D. The challenge of biological control of *Cosmopolites sordidus* Germar (Col. Curculionidae): A review. J Appl Entomol. 2021; 145(3):171–81.
- Abera-Kalibata AM, Gold CS, Van Driesche R. Experimental evaluation of the impacts of two ant species on banana weevil in Uganda. Biol Control. 2008; 46(2):147–57.
- Abera-Kalibata AM, Hasyim A, Gold CS, Driesche RV. Field surveys in Indonesia for natural enemies of the banana weevil, *Cosmopolites sordidus* (Germar). Biol Control. 2006 Apr; 37(1):16–24.
- Vinatier F, Chailleux A, Duyck PF, Salmon F, Lescourret F, Tixier P. Radiotelemetry unravels movements of a walking insect species in heterogeneous environments. Anim Behav. 2010 Aug; 80(2):221–9.
- **45.** Rovero F, Zimmermann F, Berzi D, Meek P. "Which camera trap type and how many do I need?" A review of camera features and study designs for a range of wildlife research applications. Hystrix. 2013; 24(2).
- 46. Hobbs MT, Brehme CS. An improved camera trap for amphibians, reptiles, small mammals, and large invertebrates. PloS One. 2017; 12(10):e0185026. <u>https://doi.org/10.1371/journal.pone.0185026</u> PMID: 28981533
- Preti M, Verheggen F, Angeli S. Insect pest monitoring with camera-equipped traps: strengths and limitations. J Pest Sci. 2021; 94(2):203–17.
- Kulyukin V, Mukherjee S. On video analysis of omnidirectional bee traffic: Counting bee motions with motion detection and image classification. Appl Sci. 2019; 9(18):3743.
- Ratnayake MN, Dyer AG, Dorin A. Tracking individual honeybees among wildflower clusters with computer vision-facilitated pollinator monitoring. Plos One. 2021; 16(2):e0239504. https://doi.org/10.1371/ journal.pone.0239504 PMID: 33571210
- Picault S, Corbière T, others. The beecam and the agathe software: innovative tools to measure the activity of insect populations. Infos-Ctifl. 2015;(316):39–45.
- Bénard S, Dalleau-Coudert S, Winckler M, Bénard R. La Réunion Faune et Flore—Le Guide Naturaliste. 3rd ed. Austral Éditions; 2016.
- Nakamoto A, Nakanishi N. Home Range, Habitat Selection, and Activity of Male Asian House Shrews, Suncus murinus, on Okinawa-Jima Island. Mammal Study. 2013; 38(3):147–53.
- Ammanna V, Saidapur S, Shanbhag B. Prey detection in juveniles of an agamid lizard, *Calotes versico-lor* (Daudin, 1802)(Reptilia: Squamata). Ital J Zool. 2014; 81(1):155–9.
- Météo-France. Bulletin Climatologique Mensuel—Novembre 2020–974 La Réunion. Direction Inter Régionale Océan Indien; 2020 Nov.
- 55. Vinatier F. Dynamique spatiale du charançon du bananier en interaction avec lesystème de culture et l'organisation paysagère [PhD Thesis]. AgroParisTech; 2010.
- Tellier C. Rapport de stage—Chargée de développement d'un modèle multi-agents des agrosystèmes [Master's Thesis]. AgroCampus Ouest; 2020.
- Wilby A, Villareal S, Lan L, Heong K, Thomas MB. Functional benefits of predator species diversity depend on prey identity. Ecol Entomol. 2005; 30(5):497–501.
- Lövei G, Brown V. Early season predation pressure in grasslands, of different age. In: Proceedings of the 6th Australasian Conference on Grassland Invertebrate Ecology. 1993. p. 46–51.
- Meehan TD, Werling BP, Landis DA, Gratton C. Pest-suppression potential of midwestern landscapes under contrasting bioenergy scenarios. PLoS One. 2012; 7(7):e41728. <u>https://doi.org/10.1371/journal.pone.0041728</u> PMID: 22848582
- Dobbs EK, Potter DA. Conservation biological control and pest performance in lawn turf: does mowing height matter? Environ Manage. 2014; 53(3):648–59. <u>https://doi.org/10.1007/s00267-013-0226-2</u> PMID: 24390143
- García D, Miñarro M, Martínez-Sastre R. Enhancing ecosystem services in apple orchards: Nest boxes increase pest control by insectivorous birds. J Appl Ecol. 2021; 58(3):465–75.
- Rusch A, Chaplin-Kramer R, Gardiner MM, Hawro V, Holland J, Landis D, et al. Agricultural landscape simplification reduces natural pest control: A quantitative synthesis. Agric Ecosyst Environ. 2016 Apr; 221:198–204.
- Bianchi FJ, Booij C, Tscharntke T. Sustainable pest regulation in agricultural landscapes: a review on landscape composition, biodiversity and natural pest control. Proc R Soc B Biol Sci. 2006; 273 (1595):1715–27. https://doi.org/10.1098/rspb.2006.3530 PMID: 16790403

- 64. Ratnadass A, Fernandes P, Avelino J, Habib R. Plant species diversity for sustainable management of crop pests and diseases in agroecosystems: a review. Agron Sustain Dev. 2011 May; 32(1):273–303.
- Chaplin-Kramer R, O'Rourke ME, Blitzer EJ, Kremen C. A meta-analysis of crop pest and natural enemy response to landscape complexity. Ecol Lett. 2011; 14(9):922–32. https://doi.org/10.1111/j. 1461-0248.2011.01642.x PMID: 21707902
- 66. Mollot G, Tixier P, Lescourret F, Quilici S, Duyck PF. New primary resource increases predation on a pest in a banana agroecosystem. Agric For Entomol. 2012 Mar; 14(3):317–23.
- Dassou AG, Dépigny S, Canard E, Vinatier F, Carval D, Tixier P. Contrasting effects of plant diversity across arthropod trophic groups in plantain-based agroecosystems. Basic Appl Ecol. 2016; 17(1):11– 20.
- 68. ISSG. Global Invasive Species Database [Internet]. 2021. http://www.iucngisd.org/gisd
- Meerburg BG, Singleton GR, Kijlstra A. Rodent-borne diseases and their risks for public health. Crit Rev Microbiol. 2009 Aug; 35(3):221–70. https://doi.org/10.1080/10408410902989837 PMID: 19548807