

## Why woody plant modularity through time and space must be integrated in fire research?

Marco Antonio Chiminazzo, Tristan Charles-Dominique, Davi Rodrigo

Rossatto, Aline Bertolosi Bombo, Alessandra Fidelis

### ▶ To cite this version:

Marco Antonio Chiminazzo, Tristan Charles-Dominique, Davi Rodrigo Rossatto, Aline Bertolosi Bombo, Alessandra Fidelis. Why woody plant modularity through time and space must be integrated in fire research?. AoB Plants, 2023, 15 (3), plad029. 10.1093/aobpla/plad029. hal-04125767

## HAL Id: hal-04125767 https://hal.inrae.fr/hal-04125767

Submitted on 12 Jun 2023

**HAL** is a multi-disciplinary open access archive for the deposit and dissemination of scientific research documents, whether they are published or not. The documents may come from teaching and research institutions in France or abroad, or from public or private research centers. L'archive ouverte pluridisciplinaire **HAL**, est destinée au dépôt et à la diffusion de documents scientifiques de niveau recherche, publiés ou non, émanant des établissements d'enseignement et de recherche français ou étrangers, des laboratoires publics ou privés.



Distributed under a Creative Commons Attribution 4.0 International License



## **SPECIAL ISSUE: Emerging Voices in Botany**

# Why woody plant modularity through time and space must be integrated in fire research?

Marco Antonio Chiminazzo<sup>1,</sup>, Tristan Charles-Dominique<sup>2,3</sup>, Davi Rodrigo Rossatto<sup>4</sup>,

#### Aline Bertolosi Bombo<sup>1</sup> and Alessandra Fidelis<sup>1</sup>

<sup>1</sup>Lab of Vegetation Ecology, Instituto de Biociências, Universidade Estadual Paulista (UNESP), Avenida 24-A, 1515, Rio Claro 13506-900, Brazil <sup>2</sup>AMAP, Université Montpellier, CIRAD, CNRS, INRAE, IRD, Montpellier, France

<sup>3</sup>Institute of Ecology and Environmental Sciences, Paris CNRS UMR 7618, Sorbonne University, Paris, France

<sup>4</sup>Departamento de Biologia, Faculdade de Ciências Agrárias e Veterinárias, Univ. Estadual Paulista 'Júlio de Mesquita Filho', UNESP Campus de Jaboticabal, Jaboticabal, SP, CEP 14884-000, Brazil

\*Corresponding author's e-mail address: marcochiminazzo@gmail.com

Plants, Ecosystems and Climate. Chief Editor: Mary Heskel

Associate Editor: Daniel Johnson

#### Abstract

Different ecosystems evolved and are maintained by fire, with their vegetation hosting species with a wide diversity of persistence strategies allowing them to insulate their body and resprout new branches after fire disturbance. Changes in fire regime are predicted due to climate change, either by promoting more frequent and/or severe fires or by reducing the number of fire events due to the limitation of fuel load. Predicting the future of fire-driven ecosystems is a complex task as species' survival depends on many factors that vary in space and time. Since plants are constantly experiencing new environments as they grow through meristem development, woody plant modularity, modules morphophysiological aspects and their integration should be considered when investigating species strategies in fire-prone ecosystems: according to their position and their tissue composition, plants' modules experience fire differently and will contribute differently to other modules and the whole plant survival, with consequences cascading over the overall vegetation structure. Growth modules may hold the key to understanding how fast plants can get protected from fire, ultimately helping us to predict which species will persist across changing fire regimes. We present an empirical example showing how different fire-return intervals translate into distinct pressures on the timing, protection and location of modules, and discuss how these can translate into modifications in the vegetation structure due to climate change.

Keywords: Climate change; fire; grassy biomes; growth form; Miconia albicans; plant architecture; resprouting; savanna; shrub; tree.

The recognition that plants are composed of different parts has been present in the field of botany since its earliest days (Arber 1950; White 1979). How these parts are organized has been the subject of several studies, aiding botanists and ecologists in understanding how plants cope with their environment through their development (Barthélémy and Caraglio 2007; Klimešová et al. 2019). This is because plants are not static organisms, and although being sessile, they are constantly facing different environments as they grow (White 1979; Diggle 1994, 2002). Growing as a modular organism allows plants to balance their development with ecosystem constraints: plants are capable of responding to disturbances and stresses by jeopardizing some modules (and some of these meristems) instead of their whole body (Klimešová et al. 2019). This is the case for several species from fire-prone ecosystems, whose development focuses on protecting their meristems from fire and being capable of developing new modules after the disturbance (a strategy known as resprouting; Bond and Midgley 2001). Consequently, resprouting is a wide-spread strategy across several fire-prone ecosystems (Pausas *et al.* 2016).

Fire-related plant strategies are closely related to each fireadapted species' life history and changes across ecosystems with different fire regimes—that is, fire's size, frequency, intensity, season and extent (Bond and Keeley 2005; Simon *et al.* 2009; Bradstock 2010; Crisp *et al.* 2011; Keeley *et al.* 2011; Dantas and Pausas 2013; Archibald *et al.* 2018). Several drivers were shown to correlate alone to fire regime properties (often grouped in categories such as fuel, moisture, fire ignition and suppression; Bistinas *et al.* 2014; Forkel *et al.* 2017), but these could also correlate with one another at different levels—thus imposing variable outcomes in terms

Received: 26 December 2022; Editorial decision: 8 May 2023; Accepted: 18 May 2023

<sup>©</sup> The Author(s) 2023. Published by Oxford University Press on behalf of the Annals of Botany Company.

This is an Open Access article distributed under the terms of the Creative Commons Attribution License (https://creativecommons.org/licenses/by/4.0/), which permits unrestricted reuse, distribution, and reproduction in any medium, provided the original work is properly cited.

of fire regime prediction (Archibald *et al.* 2018; Kelley *et al.* 2019). Human activities also influence fire regimes, leading to either increases or suppression of fire events, which could lead to changes in fire severity and intensity (Le Page *et al.* 2010; Andela *et al.* 2017; Fréjaville and Curt 2017). Fire regimes are very sensitive to both climate and land management, and their changes may greatly influence the ecology of most species across the globe. Therefore, there is an urgency to predict how species will react to these changes and how this will ultimately cascade into ecological shifts (Archibald *et al.* 2018; Kelley *et al.* 2019; Rogers *et al.* 2020).

Among the many fire-prone ecosystems on earth, tropical grassy biomes have been gaining attention from both the scientific community and decision-makers since they encompass a wide range of vegetation types, from open grasslands to woody savannas (Parr et al. 2014). They cover more than 25 % of the planet's surface (Strömberg and Staver 2022) and provide several ecosystem services (Veldman et al. 2015; Lehmann and Parr 2016; Bond 2021). Since these ecosystems are mostly dominated by flammable grasses that fuel surface fires, together they account for 70 % of the planet's burned area yearly (Archibald et al. 2018). Intriguingly, even with such harsh conditions created by these flammable grasses, woody species can thrive in grassy biomes (i.e. savannas) through a variety of growth forms-from small shrubs to large trees. While shrubs and herbaceous layer species allocate most of their biomass belowground, being insulated from fire (Pausas et al. 2018), tree species allocate a large part of their biomass aboveground, thus being exposed to the heat generated by the fire (Michaletz and Johnson 2007; Scheffer et al. 2014; Bär et al. 2019). These allocation strategies of the different growth forms have direct consequences on how exposed their modules are to the heat flux. Consequently, predicting how species with different growth forms are impacted by changes in fire regimes requires an explicit analysis of their structures, physiological mechanisms and an acknowledgement of how the protection over their aerial structures that are directly exposed to the fire translates into survival.

In the frequently burned savannas, the woody vegetation is usually primarily composed of sub-shrubs and forbs capable of storing most of their biomass belowground (Hoffmann and Moreira 2002). Trees and treelets (i.e. short-statured singlestemmed plants) also occur in these environments, although being less abundant (Coutinho 1978). The greater proportion of short-statured plants is the consequence of a phenomenon known as 'firetrap' (Bond and van Wilgen 1996). For many species, their survival in savannas is dependent on their capacity to transition from seedlings to young adults capable of displaying their canopy above the flames and exposed only to the fire plume. However, due to frequent fires, species are often top killed or filtered out before achieving a safer height (Bond and Midgley 2001; Grady and Hoffmann 2012; Hoffmann et al. 2012). Since saplings from many species are not capable of protecting their vital tissues to survive fire (Grady and Hoffmann 2012), they often develop into young adults only after facing a long fire-free interval between two fire events (Hoffmann et al. 2020). Alternatively, those completing their whole life cycle without being able to position their canopy above the flame height due to developmental constraints display morphological, anatomical and physiological strategies allowing them to protect themselves from damages caused by fire (Klimešová and Klimeš 2007; Dantas and Pausas 2013;

Dantas *et al.* 2013; Chiminazzo *et al.* 2021). Once trees establish their new modules above the flames (so leaves, buds and thin-barked branches become exposed only to the fire plume), they usually suffer lower mortality from fire (Gignoux *et al.* 1997; Bond and Midgley 2001; Hoffmann *et al.* 2020; Scalon *et al.* 2020; Chiminazzo *et al.* 2021).

Woody species can persist in fire-prone vegetation types through a variety of strategies, but how they will respond to changing fire regimes remains unclear. Climate change affects some of the core climatic variables affecting fire regimes and should-in most parts of the world-create conditions for novel fire regimes. Future scenarios predict for different regions increases in the number of fire events as a response to extreme weather or longer fire intervals due to fuel limitation (Moritz et al. 2012; Kelley et al. 2019; Rogers et al. 2020). Consequently, plants from different vegetation types will be exposed to altered fire regimes to some extent. Given the strong effects of fires on biodiversity, ecosystem functioning and services (Pausas and Keeley 2019), we urgently need to understand (i) which morphological and physiological features enable species to survive in the current and future fire regimes and (ii) how species that could be promoted through changing fire regimes will affect ecosystems. Here, we suggest that understanding how woody species are organized in terms of modularity and where certain functional syndromes are critically required within their modular structure is crucial to address these questions, as woody plant survival has strong implications over fire-prone vegetation structure and functioning.

#### Modules Are Set in Different Environments: Their Location and Timing of Development Influence How They Experience Fire

Woody plants develop through repeating developmental units whose properties are shaped by both endogenous and exogenous processes and constraints (Barthélémy and Caraglio 2007). During ontogeny, each newly developed plant part is set in a different environment from the previous parts of the canopy (Diggle 2002). For instance, in forest understories, the modules produced at the beginning of the life of large trees must maintain a high surface/biomass ratio to be able to photosynthesize in the deep shade (Charles-Dominique et al. 2018), while modules produced at the canopy levels are exposed to full sunlight (i.e. a different environment from the ones produced in the understory). The environmental constraints to overcome by successive modules along ontogeny are therefore markedly different, making necessary the understanding of (i) which are the critical life stages to overcome for modular plants, (ii) how plants alleviate the environmental constraints through their modularity and (iii) how future environmental changes are going to affect plants' different life stages and their fitness.

In fire-prone ecosystems, plant modules face different environmental constraints depending not only on their stage of development, but also on their vertical distribution in relation to the direct impact of flames during a fire (Wigley *et al.* 2020). In the case of savannas, the surface fires are fuelled by a continuous layer of flammable  $C_4$  grasses. This fire regime leads to higher fire-induced damages to structures closer to the ground and to the grassy layer, as the temperatures during fire events are much higher closer to the ground and

decrease sharply with increasing height (Trollope 1978; Frost and Robertson 1985; Rodrigues et al. 2021)-thus creating a vertical gradient of heat flux inducing different levels of damage to the plants (Graves et al. 2014; Chiminazzo et al. 2021). This fire regime imposes different constraints on woody plants than other fire regimes. For example, crown fires reach the canopy of tall trees through 'ladders' created by short woody species and burn with very high intensity consuming the aboveground parts of tall trees (Pausas et al. 2004; Archibald et al. 2018). After a fire, many species can persist and thrive in the environment through resprouting, which can occur in three different ways: (i) from structures positioned belowground in specialized bud-bearing organs (Clarke et al. 2013; Pausas et al. 2018); (ii) from the plant aerial parts such as the main trunk and well-developed branches and stems (Bellingham and Sparrow 2000; Burrows 2002; Burrows et al. 2010); or (iii) from a mix of both belowground and aboveground structures (Clarke et al. 2013; Souchie et al. 2017; Chiminazzo et al. 2021). Therefore, the success of woody species after fire events will depend upon at least four biological parameters: (i) the capacity of their aboveground structures to survive fire; (ii) the ability to maintain a viable bud bank aboveground; (iii) the capacity of the plant to protect fast enough the newly built structures before the next fire event and, in case of being top-killed, (iv) the ability to resprout from specialized belowground bud-bearing organs (Bond and Midgley 2001; VanderWeide and Hartnett 2011; Grady and Hoffmann 2012; Clarke et al. 2013; Schafer et al. 2015; Charles-Dominique et al. 2017; Pausas et al. 2018). The relative importance of these parameters for explaining individual survival most likely differs among areas with different fire regimes (Pausas et al. 2016). Hence, predicting species' survival abilities to fire in a changing climate will require a systematic evaluation of these parameters taken over a large range of fire regimes (Wigley et al. 2020).

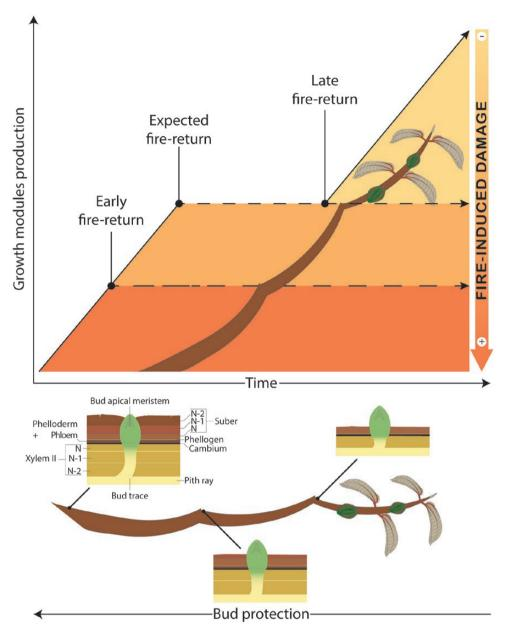
Resprouting from structures positioned at the plant base or at their canopy requires a different set of traits and impacts the post-fire competitive abilities of plants that were top-killed (Clarke et al. 2013; Chiminazzo et al. 2021). For basal resprouters, the type of underground storage organ and the size of their bud bank are key features determining their resprouting success and further persistence in fire-prone landscapes (Pausas et al. 2018). On the other hand, species able to resprout higher up in the canopy (i.e. epicormically) must invest in large stem diameter, thick bark, and be able to protect their buds below the bark laver (Lawes et al. 2011a, 2011b; Charles-Dominique et al. 2015; Pausas 2015; Burrows and Chisnall 2016; Scalon et al. 2020). However, in natural conditions, we do not observe a bimodal distribution separating basal and epicormic resprouting, but rather a gradient of responses across modules exposed or not to the strongest effect of fire, with species expressing more than one resprouting strategy being very common (Souchie et al. 2017; Chiminazzo et al. 2021).

Since surface fire induces greater damage to structures positioned closer to the soil (Trollope 1978; Frost and Robertson 1985; Graves *et al.* 2014; Lawes *et al.* 2021), the relative importance of each trait protecting against the heat changes along ontogeny as the plant grows and occupies new spaces (Figure 1). For instance, resprouting from stems and well-developed branches positioned within the flames occur mainly from buds well protected by the bark (Burrows 2002; Charles-Dominique *et al.* 2015; Chiminazzo *et al.* 2021).

However, taller structures positioned outside the direct influence of the flames can resprout even from buds unprotected by bark (Chiminazzo *et al.* 2021). As a consequence, the height at which plants resprout affects competition between individuals and species in the post-fire ecosystem, thus influencing the overall vegetation structure after fire (Clarke *et al.* 2013). Hence, predicting vegetation structure in fire-dominated areas cannot be performed without considering how species traits are expressed along the vertical space (Wigley *et al.* 2020).

Growth modules can occupy new spaces by being produced successively and connected to one another (Figure 1). This different vertical distribution exposes each module to different heat fluxes capable of inducing fire damages at different levels, which in turn is also dependent on the module's tissue conductivity to heat. It is well established that tissue density is directly proportional to tissue conductivity, that is, plant tissues with elevated density have higher capacities to conduce heat (Bauer et al. 2010; De Antonio et al. 2020). Thus, the degree to which older modules will suffer from first-order effects is highly linked to the thermal conductivity of bark, branch wood and module diameter (Hoffmann et al. 2012; Rosell et al. 2014; Pausas 2015). Wood and bark density of older modules can also play an important role as they are positioned closer to the grassy layer and may suffer the highest impacts of the flames (first-order effects, Michaletz and Johnson 2007) due to the immediate impact of heat transfer from combusting fuels on plant tissues (Bär et al. 2019). If such modules possess higher conductivity (i.e. higher bark and wood density), the heat will successfully be transferred to the top modules, which normally harbour the leaves and are responsible for the production of photosynthates, which maintain older modules and provide the necessary energy to buds' sprout (Sprugel et al. 1991). Additionally, damage to the phloem or to the module cambium can lead to the necrosis of these tissues (Michaletz and Johnson 2007), ultimately blocking the downward translocation of photosynthates to the roots (Bär et al. 2019). Underground organs can also suffer from heat transfer, blocking the translocation of reserves necessary for plant resprout after fire (de Moraes et al. 2016; Morris 2021). This implies that the plant will suffer from carbon starvation and hydraulic failure (McDowell et al. 2018: Bär et al. 2019: Partelli-Feltrin et al. 2023), just at the moment where the translocation of carbohydrates is important to maintain the modules that survived and to resprout new modules. Hence, these observations highlight the necessity of taking into account specific morpho-physiological traits of modules by considering their production and stage of development in relation to different heat fluxes (Fig. 1): bark is produced around the module conferring higher or lower capacity of heat conductivity to the inner tissues and aerial buds. Complementary, large dormant buds positioned in more-developed modules may also suffer less first-order effects from fires, since they are less susceptible to bud necrosis depending on branch conductivity (Michaletz and Johnson 2006). Therefore, applying growth modules production and their stage of development into models of post-fire plant mortality may help us identify how long it takes for plants to overcome immediate induced damage during fire events.

First-order effects rarely kill mature trees during low- to moderate-intensity fires, mainly because savannas plants possess very well-insulated modules with low heat conductivity (Hoffmann and Solbrig 2003; Balfour and Midgley 2006; Rosell *et al.* 2014; Pausas 2015) but pose a greater



Downloaded from https://academic.oup.com/aobpla/article/15/3/plad029/7176099 by CIRAD Centre de Cooperation Internationale en Recherche Agronomique pour le Developpement user on 12 June 2023

**Figure 1.** Timing of modules development and their vertical distribution. The setting up of modules in relation to the heat flux influences the post-fire responses of woody species. Note that as plants grow, their growth modules can face different fire-induced damages depending on the fire-return interval and their position in relation to the flames (translating into different heat fluxes over the aboveground structures). While new growth modules and the apical stem meristem can be positioned farther from the ground suffering less fire-induced damage, older modules can gain better protection to their stem and buds as the bark is produced. '*N*—number' indicates the module responsible for the secondary xylem production (xylem II) and suber brands (i.e. suberized, or lignified cells from the phellogen differentiation), with '*N*' indicating the last produced module. Note that the schema shows three modules with the youngest suffering lower impacts of the heat flux in case of late fire return. Although not illustrated here, young modules and their leaves and buds would suffer the highest impacts of the heat flux bottom trapezoid in case of early fire return, with the plant likely being top killed.

risk for young saplings (that do not possess a well-developed or insulated bark; Midgley *et al.* 2010; Lawes *et al.* 2011a; Hoffmann *et al.* 2012, 2020). Even with such a degree of protection, heat transfer can trigger several second-order effects that can be lethal to the plants (Kavanagh *et al.* 2010; Grady and Hoffmann 2012; Bär *et al.* 2019; Hoffmann *et al.* 2020). Second-order effects encompass a wide range of physiological dysfunctions, mainly linked with canopy physiology, and can lead to carbon starvation and general plant hydraulic failure (Bär *et al.* 2019). During fire, the heated plume can drastically increase air temperatures, inducing strong atmospheric vapour pressure deficit (*D*) above the flames and around the plant body (Kavanagh *et al.* 2010), which may lead to embolism once the metastability of the water column within the modules is broken by air seeding (Tyree and Zimmermann 2002). Hence, since fires can induce dysfunctions that disrupt the flow of water from the underground to the leaves, and the flow of carbohydrates from younger modules to old modules and the underground organs, plant modularity must be addressed in fire research by considering modules' interconnectivity and how the heat flux impacts both young and older modules leading to either death by embolism, necrosis or carbon starvation.

Aside from considering the set-up of modules in space, we need to understand how fire-resisting and -persisting traits are expressed through time and how this timing is compatible with the fire-return interval (Fig. 1). Fire-return intervals are predicted to increase in some areas while decreasing in others (Moritz et al. 2012; Kelley et al. 2019; Rogers et al. 2020). These changes in the frequency of disturbance will most likely promote contrasted survival strategies. In areas subjected to longer fire-return intervals and higher fire intensity, plant species will likely be favoured depending on their ability to slowly develop a strong defence against high-intensity fires by, for example, accumulating bark through low bark shedding (Fig. 1). However, if fire intensity becomes too high, strategies based on basal resprouting with little protection to aboveground structures should be promoted (as seen in Mediterranean ecosystems, Pausas et al. 2016). On the other end, in areas subjected to shorter fire-return intervals and hence lower fire intensity and severity, plant species will likely be filtered out according to their ability to resprout and protect their aboveground structures (e.g. by accumulating bark fast, protecting their dormant buds, quickly achieving a large stem diameter) early during their development (Gignoux et al. 1997; Shackleton and Scholes 2000; Grady and Hoffmann 2012). Consequently, the success of woody species in both increasing or decreasing fire-frequency scenarios will depend on how they develop between fire events.

#### An Example of Fire Impacting Differently the Growth Modules in the Cerrado

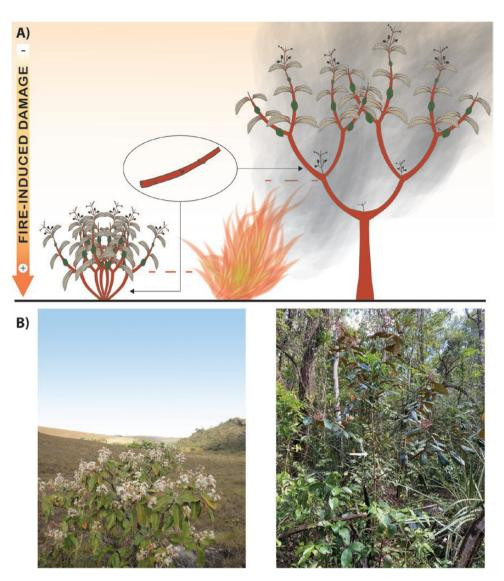
The Cerrado is a tropical savanna region in Brazil, and it is composed of different fire-prone vegetation types. The savanna vegetation can be generally divided into several types according to their canopy closure: from completely open (*campo sujo*) to closed savannas (*cerrado sensu stricto*, Fig. 2), with intermediate levels of woody cover (e.g. *campo cerrado, cerrado ralo*; Ribeiro and Walter 2008). While having distinct structures, these different vegetation types share similar sets of woody species (Coutinho 1978, 1982). Open savannas (campo sujo) have a continuous layer of C4 grasses covering ~80% of the vegetation and scattered short trees (up to 4 m); woody savannas (cerrado sensu stricto) present less grassy cover (up to  $\sim 50\%$ ), and a denser woody layer composed of taller trees (up to 7 m tall; Walter 2006; Ribeiro and Walter 2008). The structural differences between these two savannas are due to a tight relationship between the grasses and the woody species and how they impact the ecosystem. As the woody cover increases from the open to the woody savannas, the grassy layer faces a change in species composition and their abundance due to shading (Pilon et al. 2021a), diminishing the amount of fuel available for maintaining frequent fires (Miranda et al. 2009). Once the woody species composition of these savannas is very similar, species can grow into both vegetation types being exposed to different fire frequencies and canopy closures. This is the case with Miconia albicans (Melastomataceae): this species grows both as a tree and a shrub (Goldenberg et al. 2022, Fig. 3A and B) through a dichasial sympodial development (Damascos et al. 2005; Kaplan 2022) by displaying a greater shoot development during the wet season (Damascos et al. 2005; Lenza and Klink 2006).

The aerial buds of *M. albicans* are protected differently when this species grows as a shrub or a tree. When growing in an open savanna as a shrub, its buds are not protected by the bark layer (Chiminazzo *et al.* 2021). However, when growing as a tree in a woody savanna, the buds are well protected (De Antonio *et al.* 2020), being located at the base of depressions in the bark layer (Fig. 1). This difference could be due to either phenotypic plasticity or the stage of development of the sampled growth modules. Charles-Dominique *et al* (2017) found a positive relationship between bark production and aerial bud protection aboveground, meaning that species producing more bark were also able to better protect their buds aboveground. We note here that for most species, the bud location in relation to the bark surface is maintained through time, meaning that buds are growing at the same



Figure 2. Different types of savanna vegetation found in the Cerrado. (A) Open savanna composed mostly of grasses with few scattered shrubs and sparse trees. (B) Woody savanna with a dense woody cover. Photos were taken at the Santa Bárbara Ecological Station, located in South-Eastern Brazil.

5




**Figure 3.** Throughout different growth forms, growth modules are exposed differently to the heat flux during a fire event even though being analogous in terms of development. (A) Schematic illustration showing the structure of the two growth forms of *Miconia albicans*, a widespread Cerrado species. (B) This species can reach its reproductive stage both as a tree (as represented in a young individual growing as a tree in the bottom-right photo) and as a shrub (bottom-left photo). The white arrow in the bottom-right photo indicates *M. albicans* main stem. Bottom-left photo by Ana Flávia Alves Versiane.

pace as the bark surface and that their location is actively maintained by a balance between bark production and bud growth (Fig. 1; Chiminazzo *et al.* 2023). The shift in bud protection in *M. albicans*, associated with its development into alternative growth forms, influences its post-fire responses: when growing as a shrub, it resprouts from basal parts after fire events (from the root crown; Pilon *et al.* 2021b); when growing as a tree, it can also resprout from aboveground buds (Chiminazzo and Rossatto, pers. obs.).

When displaying marked seasonal growth, *M. albicans* shows a shoot elongation of  $\sim 25$  cm per growth season (Damascos *et al.* 2005). The growth rate of *M. albicans* implies that, when growing from seed, it requires 3 years of fire-free interval to position its photosynthesizing structures above the hottest temperatures encountered close to the ground (around 50 cm for open savannas, Rodrigues *et al.* 2021). After resprouting, resources stored as carbohydrates are reallocated to fuel a faster growth reducing the temporal gap needed to reach a height where fire-induced

damage is reduced (Hoffmann and Solbrig 2003; Grady and Hoffmann 2012; Hoffmann et al. 2012). However, reaching a safe height for the newly developed module is not enough to explain individual survival as modules at the base must resist fire. The survival of modules that are within the flames exposed to the greatest fire-induced damages depends strongly on their diameter (determining their temperature inertia when exposed to fire) and bark production (insulating peripheral tissues) (Fig. 1; Lawes et al. 2011a, 2013). Additionally, even out of the greatest effects of fire above the flame zone, buds are exposed to the high temperatures of the fire plume during fire events and still require some level of protection (e.g. trichomes, cataphylls; Chiminazzo et al. 2021). If any of the conditions for surviving the aboveground parts are not met, individuals can only persist by rebuilding the entire photosynthesizing structures from belowground buds (Clarke et al. 2013). Hence, while the succeeding modules could be morphologically analogous to one another, the important variables to face these three conditions (i.e. shoot elongation in height, growth in diameter, and aerial bud protection) change along the vertical gradient as the modules are being positioned farther from the flames and being exposed to different fire-induced damages through time. These observations extend from *M. albicans* to other species from fire-prone ecosystems, such as *Aegephilla verticillata* (Lamiaceae) and *Handroanthus ochraceus* (Bignoniaceae) (Figs. 1, 3A, and 4). Certainly, these observations are also true for other species, but their commonality remains to be assessed. Surprisingly, plant trait expression and their timing of expression along successive modules have barely been investigated to date (Klimešová *et al.* 2019).

The height at which plant resprouts is highly informative of their ability to tolerate fires of different severity (Fig. 4; Gignoux *et al.* 1997; Hoffmann *et al.* 2009; Midgley *et al.* 2010) and could be an important tool to predict vegetation responses to fire in a future with altered fire regimes together with the expression of traits. These responses are strongly dependent on plant growth form: for woody plants, growing either as a multi-stemmed shrub or a single-stemmed tree affects many important parameters defining plant competition with its neighbours (Götmark et al. 2016) and also translates into different exposure to disturbance from the ground up, as it is the case for M. albicans (Fig. 3A and B). In woody savannas, the taller and more continuous woody canopy creates a more shaded environment when compared to open savannas (Fig. 2; Carlos and Rossatto 2017; Pilon et al. 2021a). Consequently, being able to develop as a tree and positioning its photosynthesizing structures in a higher stratum, outside the direct impacts of the flames, is certainly beneficial, because it allows a better exploration of light availability at the same time it holds off meristematic tissues from the greatest fire damages induced by the heat flux.



**Figure 4.** Examples of the vertical distribution of module responses after fire (A, B) *Aegiphila verticillata* (Lamiaceae) resprouting new branches *c*. 1 m aboveground. This species has well-protected aerial buds (buds inserted at depressions in the bark layer, Chiminazzo *et al.* 2021), (C, D) *Handroanthus ochraceus* (Bignoniaceae) shows a low protection by bark (buds exposed above the bark layer, Chiminazzo *et al.* 2021), but it can display aerial resprouting *c*. 1.5 m aboveground. Both *Aegiphila verticillata* and *Handroanthus ochraceus* present belowground bud-bearing organs (woody rhizome), allowing them to persist by resprouting from the belowground (Pilon *et al.* 2021b). Note that aerial resprouting is favoured farther from the ground layer, where fire-induced damage is lower.

In areas with frequent fires (e.g. open savannas), allocating resources for the development of single stems aboveground could induce greater risks of large amounts of biomass being exposed to fire damage. Hence, it is easy to observe *M. albicans* developing as a shrub in open savannas and as a short tree in woody savannas (de Antonio *et al.* 2020; Chiminazzo *et al.* 2021; Pilon *et al.* 2021b), with changes in fire-return interval affecting this species' population growth (Hoffmann 1999).

Finally, there is a need to investigate how plastic protection against fire can be. The strategies of species in fireprone ecosystems to persist and survive have been identified along the spectrum of either growing in diameter or prioritizing the elongation of shoots-Corky and Lanky strategies (Dantas and Pausas 2013). This strategy could describe the ability of species to survive in areas with fire exclusion (lanky species) or more frequent fires (corky species). However, we still need to evaluate how many species can adjust their strategies by displaying both the ability to resprout after being top-killed, and to develop fast enough to reach a safer height above the flames depending on the fire regime (Gignoux et al. 1997; Bond and Midgley 2001). In fire-prone ecosystems, species being able to switch these strategies exist as exemplified here by M. albicans and are likely to be favoured under changing fire regimes. Hence, assessing their commonality and distribution across different fire-prone ecosystems can offer important information about how changes in fire regimes will impact different species and vegetation types worldwide.

#### **Further Steps**

Woody species present a wide diversity of traits and strategies allowing them to survive fire, reflecting the high diversity of fire regimes. Therefore, there is a need to investigate in more detail the diversity of fire persistence traits to predict which species will prevail when fire regimes become altered by climate and land uses and why. Thus, we urgently need to study plant responses at the module level, because these responses are sensitive to the modules position relative to the flame height, and they are determined by ontogenetic patterns that translate into plants being protected fast or slow, depending on the ability of plants to cope their development with the environment. Studying fire persistence traits of woody plants and their inclusion in intermediate strategies should be considered priority tasks, since the structure of open ecosystems is strongly affected by changes in woody plant density worldwide, as a result of altered fire regimes.

Further studies should focus on how modules at different stages of development are impacted by various heat fluxes considering their vertical distribution in relation to the flames, and how the surviving modules avoid post-fire death caused by second-order effects such as hydraulic failure and vital inner tissues' necrosis. This approach offers a promising opportunity for us to understand how long it takes for woody plants to become protected from fire either by positioning their foliage and aerial buds in strata where fire induces nonlethal damages or by becoming insulated against the flames. By doing so, it will be possible to assess which strategies will be more likely to allow species to prevail under changing fire regimes, allowing us to direct conservation efforts to the most vulnerable species to these changes.

#### **Sources of Funding**

The authors thanks the Fundação de Amparo à Pesquisa do Estado de São Paulo (FAPESP) for providing scholarship to MAC (2021/09269-9) and the Conselho Nacional de Desenvolvimento Científico e Tecnológico (CNPq) for granting AF, DRR and ABB (312689/2021-7, 303332/2021-2, 150307/2022-5). This study received financial support from FAPESP (2015/06743-0).

#### **Conflict of Interest Statement**

None declared.

#### **Acknowledgements**

The authors are thankful for Ana Flávia Alves Versiane and Renon Santos Andrade for helping with *M. albicans* photography. The authors also thank the two anonymous reviewers for their valuable suggestions to the manuscript.

#### **Data Availability**

All data used in this manuscript is present in the manuscript.

#### References

- Andela N, Morton DC, Giglio L, Chen Y, van der Werf GR, Kasibhatla PS, DeFries RS, Collatz GJ, Hantson S, Kloster S, et al. 2017. A humandriven decline in global burned area. *Science* 356:1356–1362.
- Arber A. 1950. The natural philosophy of plant form. Cambridge: Cambridge University Press.
- Archibald S, Lehmann CER, Belcher CM, Bond WJ, Bradstock RA, Daniau A-L, Dexter KG, Forrestel EJ, Greve M, He T, et al. 2018. Biological and geophysical feedbacks with fire in the Earth system. *Environmental Research Letters* 13:033003.
- Balfour DA, Midgley GF. 2006. Fire induced stem death in an African acacia is not caused by canopy scorching. *Austral Ecology*: 31:892–896.
- Bär A, Michaletz ST, Mayr S. 2019. Fire effects on tree physiology. New Phytologist 223:1728–1741.
- Barthélémy D, Caraglio Y. 2007. Plant architecture: a dynamic, multilevel and comprehensive approach to plant form, structure and ontogeny. *Annals of Botany* 99:375–407.
- Bauer G, Speck T, Blömer J, Bertling J, Speck O. 2010. Insulation capability of the bark of trees with different fire adaptation. *Journal of Materials Science* 45:5950–5959.
- Bellingham PJ, Sparrow AD. 2000. Resprouting as a life history strategy in woody plant communities. Oikos 89:409–416.
- Bistinas I, Harrison SP, Prentice IC, Pereira JMC. 2014. Causal relationships versus emergent patterns in the global controls of fire frequency. *Biogeosciences* 11:5087–5101.
- Bond WJ. 2021. Out of the shadows: ecology of open ecosystems. *Plant Ecology & Diversity* 14:205–222.
- Bond W, Keeley J. 2005. Fire as a global 'herbivore': the ecology and evolution of flammable ecosystems. *Trends in Ecology & Evolution* 20:387–394.
- Bond WJ, Midgley JJ. 2001. Ecology of sprouting in woody plants: the persistence niche. *Trends in Ecology & Evolution* 16:45–51.
- Bond WJ, van Wilgen BW. 1996. Fire and plants. London: Chapman & Hall.
- Bradstock RA. 2010. A biogeographic model of fire regimes in Australia: current and future implications: a biogeographic model of fire in Australia. *Global Ecology and Biogeography* 19:145–158.
- Burrows GE. 2002. Epicormic strand structure in Angophora, Eucalyptus and Lophostemon (Myrtaceae)—implications for fire resistance and recovery. New Phytologist 153:111–131.

9

- Burrows GE, Chisnall LK. 2016. Buds buried in bark: the reason why *Quercus suber* (cork oak) is an excellent post-fire epicormic resprouter. *Trees* 30:241–254.
- Burrows GE, Hornby SK, Waters DA, Bellairs SM, Prior LD, Bowman DMJS. 2010. A wide diversity of epicormic structures is present in Myrtaceae species in the northern Australian savanna biome—implications for adaptation to fire. *Australian Journal of Botany* 58:493–507.
- Carlos NA, Rossatto DR. 2017. Leaf traits combinations may explain the occurrence of savanna herbaceous species along a gradient of tree encroachment. *Theoretical and Experimental Plant Physiology* 29:155–163.
- Charles-Dominique T, Beckett H, Midgley GF, Bond WJ. 2015. Bud protection: a key trait for species sorting in a forest-savanna mosaic. *New Phytologist* 207:1052–1060.
- Charles-Dominique T, Midgley GF, Bond WJ. 2017. Fire frequency filters species by bark traits in a savanna-forest mosaic (S. Scheiner, Ed.). *Journal of Vegetation Science* 28:728–735.
- Charles-Dominique T, Midgley GF, Tomlinson KW, Bond WJ. 2018. Steal the light: shade vs fire adapted vegetation in forest-savanna mosaics. *New Phytologist* 218:1419–1429.
- Chiminazzo MA, Bombo AB, Charles-Dominique T, Fidelis A. 2021. Your best buds are worth protecting: variation in bud protection in a fire-prone cerrado system. *Functional Ecology* 35: 2424–2434.
- Chiminazzo MA, Bombo AB, Charles-Dominique T, Fidelis A. 2023. Bark production of generalist and specialist species across savannas and forests in the Cerrado. *Annals of Botany* 131:613– 621.
- Clarke PJ, Lawes MJ, Midgley JJ, et al. 2013. Resprouting as a key functional trait: how buds, protection and resources drive persistence after fire. *New Phytologist* 197:19–35.
- Coutinho LM. 1978. O conceito de cerrado. Revista Brasileira de Botânica 1:17-23.
- Coutinho LM. 1982. Ecological Effects of Fire in Brazilian Cerrado In: Huntley BJ, Walker BH, eds. *Ecological studies*. *Ecology of tropical savannas*. Berlin, Heidelberg: Springer Berlin Heidelberg, 273–291.
- Crisp MD, Burrows GE, Cook LG, Thornhill AH, Bowman DMJS. 2011. Flammable biomes dominated by eucalypts originated at the Cretaceous–Palaeogene boundary. *Nature Communications* 2:193.
- Damascos MA, Prado CHBA, Ronquim CC. 2005. Bud composition, branching patterns and leaf phenology in Cerrado woody species. *Annals of Botany* 96:1075–1084.
- Dantas V de L, Pausas JG. 2013. The lanky and the corky: fire-escape strategies in savanna woody species (P. Bellingham, Ed.). *Journal of Ecology* 101:1265–1272.
- Dantas V de L, Pausas JG, Batalha MA, Loiola PP, Cianciaruso MV. 2013. The role of fire in structuring trait variability in Neotropical savannas. *Oecologia* 171:487–494.
- De Antonio AC, Scalon MC, Rossatto DR. 2020. The role of bud protection and bark density in frost resistance of savanna trees. *Plant Biology* 22:55–61.
- de Moraes MG, de Carvalho MAM, Franco AC, Pollock CJ, Figueiredo-Ribeiro RCL. 2016. Fire and drought: soluble carbohydrate storage and survival mechanisms in herbaceous plants from the Cerrado. *BioScience* 66:107–117.
- Diggle PK. 1994. The expression of andromonoecy in Solanum hirtum (Solanaceae): phenotypic plasticity and ontogenetic contingency. *American Journal of Botany* 81:1354–1365.
- Diggle PK. 2002. A developmental morphologist's perspective on plasticity. *Evolutionary Ecology* 16:267–283.
- Forkel M, Dorigo W, Lasslop G, Teubner I, Chuvieco E, Thonicke K. 2017. A data-driven approach to identify controls on global fire activity from satellite and climate observations (SOFIA V1). *Geoscientific Model Development* 10:4443–4476.
- Fréjaville T, Curt T. 2017. Seasonal changes in the human alteration of fire regimes beyond the climate forcing. *Environmental Research Letters* 12:035006.

- Frost PGH, Robertson F. 1985. Ecological effects of fire in savannas. In: Walkerm BH, ed. *Determinants of tropical savannas*. IUBS Monograph Series. Oxford: IRL Press, 93–140.
- Gignoux J, Clobert J, Menaut J-C. 1997. Alternative fire resistance strategies in savanna trees. *Oecologia* 110:576–583.
- Goldenberg R, Bacci LF, Caddah MK, Meirelles J. 2022. *Miconia in Flora e Funga do Brasil*. Jardim Botânico do Rio de Janeiro.
- Götmark F, Götmark E, Jensen AM. 2016. Why be a shrub? A basic model and hypotheses for the adaptive values of a common growth form. *Frontiers in Plant Science* 7:1095.
- Grady JM, Hoffmann WA. 2012. Caught in a fire trap: recurring fire creates stable size equilibria in woody resprouters. *Ecology* 93:2052–2060.
- Graves SJ, Rifai SW, Putz FE. 2014. Outer bark thickness decreases more with height on stems of fire-resistant than fire-sensitive Floridian oaks (*Quercus* spp.; Fagaceae). *American Journal of Botany* 101:2183–2188.
- Hoffmann WA. 1999. Fire and population dynamics of woody plants in a neotropical savannas: matrix model projections. *Ecology* 80:1354–1369.
- Hoffmann WA, Adasme R, Haridasan M, de Carvalho MT, Geiger Erika L, Pereira MAB, Gotsch SG, Franco Augusto C. 2009. Tree topkill, not mortality, governs the dynamics of savanna–forest boundaries under frequent fire in central Brazil. *Ecology* 90:1326–1337.
- Hoffmann WA, Geiger EL, Gotsch SG, Rossatto DR, Silva Lucas CR, Lau OL, Haridasan M, Franco Augusto C. 2012. Ecological thresholds at the savanna-forest boundary: how plant traits, resources and fire govern the distribution of tropical biomes. *Ecology Letters* 15:759–768.
- Hoffmann W, Moreira AG. 2002. The role of fire in population dynamics of woody plants. In: Oliveira SO, Marquis RJ, eds. *The Cerrados of Brazil: Ecology and natural history of a neotropical savanna*. Chichester: Columbia University Press, 159–177.
- Hoffmann WA, Sanders RW, Just MG, Wall WA, Hohmann MG. 2020. Better lucky than good: how savanna trees escape the fire trap in a variable world. *Ecology* 101:e02895.
- Hoffmann WA, Solbrig OT. 2003. The role of topkill in the differential response of savanna woody species to fire. *Forest Ecology and Management* 180:273–286.
- Kaplan DR. 2022. Kaplan's principles of plant morphology. Boca Raton, FL: CRC Press.
- Kavanagh KL, Dickinson MB, Bova AS. 2010. A way forward for firecaused tree mortality prediction: modeling a physiological consequence of fire. *Fire Ecology* 6:80–94.
- Keeley JE, Pausas JG, Rundel PW, Bond WJ, Bradstock RA. 2011. Fire as an evolutionary pressure shaping plant traits. *Trends in Plant Science* 16:406–411.
- Kelley DI, Bistinas I, Whitley R, Burton C, Marthews TR, Dong N. 2019. How contemporary bioclimatic and human controls change global fire regimes. *Nature Climate Change* 9:690–696.
- Klimešová J, Klimeš L. 2007. Bud banks and their role in vegetative regeneration—a literature review and proposal for simple classification and assessment. *Perspectives in Plant Ecology, Evolution and Systematics* 8:115–129.
- Klimešová J, Martínková J, Pausas JG, de Moraes MG, Herben T, Yu F-H, Puntieri J, Vesk PA, de Bello F, Janeček S, et al. 2019. Handbook of standardized protocols for collecting plant modularity traits. *Perspectives in Plant Ecology, Evolution and Systematics* 40:125485.
- Lawes MJ, Adie H, Russell-Smith J, Murphy B, Midgley JJ. 2011a. How do small savanna trees avoid stem mortality by fire? The roles of stem diameter, height and bark thickness. *Ecosphere* 2:art42.
- Lawes MJ, Richards A, Dathe J, Midgley JJ. 2011b. Bark thickness determines fire resistance from fire prone tropical savanna in north Australia. *Plant Ecology* 212:2057–2069.
- Lawes MJ, Midgley JJ, Clarke PJ. 2013. Costs and benefits of relative bark thickness in relation to fire damage: a savanna/forest contrast. *Journal of Ecology* 101:517–524.

- Lawes MJ, Woolley L, Van Holsbeeck S, Murphy BP, Burrows GE, Midgley JJ. 2021. Bark functional ecology and its influence on the distribution of Australian half-butt eucalypts. *Austral Ecology* 46:1097–1111.
- Le Page Y, Oom D, Silva JMN, Jönsson P, Pereira JMC. 2010. Seasonality of vegetation fires as modified by human action: observing the deviation from eco-climatic fire regimes. *Global Ecology and Biogeography* 19:575–588.
- Lehmann CER, Parr CL. 2016. Tropical grassy biomes: linking ecology, human use and conservation. *Philosophical Transactions of the Royal Society: Biological Sciences* 371:20160329.
- Lenza E, Klink CA. 2006. Comportamento fenológico de espécies lenhosas em um cerrado sentido restrito de Brasília, DF. *Revista Brasileira de Botânica* 29:627–638.
- McDowell N, Allen CD, Anderson-Teixeira K, Brando P, Brienen R, Chambers J, Christoffersen B, Davies S, Doughty C, Duque A, et al. 2018. Drivers and mechanisms of tree mortality in moist tropical forests. *New Phytologist* 219:851–869.
- Michaletz ST, Johnson EA. 2006. A heat transfer model of crown scorch in forest fires. Canadian Journal of Forest Research 36:2839–2851.
- Michaletz ST, Johnson EA. 2007. How forest fires kill trees: a review of the fundamental biophysical processes. *Scandinavian Journal of Forest Research* 22:500–515.
- Midgley JJ, Lawes MJ, Chamaillé-Jammes S. 2010. Savanna woody plant dynamics: the role of fire and herbivory, separately and synergistically. *Australian Journal of Botany* 58:1–11.
- Miranda HS, Sato MN, Neto WN, Aires FS. 2009. Fires in the cerrado, the Brazilian savanna. In: Chochrane MA, ed. *Tropical Fire Ecol*ogy. Berlin, Heidelberg: Springer Berlin Heidelberg, 427–450.
- Moritz MA, Parisien M-A, Batllori E, Krawchuk MA, Van Dorn J, Ganz DJ, Hayhoe K. 2012. Climate change and disruptions to global fire activity. *Ecosphere* 3:art49.
- Morris CD. 2021. Buried but unsafe—defoliation depletes the underground storage organ (USO) of the mesic grassland geophyte, *Hypoxis hemerocallidea*. South African Journal of Botany 141:265–272.
- Parr CL, Lehmann CER, Bond WJ, Hoffmann WA, Andersen AN. 2014. Tropical grassy biomes: misunderstood, neglected, and under threat. *Trends in Ecology & Evolution* 29:205–213.
- Partelli-Feltrin R, Smith AMS, Adams HD, et al. 2023. Death from hunger or thirst? Phloem death, rather than xylem hydraulic failure, as a driver of fire-induced conifer mortality. *New Phytologist* 237:1154–1163.
- Pausas JG. 2015. Bark thickness and fire regime. *Functional Ecology* 29:315–327.
- Pausas JG, Bradstock RA, Keith DA, Keeley JE. 2004. Plant functional traits in relation to fire in crown-fire ecosystems. *Ecology* 85:1085–1100.
- Pausas JG, Keeley JE. 2019. Wildfires as an ecosystem service. Frontiers in Ecology and the Environment 17:289–295.
- Pausas JG, Lamont BB, Paula S, Appezzato-da-Glória B, Fidelis A. 2018. Unearthing belowground bud banks in fire-prone ecosystems. *New Phytologist* 217:1435–1448.
- Pausas JG, Pratt RB, Keeley JE, et al. 2016. Towards understanding resprouting at the global scale. *New Phytologist* 209:945–954.
- Pilon NAL, Durigan G, Rickenback J, et al. 2021a. Shade alters savanna grass layer structure and function along a gradient of canopy cover. *Journal of Vegetation Science* 32:e12959.
- Pilon NAL, Cava MGB, Hoffmann WA, Abreu RCR, Fidelis A, Durigan G. 2021b. The diversity of post-fire regeneration strategies in the cerrado ground layer. *Journal of Ecology*: 109(1):154–166.

- Ribeiro JF, Walter BMT. 2008. As principais fitofisionomias do bioma Cerrado In: Sano SM, Almerida SP de, Ribeiro JF, eds. *Embrapa Cerrados. Cerrado: ecologia e flora.* Planaltina, 151–212.
- Rodrigues CA, Zirondi HL, Fidelis A. 2021. Fire frequency affects fire behavior in open savannas of the Cerrado. *Forest Ecology and Management* 482:118850.
- Rogers BM, Balch JK, Goetz SJ, Lehmann CER, Turetsky M. 2020. Focus on changing fire regimes: interactions with climate, ecosystems, and society. *Environmental Research Letters* 15:030201.
- Rosell JA, Gleason S, Méndez-Alonzo R, Chang Y, Westoby M. 2014. Bark functional ecology: evidence for tradeoffs, functional coordination, and environment producing bark diversity. *New Phytologist* 201:486–497.
- Scalon MC, Domingos FMCB, da Cruz WJA, Marimon Júnior BH, Marimon BS, Oliveras I. 2020. Diversity of functional trade-offs enhances survival after fire in Neotropical savanna species. *Journal* of Vegetation Science 31:139–150.
- Schafer JL, Breslow BP, Hohmann MG, Hoffmann WA. 2015. Relative bark thickness is correlated with tree species distributions along a fire frequency gradient. *Fire Ecology* 11:74–87.
- Scheffer M, Vergnon R, Cornelissen JHC, Hantson S, Holmgren M, van Nes EH, Xu C. 2014. Why trees and shrubs but rarely trubs? *Trends in Ecology & Evolution* 29:433–434.
- Shackleton CM, Scholes RJ. 2000. Impact of fire frequency on woody community structure and soil nutrients in the Kruger National Park. *Koedoe* 43:75–81.
- Simon MF, Grether R, de Queiroz LP, Skema C, Pennington RT, Hughes CE. 2009. Recent assembly of the Cerrado, a neotropical plant diversity hotspot, by in situ evolution of adaptations to fire. *Proceedings of the National Academy of Sciences* 106:20359– 20364.
- Souchie FF, Pinto JRR, Lenza E, Gomes L, Maracahipes-Santos L, Silvério DV. 2017. Post-fire resprouting strategies of woody vegetation in the Brazilian savanna. Acta Botanica Brasilica 31:260260266.
- Sprugel DG, Hinckley TM, Schaap W. 1991. The theory and practice of branch autonomy. *Annual Review of Ecology and Systematics* 22:309–334.
- Strömberg CAE, Staver AC. 2022. The history and challenge of grassy biomes. Science 377:592–593.
- Trollope WSW. 1978. Fire behaviour—a preliminary study. Proceedings of the Annual Congresses of the Grassland Society of Southern Africa 13:123–128.
- Tyree MT, Zimmermann MH. 2002. *Xylem structure and the ascent of sap*. Berlin, Germany: Springer.
- VanderWeide BL, Hartnett DC. 2011. Fire resistance of tree species explains historical gallery forest community composition. Forest Ecology and Management 261:1530–1538.
- Veldman JW, Buisson E, Durigan G, Fernandes GW, Le Stradic S, Mahy G, Negreiros D, Overbeck GE, Veldman RG, Zaloumis NP, et al. 2015. Toward an old-growth concept for grasslands, savannas, and woodlands. *Frontiers in Ecology and the Environment* 13:154–162.
- Walter BMT. 2006. Fitofisionomias do Cerrado: síntese terminológica e relações florísticas.
- White J. 1979. The plant as a metapopulation. Annual Review of Ecology and Systematics 10:109–145.
- Wigley BJ, Charles-Dominique T, Hempson GP, Stevens N, TeBeest M, Archibald S, Bond WJ, Bunney K, Coetsee C, Donaldson A et al. 2020. A handbook for the standardised sampling of plant functional traits in disturbance-prone ecosystems, with a focus on open ecosystems. *Australian Journal of Botany* 68(8):473–531.