

## Exploring architectural traits and ecophysiological responses in soybean under heat and water stress: implications for climate change adaptation

Corentin Maslard, Mustapha Arkoun, Christophe Salon, Marion Prudent

#### ▶ To cite this version:

Corentin Maslard, Mustapha Arkoun, Christophe Salon, Marion Prudent. Exploring architectural traits and ecophysiological responses in soybean under heat and water stress: implications for climate change adaptation. Forum des Jeunes Chercheurs UBFC 2023, Jun 2023, Besançon, France. hal-04139533

## HAL Id: hal-04139533 https://hal.inrae.fr/hal-04139533v1

Submitted on 31 Oct 2024  $\,$ 

**HAL** is a multi-disciplinary open access archive for the deposit and dissemination of scientific research documents, whether they are published or not. The documents may come from teaching and research institutions in France or abroad, or from public or private research centers. L'archive ouverte pluridisciplinaire **HAL**, est destinée au dépôt et à la diffusion de documents scientifiques de niveau recherche, publiés ou non, émanant des établissements d'enseignement et de recherche français ou étrangers, des laboratoires publics ou privés. Exploring Architectural Traits and Ecophysiological Responses in Soybean under Heat and Water Stress: Implications for Climate Change Adaptation

# Corentin Maslard

Forum des Jeunes Chercheurs

Juin 6-7, 2023









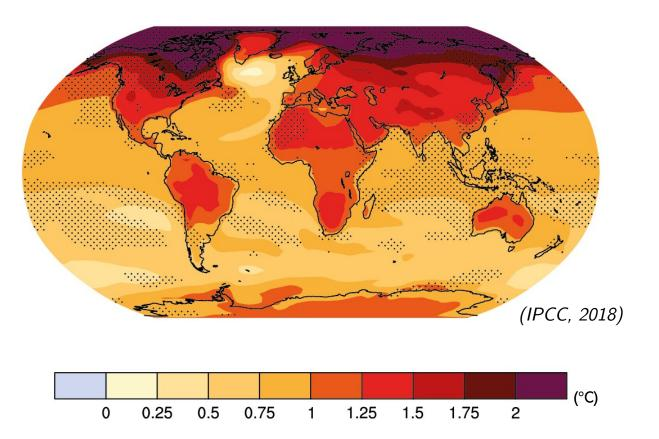




Correlation with ionomic data

## Predictions indicate a global average temperature increase of up to 6°C by 2100

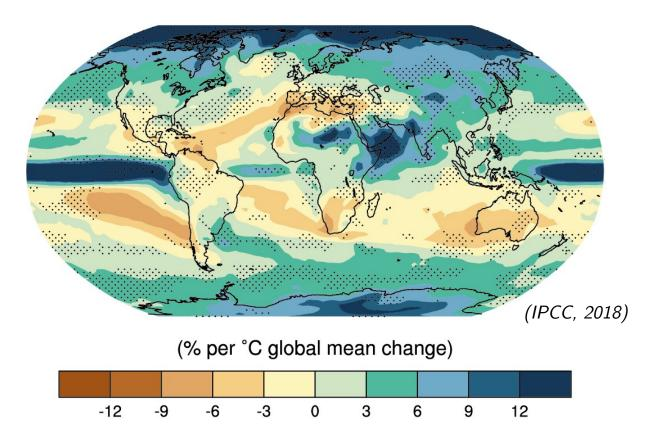
# Evolution of the average surface temperature (between 1986-2005 and 2081-2100)



Correlation with ionomic data

## Some mid-latitude regions, such as the Mediterranean, will experience more intense drought events

# Evolution of average precipitation (between 1986-2005 and 2081-2100)



According to several models, if we observe predicted scenarios in Europe, soybean yields are projected to decrease by approximately 50%.

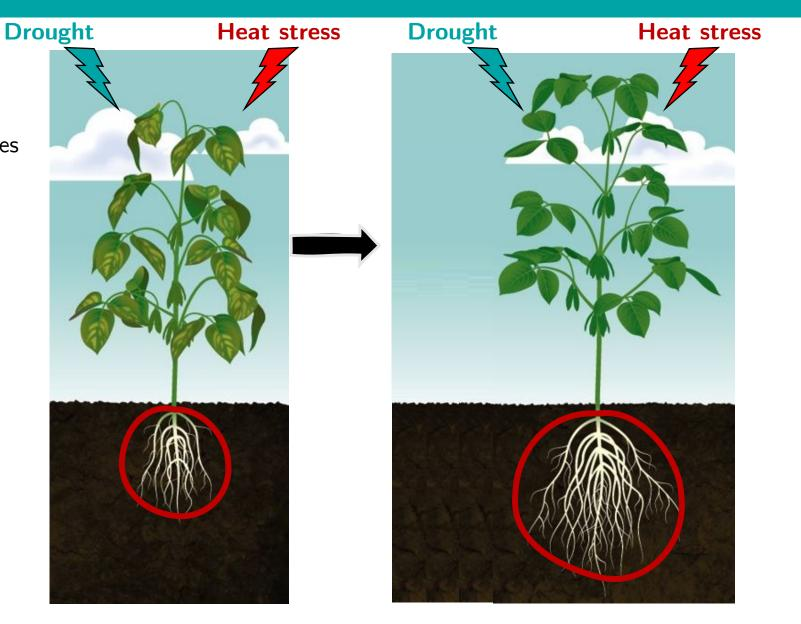
Forum des Jeunes Chercheurs  $6^{th} \, 7^{th} \,$  June 2023 / Besançon / Maslard Corentin

Correlation with ionomic data

# How to reduce the detrimental impacts of climate change on yields?

Hypothesis :

There is a root architecture that promotes resistance to water and heat stress



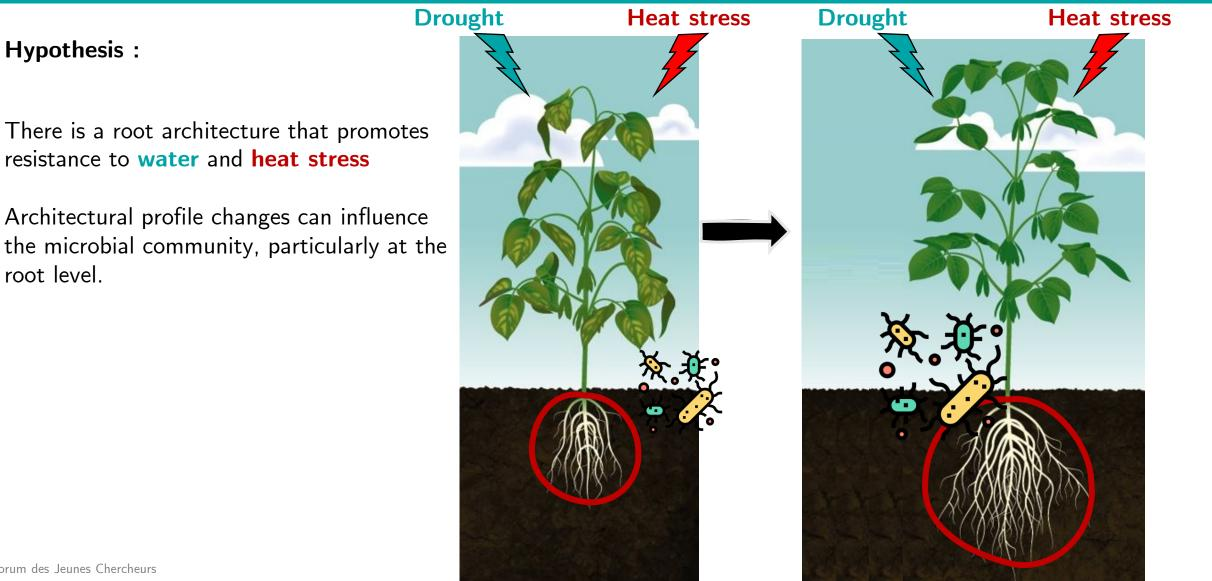
Forum des Jeunes Chercheurs  $6^{th} 7^{th}$  June 2023 / Besançon / Maslard Corentin

Hypothesis :

root level.

Correlation with ionomic data

# How to reduce the detrimental impacts of climate change on yields?

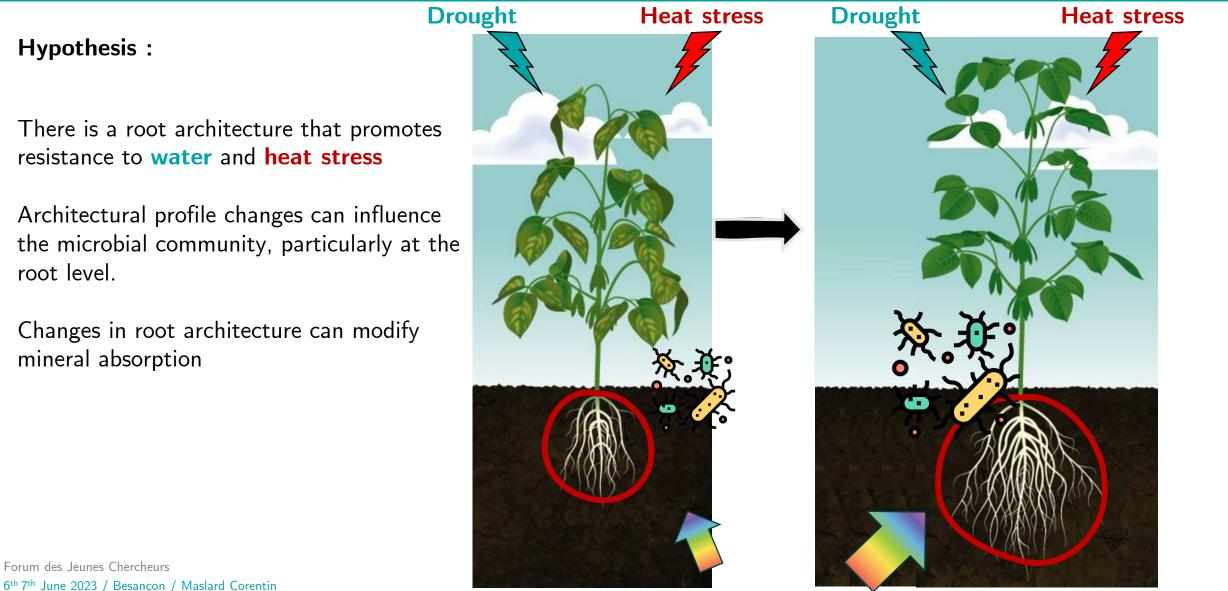


Forum des Jeunes Chercheurs 6<sup>th</sup> 7<sup>th</sup> June 2023 / Besançon / Maslard Corentin

root level.

Correlation with ionomic data

# How to reduce the detrimental impacts of climate change on yields?

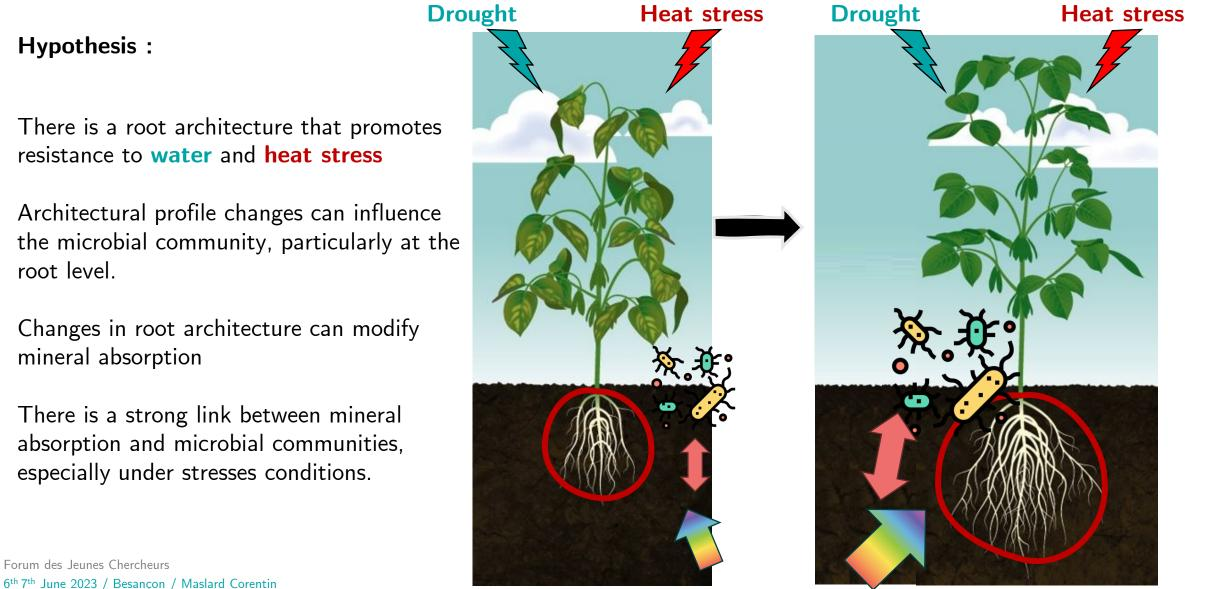


6

root level.

Correlation with ionomic data

# How to reduce the detrimental impacts of climate change on yields?



7

Root architecture results

Correlation with ionomic data

# Architecture measurement with the 4pmi platform





## Non-destructive phenotyping of roots over time, precise control of watering and greenhouse climate

F. ...

Correlati Maslard et al., Published by EDP S

European soybean genotypes\*

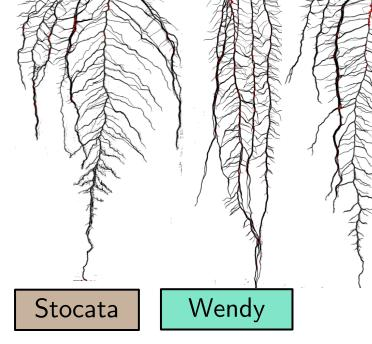
Root architecture characterization in relation to biomass allocation and biological nitrogen fixation in a collection of

Maslard<sup>1</sup>, Mustapha Arkoun<sup>2</sup>, Christophe Salon<sup>1</sup> and Marion Prudent<sup>1</sup> , INRAE, University Bourgogne Franche-Comté,

TIMAC AGRO, Sai



## Two genotypes with a different architecture among 9 european cultivars



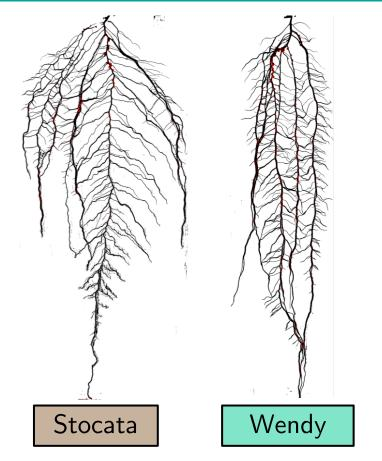
#### Two genotypes : Use of two soybean genotypes with contrasted architecture

Forum des Jeunes Chercheurs 6<sup>th</sup> 7<sup>th</sup> June 2023 / Besançon / Maslard Corentin

## Difference between these two genotypes :

- Width of the root system
- Density of the root system 0
- Number of nodules 0

How does architecture vary under the influence of water and heat stress ? And which architecture would be the least sensitive to our stresses ?



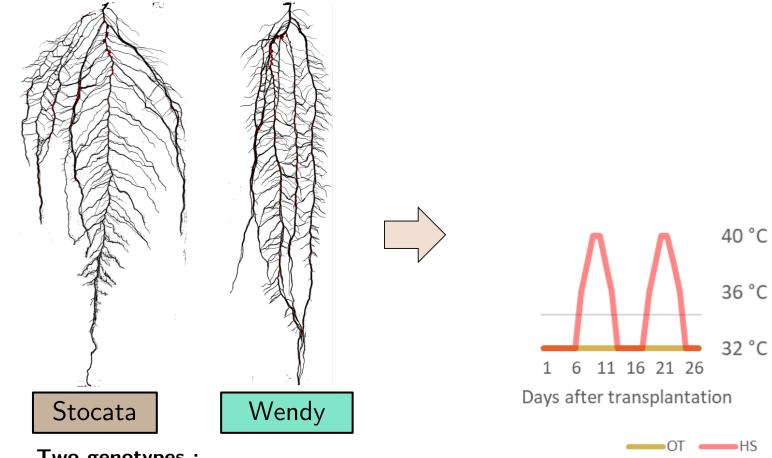
**Two genotypes :** Use of two soybean genotypes with contrasted architecture

Forum des Jeunes Chercheurs  $6^{th}$  7<sup>th</sup> June 2023 / Besançon / Maslard Corentin

Root architecture results

emperature (°C)

How does architecture vary under the influence of water and heat stress ? And which architecture would be the least sensitive to our stresses ?

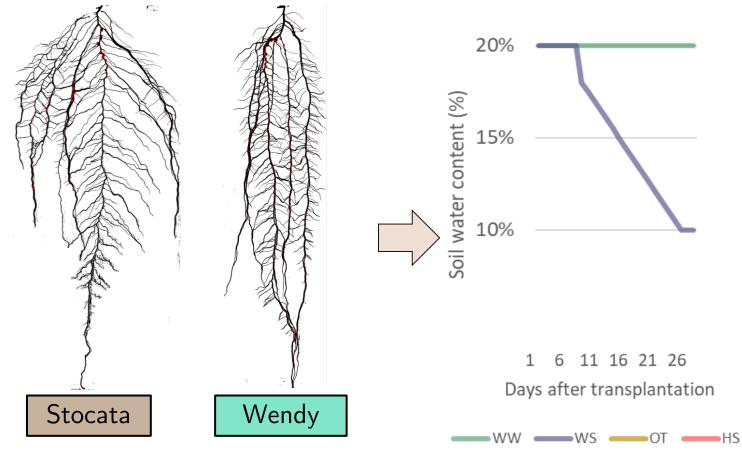


**Two genotypes :** Use of two soybean genotypes with contrasted architecture

Forum des Jeunes Chercheurs 6<sup>th</sup> 7<sup>th</sup> June 2023 / Besançon / Maslard Corentin 2 temperature condition :

- Optimal temperature (OT)
- Heat Stress (HS)

How does architecture vary under the influence of water and heat stress ? And which architecture would be the least sensitive to our stresses ?



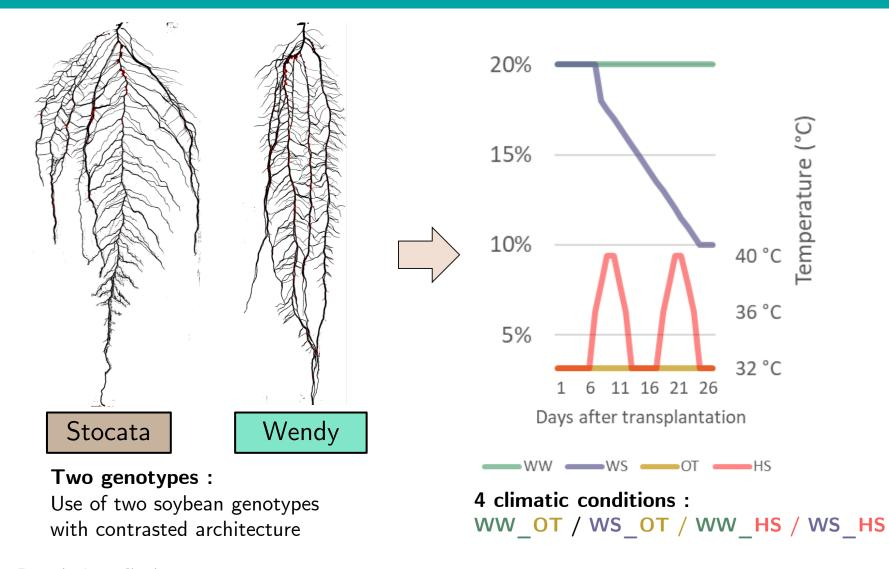
**Two genotypes :** Use of two soybean genotypes with contrasted architecture

Forum des Jeunes Chercheurs  $6^{th}$  7<sup>th</sup> June 2023 / Besançon / Maslard Corentin

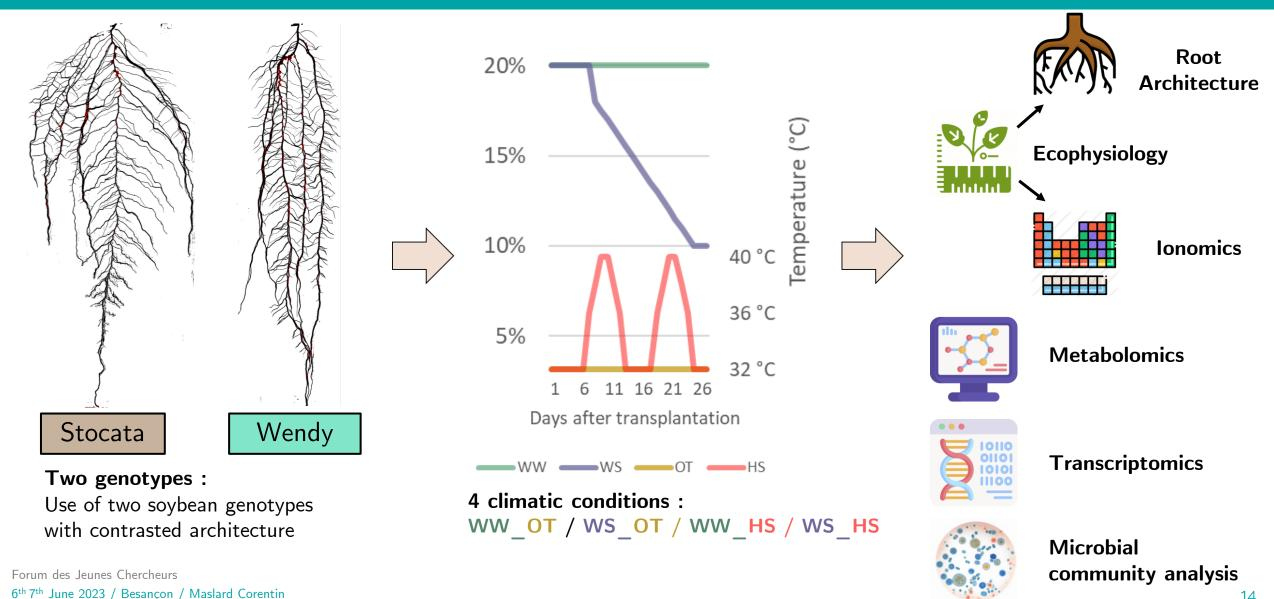
#### 2 watering condition :

- Well Watering (WW)
- Water stress (WS) a water deficit

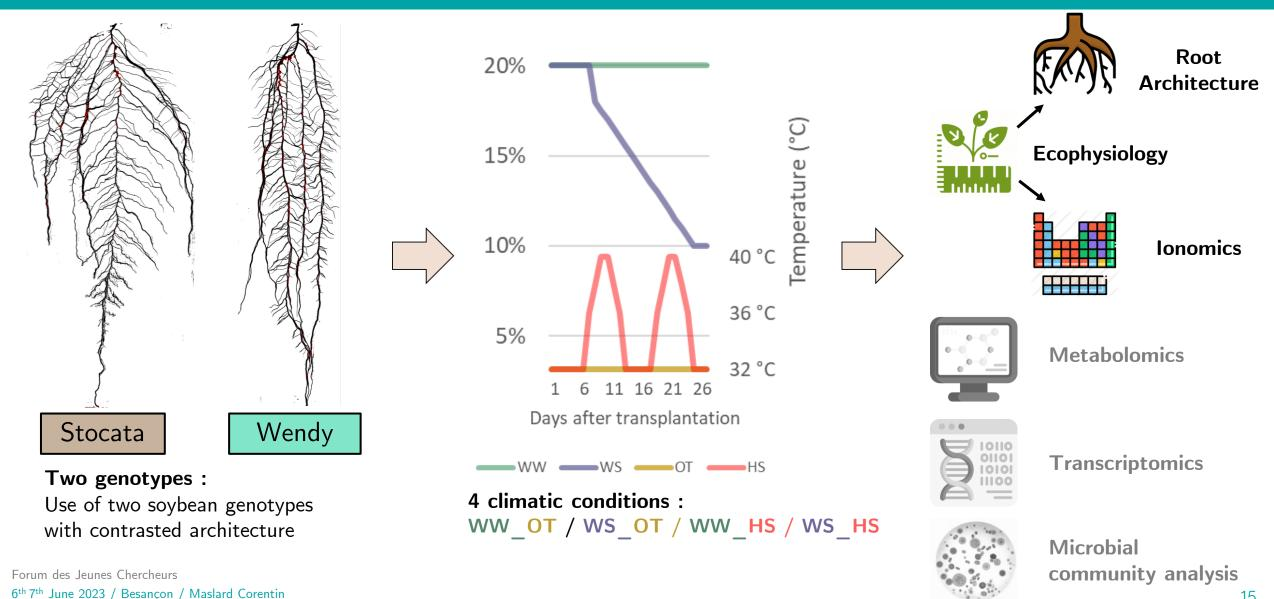
How does architecture vary under the influence of water and heat stress ? And which architecture would be the least sensitive to our stresses ?



How does architecture vary under the influence of water and heat stress ? And which architecture would be the least sensitive to our stresses ?



How does architecture vary under the influence of water and heat stress ? And which architecture would be the least sensitive to our stresses ?



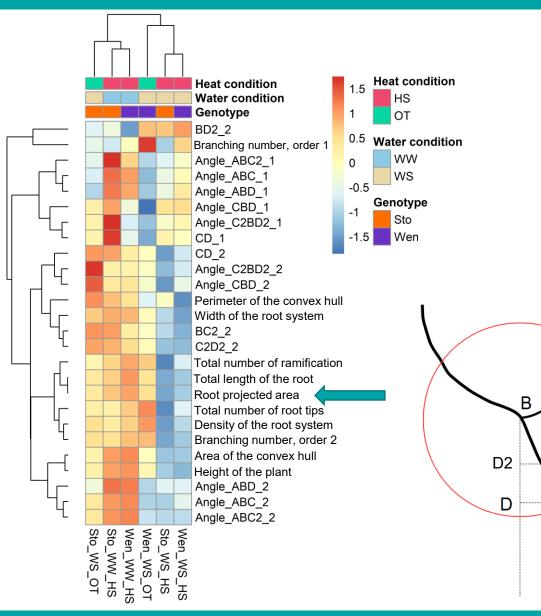
C2

Correlation with ionomic data

# Log2 fold change of measured variables 19 days after start of experiment

С

A

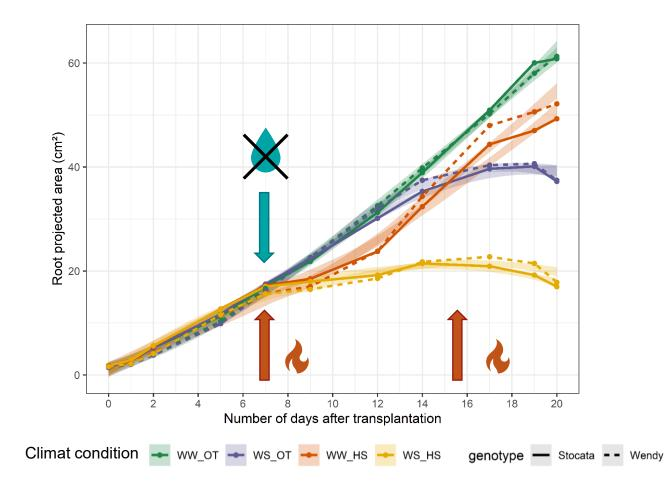


How does architecture vary under the influence of water and heat stress ?

- Numerous architectural variables were measured.
- The variables measured differed significantly for certain stresses compared with the respective control condition for each genotype.

The two genotypes seem to behave in the same way as a function of stress for measurements of root surface or root length, but the two genotypes differ when root angles are considered.

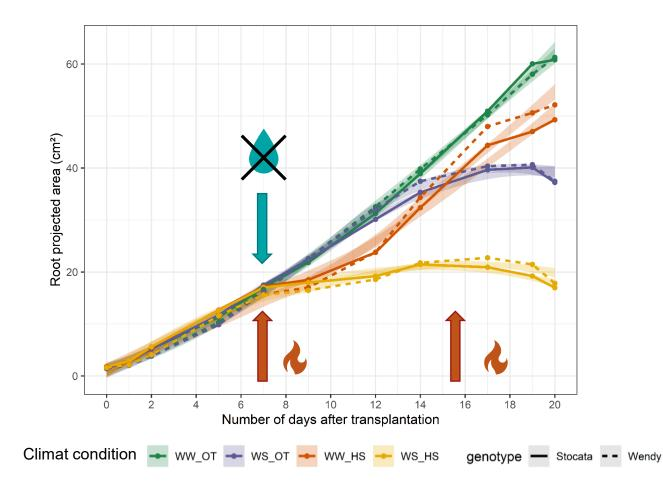
# Example of the impact of water and/or heat stress on the root projected area



- Simple heat stress has a faster impact on the projected root area. Water stress is more progressive and causes more damage over the long term.
- Both stresses have a negative synergy on root architecture.
- There is little difference between the two genotypes in terms of root projected area.

Forum des Jeunes Chercheurs 6<sup>th</sup> 7<sup>th</sup> June 2023 / Besançon / Maslard Corentin

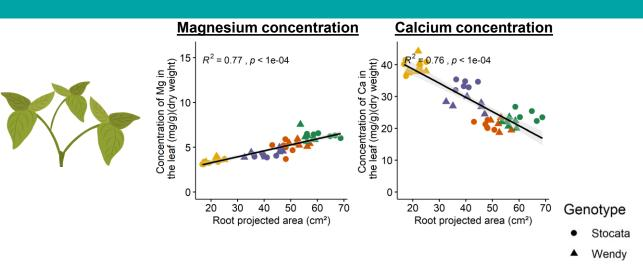
# Example of the impact of water and/or heat stress on the root projected area



- Simple heat stress has a faster impact on the projected root area. Water stress is more progressive and causes more damage over the long term.
- Both stresses have a negative synergy on root architecture.
- There is little difference between the two genotypes in terms of root projected area.

## Can differences in architecture lead to differences in minerals absorption ?

Forum des Jeunes Chercheurs  $6^{th}$  7<sup>th</sup> June 2023 / Besançon / Maslard Corentin

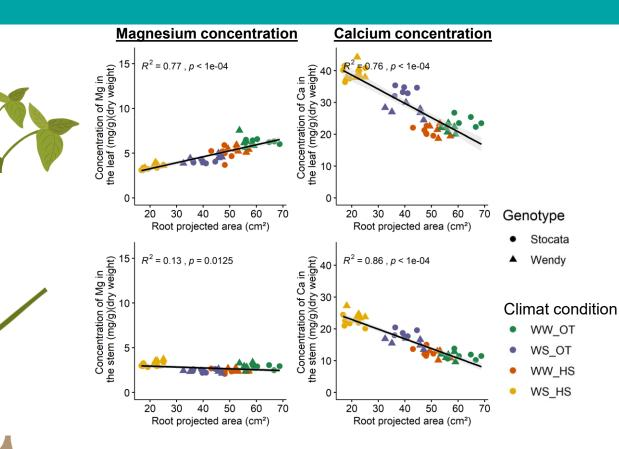


• As for the leaves, the greater the root surface area, the higher the concentration of magnesium and the lower the concentration of calcium in the leaves.

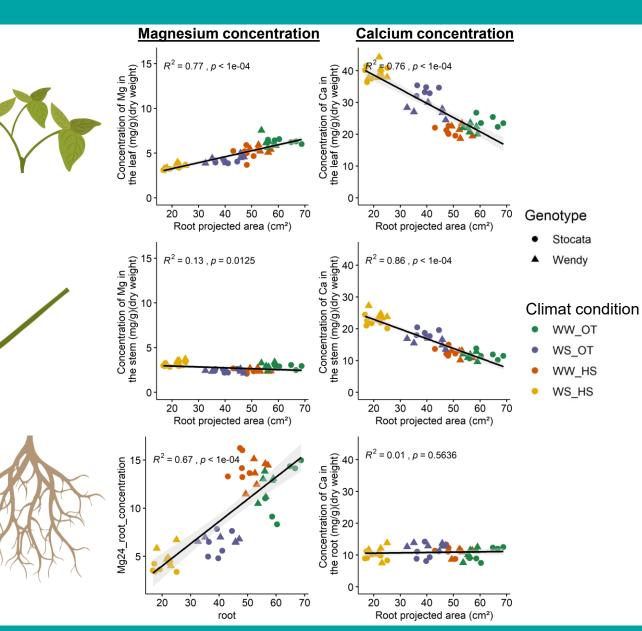
#### **Climat** condition

- WW\_OT
- WS\_OT
- WW\_HS
- WS\_HS

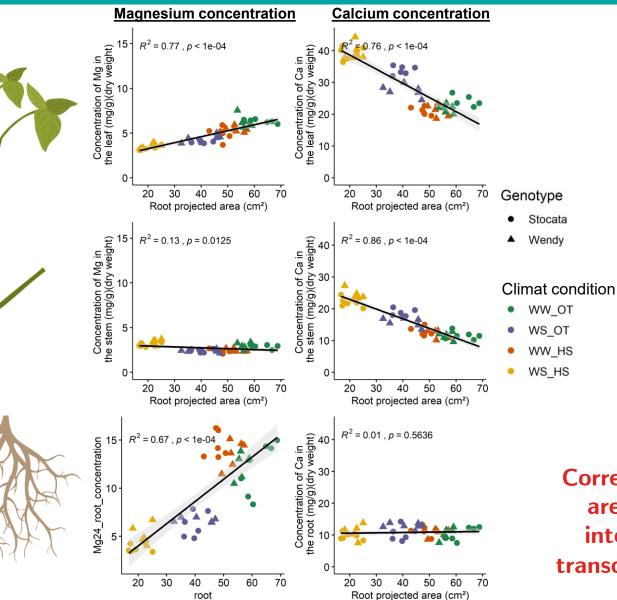




- As for the leaves, the greater the root surface area, the higher the concentration of magnesium and the lower the concentration of calcium in the leaves.
- For stems, the opposite is true. There is no correlation for magnesium, whereas there is a strong correlation for calcium.



- As for the leaves, the greater the root surface area, the higher the concentration of magnesium and the lower the concentration of calcium in the leaves.
- For stems, the opposite is true. There is no correlation for magnesium, whereas there is a strong correlation for calcium.
- There is a strong correlation between projected root surface and magnesium concentration in the roots, whereas there is no correlation for calcium.



- As for the leaves, the greater the root surface area, the higher the concentration of magnesium and the lower the concentration of calcium in the leaves.
- For stems, the opposite is true. There is no correlation for magnesium, whereas there is a strong correlation for calcium.
- There is a strong correlation between projected root surface and magnesium concentration in the roots, whereas there is no correlation for calcium.

Correlation is not cosine. Perhaps certain transporters are more effective in certain conditions. It will be interesting to compare these results with the root transcriptome or the metabolome. Case in progress (5) Thank you for your attention, Merci pour votre attention

And a huge thank you, to all those who participated in the results presented today !!!

