

Co-design of diversified cropping systems in the Mediterranean area

Laure Hossard, Louise Blanc, Fatima Lambarraa-Lehnhardt, Christos Dordas, Paschalis Papakaloudis, Andreas Michalitsis, Jorge Lampurlanes, Mourad Latati, Rima Touama, Omar Kherif, et al.

▶ To cite this version:

Laure Hossard, Louise Blanc, Fatima Lambarraa-Lehnhardt, Christos Dordas, Paschalis Papakaloudis, et al.. Co-design of diversified cropping systems in the Mediterranean area. European Journal of Agronomy, 2024, 153, pp.127050. 10.1016/j.eja.2023.127050. hal-04325813

HAL Id: hal-04325813 https://hal.inrae.fr/hal-04325813v1

Submitted on 6 Dec 2023

HAL is a multi-disciplinary open access archive for the deposit and dissemination of scientific research documents, whether they are published or not. The documents may come from teaching and research institutions in France or abroad, or from public or private research centers. L'archive ouverte pluridisciplinaire **HAL**, est destinée au dépôt et à la diffusion de documents scientifiques de niveau recherche, publiés ou non, émanant des établissements d'enseignement et de recherche français ou étrangers, des laboratoires publics ou privés.



Distributed under a Creative Commons Attribution - NonCommercial - NoDerivatives 4.0 International License

- 1 Co-design of diversified cropping systems in the Mediterranean area
- 2

3	Laure Hossard ^{a,*} , Louise Blanc ^b , Fatima Lambarraa-Lehnhardt ^c , Christos Dordas ^d , Paschalis
4	Papakaloudis ^d , Andreas Michalitsis ^d , Jorge Lampurlanes ^b , Mourad Latati ^e , Rima Touama ^e , Omar
5	Kherif ^e , Raphael Métral ^f , Daniel Plaza-Bonilla ^b
6	
7	^a INNOVATION, Univ. Montpellier, CIRAD, INRAE, Institut Agro, Montpellier, 34060 France
8	^b Department of Agricultural and Forest Science and Engineering - Agrotecnio-CERCA Center,
9	Universitat de Lleida, Av. Rovira Roure 191, 25198 Lleida, Spain
10	^c Leibniz Centre for Agricultural Landscape Research (ZALF), 15374 Müncheberg, Germany
11	^d School of Agriculture, Faculty of Agriculture, Forestry and Natural Environment, Aristotle
12	University of Thessaloniki, 54124 Thessaloniki, Greece
13	^e Ecole Nationale Supérieure Agronomique (ES1603), Laboratoire d'Amélioration Intégrative des
14	Productions Végétales (C2711100), Département de Productions Végétales, Avenue Hassane
15	Badi, El Harrach, Algiers 16200, Algeria
16	^f ABSys, Univ. Montpellier, CIRAD, INRAE, Institut Agro, 34060 Montpellier, France
17	
18	*corresponding author, Laure Hossard, laure.hossard@inrae.fr
19	
20	Abstract
21	Agriculture today faces opposing challenges: reducing its environmental impacts while feeding a
22	growing population and adapting to climate change. Diversification of cropping systems has
23	been proposed as a solution to address these issues and promote sustainable and resilient
24	agricultural systems. While alternatives have been proposed by research and development,
25	changing the agricultural systems remains a huge challenge. Engaging local actors when
26	considering those changes is important for their successful implementation. While co-designing

27 with stakeholders is gaining interest in the scientific community, approaches that consider varying local contexts remain uncommon. In this study, our aim was to co-design, during 28 29 workshops with local stakeholders, diversification options in five case studies located in the 30 Mediterranean countries of Algeria, France, Greece, and Spain. Prior to the co-design process, 31 we conducted a SWOT/PESTLE analysis in each case study to analyze the local context of 32 current and potential agricultural systems. Our hypothesis was that co-designed systems would 33 differ between case studies, according to their environmental, social and political contexts 34 leading to fine-tuned locally ad hoc systems. Options for intercropping and diversifying rotations 35 were considered for both cereal-based systems and vine systems. Additionally, these options 36 included adapted management practices for cereal-based systems and more innovative 37 diversification, such as photovoltaic panels or agroforestry, for vine systems. While some of 38 these options could serve as adaptations to climate change, they may not be sufficient to address 39 future climate conditions. Interestingly, we did not observe significant differences among the 40 system options designed for the various case studies, even though the local contexts were very 41 different. Indeed, options only partially addressed the issues identified by stakeholders: 42 primarily, economic and environmental threats. This study points to the advantage of 43 participatory research in diverse contexts along with cross-case analyses, and to the need to 44 consider the future of these Mediterranean regions, where crop diversification is limited by water 45 deficit. To foster the transition next steps should consider assessing experimentally these systems 46 with farmers to stimulate learning, while considering market possibilities.

47

48

49 Keywords

50 Participatory workshop; SWOT analysis; Vines; Cereals; Legumes; Semi-arid climate

51

52 Highlights

53	We combined SWOT analysis and co-design workshops to study diversification options
54	The approach was applied in five case studies in the Mediterranean basin
55	Intercropping was seen as the most promising solution in most case studies
56	New cereal-based rotations included legume species, or rapeseed
57	New systems provided a partial response to local environmental and economic threats
58	1. Introduction
59	Agricultural systems today are facing significant challenges, including the need to reduce the
60	pollution and biodiversity loss caused by intensive conventional practices (Foley et al., 2011;
61	Maxwell et al., 2016). They also need to adapt to climate change (Challinor et al., 2014) and
62	navigate the increased volatility in input and product pricing caused by shocks such as the
63	transport and logistic issues suffered during the Covid-19 crisis (Andrieu et al., 2021) and the
64	war in Ukraine (Bentley et al., 2022). At the same time, there is a pressing need to increase
65	agricultural production to meet the supply demands of a growing population and ensure access to
66	a balanced diet (Ericksen et al., 2009) when food security is being threatened by climate change
67	(Wheeler and Von Braun, 2013). Diversification has been suggested as a solution to face these
68	issues and promote sustainable and resilient agricultural and cropping systems (Peoples et al.,
69	2019; Reckling et al., 2023). Key for agroecology transition, diversification can be applied at
70	different levels, from plot to farm to landscape (Wezel et al., 2020). At plot level, cropping
71	systems can be diversified by increasing the number and diversity of cultivars and crops in the
72	rotation (Wezel et al., 2014). At farm level, diversification can involve both the diversity of
73	products, including livestock production, and the diversity of activity both on- and off-farm, all
74	of which can improve economic diversification (Wezel et al., 2020). At the agricultural
75	landscape level, diversification also involves the integration of semi-natural landscape elements,
76	together with diversified crop mosaics (Wezel et al., 2014). Diversification options have been
77	identified (e.g., legumes in Simon-Miquel et al., 2023 and Plaza-Bonilla et al., 2017 for
78	Mediterranean and temperate situations; species mixtures in McAlvay et al., 2022). However,

79 changing the agricultural systems remains a difficult challenge, in part because it can require 80 changes at other levels in the food chain, leading to socio-technical lock-ins that limit crop 81 diversification. For the French case, Meynard et al. (2018) showed that main obstacles were 82 interconnected and occurred at each stage of the value chain, e.g., lack of improved variety and 83 plant production methods, lack of information on rotations and complex new knowledge for farmers, difficulties of coordination between actors. For legumes, Magrini et al. (2016) 84 85 highlighted interrelated factors that have favored cereals when compared to legumes (e.g., 86 breeding for new varieties, public subsidies).

87 Agriculture in the Mediterranean is particularly vulnerable to the impacts of climate change 88 (Giorgi and Lionello, 2008), and is experiencing a progressive shift towards drier conditions 89 (Mariotti et al., 2015). This shift is accompanied by significantly reduced precipitation 90 throughout the region and in all seasons (Dubrovský et al., 2014). Questions are thus emerging 91 about the capacity of current Mediterranean agricultural systems to face these impacts and adapt 92 to new climate conditions. Historically, typical crops in the Mediterranean area have been 93 cereals, olives, and wine grapes, crops which are thus very important to the local economies. 94 Climate change impacts on vineyard yields at different sites in southern France have been 95 estimated by models (e.g., Naulleau et al., 2022), and comparisons to past dry years have been 96 provided by various stakeholders (e.g., Lereboullet et al., 2014) suggesting a potential yield loss 97 of 7-14% by 2100 in those areas if no adaptation is made. Lionello et al. (2014) estimated higher 98 potential yield losses (20 to 26%) by 2050 for irrigated vineyard systems in a southern Italian 99 region (Apulia). Those estimates were larger than the potential loss for olives (8 to 19%) and 100 wheat (1 to 4%) for the same time horizon and Italian location. At the scale of the Mediterranean 101 region, Saadi et al. (2015) also estimated relatively low (8%) decrease in wheat yield under 102 irrigated conditions; this decrease would reach 41% under a moderate deficit in irrigation, and up 103 to 95% under rainfed conditions in southern and eastern regions if no other adaptation was made. 104 Those impacts show it is crucial to study adaptations that could mitigate the threat. While

105 irrigation, and its continuous improvement, is seen as the first line of defense for climate change 106 adaptation in vineyards (Naulleau et al., 2021) and field crops (Marcos-Garcia et al., 2023), other 107 approaches have been suggested. For vineyards, adaptations of plant material (e.g., variety 108 choice), canopy and soil management, and vineyard design have been proposed in numerous 109 studies, but adapting farm strategy (e.g., diversifying) has experienced less attention (Naulleau et al., 2021). For cereals, apart from irrigation, plant breeding for better adaptation to changes 110 111 (Lopes et al., 2015) and genetic engineering for drought resistance (Wang et al., 2003) are also 112 proposed, as well as cultivation timing and water-conserving soil management practices (Olesen 113 et al., 2011). Changing crop species is also proposed as an adaptation, moving from crops with 114 large inter-annual yield variability to crops with more stable yields but lower productivity 115 (Olesen et al., 2011).

116 Nevertheless, many of these adaptations remain theoretical because farmers and other local 117 stakeholders are mainly not implied in their design process, so they do not consider, test, and 118 exploit them. One answer is to involve those actors to co-design, in workshops, new alternative 119 systems that could help them confront their current and future issues (Jeuffroy et al., 2022). Such 120 approaches have gained interest in the scientific community and have been applied to diverse 121 objectives. For example they have been employed for designing arable systems with limited 122 greenhouse gas emissions (Colnenne-David et al., 2017), for reducing pesticide use (Reau et al., 123 2012), for increasing fertilizer autonomy (Guillier et al., 2020), and for weed management 124 (Queyrel et al., 2023).

In the realm of diversification, co-design approaches, relying mainly on workshops, have been used to help stakeholders consider how to use intercrops in the rotation (Salembier et al., 2023), or change rotations to introduce legume species (Notz et al., 2023; Pelzer et al., 2020), or choose specific crops (e.g., camelina in Leclère et al., 2021). Most of these studies were only conducted on one specific site, making it impossible to compare results of the co-designed options among sites and pedoclimatic contexts. In addition, they focused on only one diversification option for 131 arable systems, thus limiting the extent of stakeholder involvement in the co-designed system.

Lastly, while diagnosis is always the first step of design approach, in many studies it is limited to
agronomy (sometimes including the environment), leaving most social and economic aspects out
of the investigation's scope.

135 In this study, we aimed at co-designing, in participatory workshops, diversification options in 136 collaboration with stakeholders from a variety of situations in different regional environments. 137 These collaborations involved five case studies in both Northern and Southern countries of the 138 Mediterranean region with a specific focus on two key systems of this region: vineyards and 139 winter cereals. Drawing from a collection of existing methods, we developed a straightforward 140 method for co-designing diversified systems. To provide clarity for a comprehensive context, we 141 conducted a SWOT (Strengths, Weaknesses, Opportunities and Threats) analysis of the current 142 systems. Note that context is rarely considered in depth in co-design studies, where it is often 143 limited to the technical characterization of agricultural systems (e.g., Hossard et al., 2022; Pelzer 144 et al., 2020), which can restrict the construction of a holistic, shared diagnosis by stakeholders. 145 Using insights gained from SWOT analysis, we engaged stakeholders in the process of co-146 designing alternative systems. This work addresses how far the participatory definition of local 147 context issues orientates the co-designed alternative systems. Our main hypothesis was that co-148 designed systems would differ between case studies, according to their environmental, social and 149 political (current and expected) contexts leading to fine-tuned locally ad hoc systems, considered 150 as the expected outcome of this study.

151

- 152 2. Material and Methods
- 153 2.1. Methods overview

154 In each case study, the process of designing diversified systems was performed in three steps

- 155 (Figure 1): diagnosis of local agricultural systems, SWOT analysis, and co-design of
- 156 diversification options. The first step involved gathering secondary data from regional statistics,

157 surveys (ad hoc or already available), and expertise. The second and third steps were carried out 158 in a participatory workshop in each case study, lasting approximately 4 hours. In each case 159 study, the workshops involved diverse groups of local stakeholders, including farmers, 160 representatives from extension services, regional administration services, irrigation water 161 managing companies, a seed producing company (one case study), dealers, and researchers (both 162 external and internal to the project) (Table 1). Stakeholders were selected based on their 163 expertise in agricultural systems, current issues, and ability to envision and/or advocate for 164 innovative solutions.

		Objective	Method
	Step 1	Diagnosis (farm typology)	Surveys of actors and farmers; data analysis
	Step 2	SWOT analysis	Workshop; Lab work
165	Step 3	Co-design diversification options	Workshop
166	Figure 1. (Overview of the overall approach in 3	s main steps.
167			
168			
169			
170			
171			
172			
173			
174			
175			
176			
177			

178 Table 1. Participants in case study's workshops (CER: Cereal-based system; VIN: Vineyard

179 system).

Country	Algeria	France	Greece	Spain
System	CER	VIN	CER & VIN	CER
Farmers*	7	1	2	4
Extension services**	-	2	-	-
Private consultant/dealer	1	-	-	1
Seed producing company	-	-	1	-
Regional administration	7	-	-	1
Irrigation water management company	1	-	-	1
Agricultural engineering students	2	2	2***	2
Researchers (external)	2	4	1	1
Researchers (internal)	3	4	4	3
TOTAL	19	13	10	13

*Some farmers have two roles (i.e., farmer and working in regional administrations or as

researchers); **Both public and private; *** refers to the participation of two students, future
farmers who are also sons of farmers.

183

184 2.2. Case studies

185 The approach was applied on five case studies, located in four Mediterranean countries: Algeria

186 (region of Setif), France (region of Hérault), Greece (region of Thessaloniki), and Spain (region

187 of Ebro valley) (Figure 2). Here, we considered case studies as geographical areas where

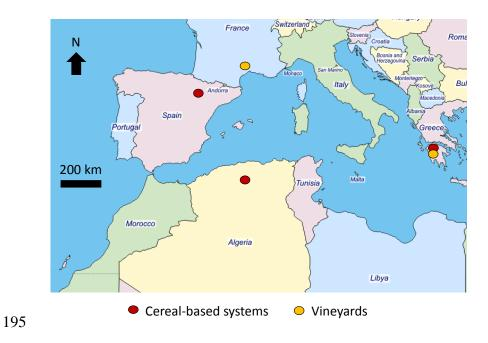
188 predominant and alternative cropping systems were defined, and on which stakeholders can take

actions. The most representative crops of the regions were investigated: cereal-based systems in

190 Algeria, Greece and Spain, and vineyards in Greece and France (Figure 2). They all exist in a

191 Mediterranean-type climate, characterized by frequent droughts in the summer. They present a

- 192 gradient of soils and rainfall, which are variable within case studies and between case studies
- 193 (Table 2).
- 194



196 Figure 2. Location of the five case studies.

Country	Region	Size (km ²)		Climate		Agricultural systems	Acreages crops (kn	•	Soils	References
			Air tempera- ture (°C)	Rainfall (mm.y ⁻¹)	PET (mm.y ⁻¹)		Cereals	Vine- yards		
Algeria	Setif	6 504	15 vs 11 (North, South)	450 vs. 250 (North, South)	775	Cereals and livestock	1 570	-	Clay to clay loam Deep vs. shallow (North, South)	Benniou and Brinis, 2006; Bouregaa, 2023; InfoClimat, 2022
France	Hérault	6 100	14-15	600-650	990	Vineyards	-	790	Deep, alluvial soils on plains Shallow to middle depth, shale or clay- limestone in foothills	ADEME, 2011; DRAAF Occitanie, 2022; Naulleau et al., 2022; Observatoire viticole, 2014
Greece	Thessaloniki	39 000	16	400	920	Cereals and vineyards	13 600	1 300	Loam Medium to deep soil	Antonopoulos and Antonopoulos, 2017; Papastylianou et al., 2021
Spain	Ebro valley	85 500	13-16	300-450 vs. 800 (central, mountaino us areas)	1 000	Mainly cereals in the rainfed areas and livestock	14 900	-	Calcareous, with fine-grained sediments Medium soil depth	Badía et al., 2011; Cuadrat, 1999; ESYRCE, 2020; Herrero and Snyder, 1997

197 Table 2. Main characteristics of the case studies in terms of climate, agricultural systems, and soils.

198 PET: Potential evapotranspiration

199

200 2.3. Diagnosis of current agricultural and cropping systems

The objective of this step was to analyze the current cropping and farming systems, identify the main systems and select the ones to be included in the co-design step. Methods for the diagnosis differed among the case studies and depended on certain conditions: (1) availability of secondary data and/or national statistics, and (2) accessibility to farmers and other stakeholders (this part of the work was performed during the lock-downs due to the Covid-19 crisis). For the Algerian and French case studies, previous farm typologies were mobilized to

207 characterize the current agricultural systems. In Algeria, we used a diagnosis of the Setif area

208 performed in 2014 and actualized in 2018 (Benniou et al., 2014; Lupinko, 2018). In France, we

used a diagnosis of a watershed (45 km², 1,200 ha of grapevines) located north of the town of

210 Beziers, where 26 winegrowers were surveyed to build a farm typology leading to four main

211 farm types (Hossard et al., 2022).

212 For the Greek and Spanish case studies, data from national statistics and expert knowledge were

used to identify the main agricultural systems for SWOT analysis and co-design. We should

214 note that the definition of main cropping systems (the main rotation/crop for locally predominant

215 farm types) was presented, discussed, and updated, when necessary, all with stakeholder

216 participation in the first step of the co-design workshop.

217

218 2.4. SWOT construction and analysis

219 To analyze the context and the internal and external forces driving the agricultural systems in

220 each case study, we built a SWOT matrix in collaboration with local stakeholders. The SWOT

221 was built on a unique cropping system in France and on different types of agricultural systems in

Algeria, Spain, and Greece. In Greece, a general SWOT was built on the regional agriculture and

then specifically adjusted for vineyard or cereal-based systems. For the sake of clarity, we only

present the SWOT elements related to the cropping systems for which diversified alternativeswere co-designed.

The SWOT approach facilitates the strategic analysis through a comprehensive diagnosis of the

226

227 entire system, including external and internal factors, and leads to the development of the SWOT 228 matrix. This matrix provides an overview of the opportunities and threats presented by the 229 internal and external environment of the system (Lambarraa-Lehnhardt and Lmouden, 2022; 230 Nazari et al., 2018). This list of factors can be used to describe the current (corresponding to the 231 SW sections of the framework) and possibly future (OT) trends of both internal and external 232 environments participating in the shape and content of the studied system (Yavuz and Baycan, 233 2013). The SWOT analysis thus allowed us to conduct a situational evaluation (Wickramasinghe 234 and Takano, 2009) 235 Based on the presentation and discussion of the main agricultural systems, a SWOT was built

236 during the workshop with all stakeholders (Table 1). The identification of the elements of the

237 four quadrants was first realized by each participant individually for all case studies except

238 Spain, where it was directly performed by groups of two or three stakeholders. In all case studies

except Spain, this individual work was followed by small, one-to-one discussion groups which

240 produced an internal, initial ranking of all elements. In all case studies, the elements were

241 combined in a common SWOT matrix, which was then collectively discussed.

242 After the workshops, all factors from the SWOT matrixes were analyzed using the PESTLE

243 framework (Srdjevic et al., 2012) to highlight the main themes that were spotted in each case

study, with the objective of comparing the situations in the different case studies. PESTLE

245 considers Political, Economic, Social, Technological, Legal, and Environmental classes to

- 246 categorize sets of factors and facilitate their analysis and comparison. Note that a unique factor
- 247 could correspond to more than one element of the PESTLE framework. To facilitate the
- 248 comparison and analysis of the diversity of factors (Supp Mat 1A), we inductively built a
- 249 classification according to their main themes. 13 specific themes (i.e., specific to one PESTLE

250 class) were identified: Infrastructures and Political choices (for Political factors); Credit,

251 Diversification of activities, Investment, Market, Productivity and Financial resources (for

252 Economic factors); Social resources (for Social factors); Technological resources (for

253 Technological resources); Regulations (for Legal resources); Climate change and Environmental

254 resources (for Environmental factors). Themes, crossing PESTLE classes, concerned: Collective

255 organization (Economic, Social, and/or Technological), Infrastructures (Political and

256 Technological), Investments (Economic and Technological), Labor (Economic, Social, and/or

257 Technological), Resources (Economic, Social, Technological, and/or Environmental), and

258 Subsidies (Economic and Legal). The PESTLE framework has been used in the business and

259 management sectors to monitor the macro-environmental factors that have an impact on the

260 studied system environment (Widya Yudha et al., 2018).

261 2.5. Co-design of diversified systems

262 The co-design of diversified systems was conducted with local stakeholders after building the 263 SWOT matrix. While project researchers encouraged stakeholders to link the new systems co-264 designed with the different part of the SWOT (e.g., reducing a weakness, facing a threat), this was often not explicitly done. Those links were reframed by the research team when analyzing 265 266 the results of the workshops. The co-designing took place in two steps. First, each participant 267 was asked to propose diversification options that he/she had tested him/herself (successfully or 268 not) or heard/thought about. Second, there was a collective discussion where some of the previously cited options were selected to construct a minimum of three alternative systems. The 269 270 discussion was organized as follows. First, the researchers recalled the different options cited. 271 Second, stakeholders were asked to choose the ones they evaluated as the most promising, either 272 alone or in combination. For each of these choices, stakeholders were asked for details of the 273 system, e.g., crop sequence composition for cereal-based systems, and if this system would be 274 imaginable for all or specific farm types. The level of detail (i.e., how far the system was

275 described in terms of its management practices, e.g., tillage, fertilization, sowing) of each system

276 varied among case studies, depending on the participants and their proposals.

277 Diversification options were analyzed according to the intensity of changes they involve.

278 Intensity was assessed according to the Efficiency-Substitution-Redesign framework of Hill and

279 MacRae (1996). We considered that alternative systems would be classified in the "efficiency"

280 class if they were limited to resources optimization (e.g., light), in the "substitution" class if they

did not change the overall crop management (e.g., replacing one crop by another, in case of

282 "similar" crop, i.e., replacing a cereal by another), and in the "redesign" class if they

significantly changed management (e.g., introducing new crops with other management (e.g.,

legumes, forage crops), extending crop sequences for cereal-based systems, replacing wines by

other crops for vineyard system).

286 3. Results

287 3.1. Description of the current agricultural systems

288 For cereal-based systems, the reference rotation was a 2-year rotation of winter wheat (Triticum

289 *durum* in Algeria and Greece, *Triticum aestivum* in Spain)-winter barley (*Hordeum vulgare* L),

290 in the three case studies (Algeria, Greece, and Spain). Therefore, the main crops were a unique

botanical family (*Poaceae*), cultivated for grain production. These crops were mostly rainfed,

292 with supplementary irrigation if needed and available—which might not be the case every

293 year—in Spain and for one farm type in Algeria that was located in the driest area.

In Algeria, this 2-year rotation was typical for two out of the three farm types: mixed farms with

295 ovine and bovine livestock, located in dry areas (250 mm rainfall per year); and mixed farms

with only ovine livestock, located in wetter areas (417 mm rainfall per year). Stakeholders

297 decided to focus on those two farm types because they are the most at risk due to their size

(small and medium farms, 5 to 10 ha). The third farm type involves larger areas (50 ha), a larger

workforce and more capital.

300 In Spain, the 2-year rotation was predominant in areas receiving about 300-400 mm of rainfall

301 and having 900-1000 mm potential evapotranspiration per year. This rotation is typical for mixed

302 farms with swine production that requires land for slurry management. These farms use intensive

303 tillage practices, mineral nitrogen fertilization, and irrigation if possible (water is often

304 unavailable during summers). This was one of the systems and farm types chosen by

305 stakeholders for co-design.

306 In Greece, the 2-year rotation was predominant in cereal-based farms with dry conditions. The

307 farmers used conventional tillage and both crops were sown during autumn as winter crops. The

308 system was based on using fertilizers with N and P, and herbicides. Normally the farmers did not

309 use other pesticides because pest damages did not significantly reduce grain yield.

310 For vineyard systems in the two case studies (France and Greece), the reference was cultivating

311 vines only, using tillage (and some herbicides) in the rows to reduce weed pressure, leading to

312 bare soil most of the time. Typical vineyards were in areas subject to low rainfall averages: 600

313 mm per year in the French case and 450 mm in the Greek study. In France, this system was

314 typical of farms selling their product to cooperative wineries, employing relatively intensive

315 practices to obtain yields close to the maximum authorized by their label (Protected Geographic

316 Information in particular) (Naulleau et al., 2022). This farm type was predominant (65% of

317 cultivated areas) in the region, mostly rainfed (Hossard et al., 2022). Stakeholders drew on this

farm type for designing diversification options. In Greece, the farms were rainfed. Some of themwere situated on marginal soils and in hilly areas.

320

321 3.2. SWOT analyses

322 Overall, the profiles of the SWOT analyses differed among the case studies and types of

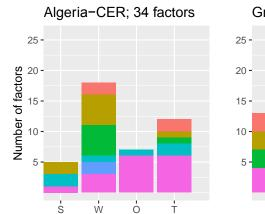
323 production (Figure 3). However, all the profiles ranked economic factors first when considering

324 factors for the entire SWOT matrix. The economic factors were particularly predominant in the

325 French vineyard case study, where they represented half of the total factors. For the two Greek

326 case studies, social and technological factors were almost as numerous as the economic ones. For
327 Algeria, environmental factors were as numerous as the economic ones. For Spain, the number
328 of social, and technological factors was close to the economic one.

329



Greece-VIN; 40 factors

0

Ŵ

÷

25 -

20

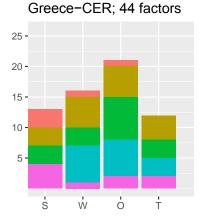
15

10

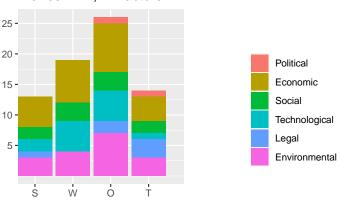
5

ŝ

Number of factors







Spain-CER; 20 factors

25 -

20 -

15 -

10.

5

ś

Ŵ

ΰ

÷

330

Figure 3. Number of factors for the SWOT/PESTLE analysis for the five case studies. The total
number of SWOT factors is indicated in the title of each case study; note that a unique SWOT
factor could belong to more than one class of PESTLE. The scores were obtained by counting
the number of elements in each PESTLE class, according to the different SWOT classes. SWOT:
Strengths, Weaknesses, Opportunities and Threats; CER: Cereal-based system; VIN: Vineyardbased system.

337 *Cereal-based systems*

338 For cereal-based systems, local stakeholders in Greece expressed greater optimism regarding the

339 considered agriculture compared to stakeholders in Spain or Algeria. In Greece, strengths and

opportunities accounted for 56% of the total, whereas in Spain and Algeria, they representedonly 40% and 33% respectively.

342 In Algeria, main strengths were related to economic and technological factors. But in Greece, the

343 strengths were environmental, political, economic, and social, and in Spain they were mainly

344 economic and environmental (Figure 3). While most categories of strengths were specific to one

345 case study (Supp Mat 1B), some were common to the three case studies (Table 3). They

346 addressed strengths (1) on infrastructures, resulting from political choices and allowing

347 technological development, e.g., agri-food companies or capacities for seed storage or

348 commercialization, and (2) on resources, either economic (e.g., high quality product for domestic

349 market), social (well-educated agricultural population), technological (e.g., organic fertilizers),

350 or environmental (e.g., livestock integration, natural resources richness).

351 Opportunities in Algeria predominantly revolved around environmental aspects, particularly the

352 potential to grow new crops, improve yield and quality, and ultimately improve food (grain) and

353 feed (forage) quality through diversification. For Greek cereal-based systems, opportunities were

354 economic, social, and technological. Economic opportunities were linked to the region's

355 dynamic nature, characterized by new investments, emerging companies, and a growing tourism

356 sector. Social opportunities were related to increasing skills associated with training, the arrival

357 of a younger generation, and the emergence of cooperation networks in rural areas.

358 Technological opportunities were related to the development of agri-food technology and

359 training opportunities for agricultural technologies. Little opportunity was identified in Spain,

360 except for the opportunity of diversifying cropping systems, which seems to be linked with its

361 strong water deficit. Opportunities common to the three case studies focused on economic,

362 social, and environmental resources (Table 3). Interestingly, we can observe some correlation

363 between opportunity levels claimed by local stakeholders, and water deficit, where foreseen

364 opportunities decline as the local climate becomes drier.

365 In terms of weaknesses, most of the factors were related to economic and social issues in 366 Algeria, economic and technological concerns in Greece, and economic and environmental 367 factors in Spain. Although most categories of weaknesses were case-study specific (Supp Mat 368 1B), common ones related to labor and market (case studies in Algeria and Spain), and to 369 resources (all three case studies). The labor category concerned both economic and social 370 weaknesses, and were based on the difficulty for young people to pursue a farming career 371 (Spain), or the difficulty to find workers for diversification species (i.e., market gardening in 372 Algeria). For market (all economic factors), weaknesses addressed production costs (Spain) or 373 the state-guaranteed price of wheat (Algeria). Resources included economic (e.g., small and 374 fragmented farms in Algeria and Greece), social (e.g., lack of knowledge on production 375 techniques in Algeria, low entrepreneurial skills in Greece), technological (e.g., missing 376 information on soil and crop in Algeria, weak technology transfer in Greece), and environmental 377 (e.g., exposure to pests and diseases in Spain, water issues in Algeria) weaknesses (Table 3). 378 In terms of principal threats, Algerian stakeholders identified the environment, economics, and 379 technology. In Greece they identified economic, social, and technological threats, and in Spain 380 they were environmental and legal. Most threats concerned categories of factors common to two 381 or the three case studies. Common threats to the Algerian and Spanish case studies related to 382 climate change (environmental issue), political choices in political, economic and legal 383 categories (e.g., orientation of subsidies in Algeria, controls and standards in Spain), and 384 regulations (i.e., legal factors concerning nitrogen fertilization regulation in Spain, the instability 385 of regulations in Algeria). Two categories were common to the three case studies: market (all 386 economic factors), and resources (social, technological and environmental factors). Market 387 threats concerned the volatility of prices (Spain), high input prices in Algeria, and the current 388 global crisis in Greece.

389 Table 3. Common themes for the cereal case studies resulting from the SWOT analysis. P: Political, Ec: Economic, S: Social, T: Technological, L:

Theme	Р	Ec		S	Т	L	En	Case studies (nb)	Exemples of factor
Strengths									
Infrastructures	3				2			DZ (1); ES (1); GR (3)	Infrastructures for commercialization, seed storage, well developed facilities
Resources			3	4	1		7	DZ (2); ES (3); GR (7)	Livestock integration, resilient systems, rich natural resources, well-educated agricultural population
Weaknesses									
Labor			2	2				DZ (1); ES (1)	Difficult for young farmers to take over farms, labor availability issues especially in case of diversification with market gardening
Market			3					DZ (2); ES (1)	Very large price (set by the State) of some species, production costs
Resources			3	2	4		4	DZ (5); ES (2); GR (5)	High exposure to pest and diseases due to low diversity of species, difficulties due to small farm size and low level of knowledge on production techniques, water availability issues, weak technology transfer, young generation not interested by agriculture
Opportunities									
Resources				4	5		6	DZ (5); ES (1); GR (4)	Enhance the nutritional value for the livestock, preserve natural resources, young generation highly skilled in information technology, water saving thanks to new crops
Threats									1
Climate change							2	DZ (1); ES (1)	Impact of climate change on crops
Market			3					DZ (1); ES (1); GR (1)	Economic pressure from debt and volatile market prices, recession, high prices of inputs
Political choice	2		1			1		DZ (1); ES (1)	Controls and standards decided by states and European Union, orientation of subsidies to specific crop
Regulations						2		DZ (1); ES (1)	Nitrogen regulation, instability of regulations
Resources				4	5		9	DZ (6); ES (3); GR (4)	High age of farmers, herbicide resistance, pressure on biodiversity, loss of farm autonomy

390 Legal, En: Environmental, nb: number of occurrences in each case study; DZ: Algeria; ES: Spain; GR: Greece.

391 Vineyard systems

392 Both the French and the Greek case studies considered more strengths and opportunities than 393 weaknesses and threats (51% and 55% positive factors in France and Greece, respectively; 394 Figure 3). According to the stakeholders, the vineyard system presented mainly economic 395 strengths in France, and political, economic, social and environmental strengths in Greece. Most 396 categories of strengths were specific to one case study (Supp Mat 1C). Common categories 397 related to market (economic factors), and resources (economic, social technological, and 398 environmental factors) (Table 4). Market strengths related to marketing through labels and the 399 type of container (France), and to the dynamism of agro-food companies (Greece). Resources 400 involved soil quality, diversity of varieties, and willingness to act in France, and appropriate 401 climate and educated agricultural population in Greece. 402 Stakeholders identified mainly economic, social and environmental opportunities in the French 403 case study, whereas Greek stakeholders noted technological and environmental opportunities as 404 well as the economic ones. Common opportunities related to Collective organization (economic, 405 social and technological factors), Market (economic factors), and Resources (economic, social, 406 technological and environmental) categories (Table 4). Opportunities for collective organization 407 related to the possibility for farmers to move to more dynamic cooperatives (France), and to 408 improved cooperation networks (Greece). All market opportunities were related to the different 409 labels (organic, Protected) in the two case studies. Opportunities in the Resources' category 410 included changing practices towards lower pesticide uses (e.g., resistant varieties, biocontrol, 411 decision making tools) in France, and to the increasing skills, especially for young people, in 412 communication, technology and innovation in Greece. 413 Most of the weaknesses identified in both vineyard case studies were economic and

414 technological. They related to the categories Labor (economic, social and technological factors),

415 Market (economic factors), and Resources (economic, social, technological and environmental

416 factors). Labor weakness concerned the too large area per worker in France (constituting also a

417 social weakness), and the low research capacity of agro-food companies in Greece (impacting 418 technological innovation). Market weaknesses concerned the strength on label, but with another 419 angle, i.e., the dominance of a specific label could expose farmers (France); in Greece it concerned the type of targeted markets, i.e., the domestic market, which was fragilized with the 420 421 recession. Weaknesses belonging to the Resources category concerned the high pesticide use, 422 with low alternatives in France, and the low entrepreneurial skills and knowledge of farmers in 423 Greece. 424 The first threat identified in the two vineyard case studies was economic, followed by legal, 425 social and environmental in France, and social technological, and environmental in Greece. 426 Common threats were related to the Market (economic factors) and Resources (social, 427 technological and environmental factors) categories (Table 4). Market threats concerned the 428 increasing label requirements and the difficulty to build a market for resistant wine varieties (i.e.,

429 with a different taste) in France, and the general economic context linked to the recession in

430 Greece. Threats on resources included water management in France, and the risk of pollution and

431 impacts on biodiversity in Greece.

433 Table 4. Common themes for the vineyard case studies resulting from the SWOT analysis. P: Political, Ec: Economic, S: Social, T: Technological, L:

Theme	P Ec S T L	En Case studies (nb)	Exemples of factor
Strengths			
Market	4	FR (3); GR (1)	Labels, bulk sales, small agro-food companies but flexible and dynamic
Resources	1 5 1	5 FR (4); GR (5)	Soil quality, diversity of varieties, willingness to act, appropriate climate, well-educated agricultural population
Weaknesses			
Labor	2 1 1	FR (1); GR (1)	Too large farm area per worker, low proportion of research personnel in agro-food companies
Market	3	FR (2); GR (1)	Labels, bulk sales, traditional products for domestic market
Resources	2 2 8	4 FR (6); GR (5)	Soil types, high pesticide use with few alternatives, low entrepreneurial skills and low knowledge about innovation, young generation not interested by agriculture
Opportunities			
Collective organization	1 4 2	FR (2); GR (2)	Move to dynamic winery, improved cooperation networks in rural areas
Market	6	FR (5); GR (1)	Labels and their associated market dynamics
Resources	2 5 9	6 FR (7); GR (5)	Changing practices for lower pesticide use (biocontrol, resistant varieties, tool), young generation highly skilled in information technology, increasingly rapid development of agro-food technology
Threats			
Market	5	FR (4); GR (1)	Increasing label requirements, economy seriously affected by the economic and debt crisis
Resources	3 3	4 FR (3); GR (4)	Water management (competition with other uses), risk of increasing environmental pollution due to the increase in tourism and agriculture activities, pressure on biodiversity

434 Legal, En: Environmental, nb: number of occurrences in each case study; FR: France; GR: Greece.

435

436 3.3. Cropping system diversification options

All options for diversification designed by the local stakeholders focused on plot scale, and some
of them could have implications at the farm scale (e.g., if it involved changing work organization
because of a different crop calendar, or required new machines, extra-labor, or integrated organic
sources from livestock production). Most diversification options were related to substitution
strategy and redesign (Table 5).

442 For the vineyard case studies, most options related to the management of the inter-rows and to a 443 lesser extent the management of the vines themselves. Of the eight options designed, three were 444 common to both case studies: animal grazing (substitution option if livestock is not owned by the 445 winegrower); cover-cropping with sown varieties (substitution) of *Poaceae* such as barley 446 (Hordeum vulgare L.) or triticale (Triticosecale Wittm.) or legumes such as pea (Pisum sativum 447 L.) or faba bean (Vicia faba L.) for the inter-row management; and changing vine varieties (more 448 local varieties in Greece, more resistant or juice varieties in France) (redesign). Note that 449 changing varieties would have implications at the farm scale, possibly affecting the work 450 calendar and wine composition. Two options were designed only by the Greek stakeholders: 451 cover cropping with spontaneous vegetation in the inter-row (substitution) and cropping in the 452 inter-row with aromatic or medicinal plants (redesign). The three options designed uniquely by 453 French stakeholders involved technological development with the installation of photovoltaic 454 panels above the vines (efficiency), tree planting as in agroforestry systems (redesign), and 455 developing other crops such as those for market gardening, aromatic and medicinal plants, or 456 cereals (redesign), although feasibility depended on water availability.

458 Table 5. Initial systems and co-designed type of diversification for the five case studies

Case study	Initial system	Type of diversification	Other changes	ESR
Algeria-CER	2-year rotation	Replacing 1 crop in the rotation	NA	S/R*
		3-year rotation by adding 1 and/or replacing barley by another crop		R
		Intercropping (1 species)		S
Greece-CER	2-year rotation	2-year rotation by adding 1 new crop in the rotation	Tillage, fertilization	R
		Intercropping (several species)		S
Spain-CER	2-year rotation	4-year rotation by adding 1 and/or replacing barley by another crop	Tillage, fertilization, crop protection	R
Greece-VIN	Vines only	Cover cropping (spontaneous)	NA	S
		Cover cropping (sowing, several species)		S
		Cropping in the inter-rows		R
		Animal grazing in the inter-rows		S
		Changing grape varieties (local)		R
France-VIN	Vines only	Tree planting	NA	R
		Animal grazing in the inter-rows		S
		Changing grape varieties (resistant or juice)		R
		Cover cropping (sowing, several species)		S
		Changing to other crops (several species)		R
		Photovoltaic production		Е

459 CER: cereal-based system, VIN: vineyard system, NA: no information, ESR: Efficiency-Substitution-Redesign framework; E: Efficiency; S:

460 Substitution; R: Redesign; * S in case of replacing one cereal by another or R in case of replacing one cereal by a legume

462 For cereal-based systems, two main options were designed by stakeholders: changing the 463 rotation in the three case studies and intercropping (growing two crops together) in two case 464 studies. Several species were suggested for intercropping, mostly Poaceae, legumes (e.g., pea, 465 faba bean) or a mixture of both, in Greece and in Algeria. In Spain, this option was mentioned, 466 but considered unfeasible in terms of water availability. Changes in rotation involved replacing 467 one crop with another crop or crop mixture or extending the rotation by adding one or more 468 crops (Table 6). Two to five alternative rotations were designed by stakeholders, depending on 469 the case study (Table 6), with one (Spain) to four (Algeria) rotations including legumes (pea in 470 all case studies, chickpea in Algeria only, vetch as an intercropping species in Greece only). The 471 introduction of leguminous species in the rotations varied among the case studies: replacing 472 barley in Algeria and Spain, mixed with winter barley in Algeria and Greece. Rapeseed was also 473 an option to change the rotation in Greece and Spain: in Greece, it was introduced between the 474 two main crops (wheat and barley); in Spain, rapeseed replaced barley. Market gardening was 475 designed as replacing winter barley in the Algerian case study, this option was only feasible for 476 the farm type with access to irrigation.

477

478 Table 6. Co-designed changes in rotation in the three cereal-based case studies

Case study	Initial rotation*	New rotations*			
Algeria-CER	Wheat- barley	Wheat- chickpea			
		Wheat- pea- chickpea			
		Wheat- barley- pea			
		Wheat- barley/ pea intercropping			
		Wheat- market gardening			
Greece-CER	Wheat- barley	Wheat- rapeseed- barley			
		Wheat- pea- barley			
		Wheat- barley/common vetch intercropping- barley			
Spain-CER	Wheat- barley	Wheat- pea- wheat- barley			
		Wheat- rapeseed- wheat- barley			
*All rotations include winter-type cultivars only (except for market gardening) for grain production; Durum wheat for Algeria and Greece, Aestivum wheat for Spain.					

481 482

479 480

484 3.4. Linking SWOT/PESTLE analysis with diversification options

485 In the Algerian case study, the addition of legumes and reduced N fertilization could enhance the 486 national value of fodder, make better use of water (opportunity), and respond to the threat of 487 increased mineral N and herbicide prices (Supp Mat A1, last column). However, the way to 488 overcome identified weakness regarding the difficulty of finding workers for legumes was not 489 addressed by the stakeholders, neither the high prices of inputs for legumes (identified as a 490 threat). Surprisingly, stakeholders proposed diversifying crop rotations, despite the current 491 political context pushing for wheat. In addition, market gardening, envisioned in Algeria, may be 492 problematic because of the species' water requirements and the lack of workers. Diversifying the 493 rotation could help to increase yield, thanks to the break crop effect. 494 For Greece (both systems), growing legumes, as well as other diversification options, could take 495 advantage of the rising demand for diversified products and reduce the threat of increasing 496 pollution due to agricultural activities. Rapeseed did not seem to be an appropriate response to 497 any weakness or threat identified by stakeholders. Most other weaknesses were not addressed by 498 the diversification options designed by stakeholders (Supp Mat 1A), which could even worsen 499 some issues. 500 In the Spanish case study, the option to introduce legumes and oilseeds would diversify the 501 cropping system, address weaknesses of the cereal rotation, and support pest control and 502 herbicide resistance, especially for rapeseed (i.e., there are more active ingredients available). It

503 could also help with nitrogen legislation. Legume introduction coupled with reduced N

504 fertilization at the cropping system scale, along with a shift in N fertilization to mainly pig slurry

505 (instead of synthetic) and reduced tillage, could decrease production costs and help facing the

506 volatile market prices. The feasibility of this system, with regards to possible evolutions of the

507 Nitrogen regulation, was not discussed by stakeholders. In addition, it is unclear how these

508 systems would address other threats (e.g., aging of farmers, difficulty for young to take over

509 farms, land competition).

510 For the French vineyard case study, intercropping would not help increase yield (production 511 lower than the objectives was seen as a weakness), but it would help to reduce herbicide use 512 (weakness) and thus help adapting to changing pesticide regulations, including a glyphosate ban 513 (threat). This would however require extra work, a topic already identified as a weakness in the 514 current system. Introducing resistant varieties would (partly) solve the weaknesses and threats 515 regarding pesticide uses (which are mainly fungicides), and increasing demands for labelling. 516 One option designed for vineyard systems was livestock grazing, which could reduce the use of 517 herbicide or mechanical weeding in the winter, and promote cooperation among farmers. In the 518 French case study, it could help with the questions regarding herbicide use and legislation. For 519 the Greek case study, it could contribute to a more dynamic image of farm work for young 520 people (weakness of low attractiveness), improve synergy among farmers (opportunity), and at 521 the same time help reduce environmental pollution (threat).

522

523 4. Discussion

524 4.1. Diversified systems to face current and future local challenges?

Although the results of the SWOT/PESTLE analyses indicate that the environmental, social and political contexts mainly differed between case studies, co-designed diversification options were relatively similar. Therefore, our initial hypothesis was not supported. For cereal-based cropping

528 systems, alternatives relied on relatively well-known levers for diversification, namely

529 intercropping (synchronic in Algeria and Greece) and modifying crop rotations. However, those

530 levers may be (relatively) new for stakeholders, especially for farmers who have not tested them

531 yet. Moreover, the fundamental knowledge on the biological objects behind these levers needs to

be contextualized to their specific situations (Toffolini et al., 2017), i.e. translated into specific,

533 local ways of doing and effects. In this study, this could have been useful to deepen the analysis

534 of these levers, by providing for instance their agronomic advantages and limits, using

535 indicators, on these specific situations. Indeed, Périnelle et al. (2022) showed that alternative

systems may be diverse according to the diversity of farms, even being part of the same region.
In our study, co-designing according to (farm-) specific sets of situations and priorities could
have led to a larger diversity of options. These two studies (Périnelle et al., 2022; Toffolini et al.,
2017) also highlighted that current systems mostly do not mobilize those levers, and that
although their fundamental functioning is well known, those options appeared new to the
stakeholders, making such co-design studies important to the collective reflections on future,
locally adapted, systems.

543

544 Crop diversification was seen as an opportunity in all case studies. Environmental benefits of the 545 co-designed options are well known. For instance, intercrops in non-row crops can reduce water 546 erosion (Battany and Grismer, 2000), and if composed of legume species, they can reduce the 547 need for nitrogen fertilization (Bedoussac et al., 2015; Jensen et al., 2020). However, while 548 diversification reduces environmental impacts in long term experiments, it can however result in 549 lower and/or more variable yields (Colnenne-David et al., 2017). Consequently, there is a 550 potential trade-off between yield and environmental preservation, e.g., biodiversity (Kremen and 551 Miles, 2012). For instance, in semi-arid environments, cover crops can compete for water and 552 often reduce yields of subsequent crops (Nielsen and Vigil, 2005). For legumes, Cernay et al. 553 (2015) showed that yields were more variable than non-legumes. These lower productivities 554 could cause issues with regards to food security, unless the production at the cropping system 555 scale would compensate for these losses. Overall, the ecological-economic trade-offs are highly 556 dependent on context, and the short-term costs for farmers could be too high with regards to the 557 longer-term ecological benefits potentially leading to higher and less variable yields (Rosa-558 Schleich et al., 2019). This outlines the need to assess, locally, the performances of the co-559 designed systems.

561 The co-designed options were mostly related to substitution and redesign. Jeuffroy et al. (2022) 562 proposed four axes to analyze workshops and their outputs, including the level of exploration, 563 and the ways creativity is stimulated. In terms of exploration, the type of options co-designed 564 was similar among case studies. However, the number of options, and their level of detail, 565 differed among case studies. This could be linked with the output needed by local researchers for 566 the following step. For example, modelling in the Spanish case study required specific inputs 567 (e.g., details on fertilization, tillage), which is known to limit exploration (e.g., Delmotte et al., 568 2017). This could be also linked to the local Spanish context, where disruptive diversification 569 strategies might be commercially unfeasible due to lack of market or machinery requirements. 570 For instance, in intercropping for grain production, it might be difficult to have control products 571 authorized for two species at a time that can even differ in their phenological stage. These 572 difficulties could have pushed Spanish stakeholders to focus more on crop management 573 practices. Deeper exploration was performed in vineyard systems, especially in the French case 574 study. This could be related to the larger economic margin (as compared to cereals), which could 575 allow experimenting with less "pragmatic" management options. This could also be related to 576 the relatively large percentage of researchers, whose diverse points of views stimulated 577 exploration (as highlighted by Vourc'h et al., 2018). However, this may have biased the 578 outcomes of the participatory processes, as it prevented us from highlighting ideas, knowledge, 579 and experiences of the primary users of co-designed systems, which is considered key by Groot 580 Koerkamp and Bos (2008). This over-representation of researchers in the two vineyard systems' 581 case study was not intentional, but due to last minute withdrawal from participation by other 582 types of actors. It could be linked with the existing work relationships between researchers and 583 local stakeholders, which differed between case studies, and are recognized key for successful 584 participatory projects (Ericson, 2006). In terms of stimulating creativity, as identified by Jeuffroy 585 et al. (2022), our choice of study participants was also crucial, and aimed at bringing together 586 open-minded people with different horizons and scales of action. We also stimulated creativity

587 by identifying tacit knowledge behind each alternative and encouraging the group to reflect on 588 this knowledge in order to explore new diversification options. Lastly, disruptive knowledge was 589 shared during workshops hosted by researchers and specific participants. Further knowledge 590 could have been brought by stakeholders, e.g., less water-demanding crops to adapt to climate 591 change (Olesen et al., 2011). However, typical summer crops are unfeasible without irrigation 592 water, and current crops, such as barley, are climate-resilient alternatives and are often cultivated 593 in severe water-stress conditions (UnNisa et al., 2022). Other options could include wheat 594 varietal mixtures aimed at increasing water-use efficiency (Adu-Gyamfi et al., 2015).

595

596 4.2. Originalities and limitations of the method and co-designed systems

597 We did not include olives in the list of main Mediterranean cropping systems. As a perennial

598 crop, diversifying olives orchards could be inspired by options designed for vineyards, although

trees provide different specificities (shading, rooting system, harvest periods). In Southern

600 France, De Lange et al. (2023) identified three main types of diversified systems by local

farmers: 1) combining olive trees with fruit trees (fig, peach, or apple trees) in the same rows,

602 either by replacing olive trees with fruit trees (new plantation) or by planting fruit trees in-

between existing olive trees (existing plantation); 2) cropping in the inter-row (market gardening,

604 medicinal plants); and 3) adding livestock for grazing. Note that the two last options were also

605 designed by local stakeholders as alternative options for vineyard systems.

606 The SWOT analyses we performed with stakeholders helped to clarify the context in which

alternative systems were co-designed, i.e., the baseline situation. Combining SWOT and

608 PESTLE frameworks allowed us to build an understanding on the current realities of all case

studies (as highlighted by Nazari et al., 2018). A few studies combined SWOT and PESTLE

610 frameworks on a diversity of topics, e.g., fossil fuel energy industry (Widya Yudha et al., 2018),

- 611 irrigation water management (Nazari et al., 2018), policy planning (Parra-López et al., 2021) or
- 612 autonomous vehicles for weed treatments (Tran et al., 2023). As far as we know, this is the first

613 work combining these two frameworks with a participatory design approach. Our objectives, 614 with these two frameworks, was twofold. First, we aimed to build, with stakeholders (mobilizing 615 SWOT only), a comprehensive overview of the context of each case study. Second, we aimed, to 616 compare the contexts between the case studies with the combination of the two frameworks. We 617 reached these two objectives. Among the studies mobilizing SWOT and PESTLE, a few used 618 participatory methods. For instance, Parra-López et al. (2021) identified PESTLE issues in the 619 literature, which was reviewed by six experts (one of each domain); this was followed by the 620 construction of SWOT by focus groups with larger participation, and the common factors were 621 merged. Tran et al. (2023), as we did, divided the SWOT factors according to the PESTLE 622 categories. They built it according to literature, and then discussed it with 10 experts. In addition, 623 Tran et al. (2023) prioritized the factors in further steps. Prioritizing could have been helpful in 624 our study. Indeed, when designing alternative systems, stakeholders rarely referred to elements 625 of the SWOT matrices, even though facilitators tried to encourage it. We hypothesized that 626 combining the analysis of environmental, social and political contexts (i.e., SWOT analysis) and 627 the co-design approach on a unique workshop would be sufficient for stakeholders to design new systems according to their specific, multidimensional context, which appeared to be false. To 628 629 reach this objective, which can help to codesign *ad hoc*, local systems, one option could be to 630 identify, with the stakeholders, the most important factors (as Tran et al. (2023)), with the risk of 631 losing key information of the whole context. Another option would have been to classify the 632 SWOT factors in the PESTLE with the stakeholders, or with experts, and then have it validated 633 by participants, in another workshop. Given that, in most case studies, participants were not 634 familiar with participatory approach, building SWOT and/or PESTLE on literature, as Parra-635 López et al. (2021) and Tran et al. (2023), could have lowered their implication. Last, one 636 difficulty that appeared in our study was the difficult distinction between internal (S-strengths and W-weaknesses) and external (O-opportunities and T-threats) of the SWOT analysis. In some 637 638 cases, stakeholders analyzed factors as current (O and W) and future (O-T) factors (Supp Mat

639 1A). This difficulty could have been overcome by an extensive review of all factors, with 640 stakeholders, after a verification by the researchers. Those limitations would advocate longer 641 participatory process, involving more than a unique workshop. Another limitation of the results 642 of our study concerns potential biases linked to participants, particularly their limited number in 643 almost all case studies, as well as their limited diversity, although those characteristics are 644 common in design workshops (e.g., Jeuffroy et al., 2022).

645 One original aspect of our approach was to include SWOT analyses in the co-design process as a 646 baseline, placing the agricultural systems in their wider environment. On the first hand, Notz et 647 al. (2023) applied the DEED method (Describe, Explain, Explore, Design developed by Giller et 648 al., 2011) to co-design and assess diversification of arable crops with legumes. The diagnosis 649 phase (construction of the baseline)) of their approach focused on determining the current 650 challenges faced by agricultural systems, which could be described as weaknesses (e.g., high 651 dependence on mineral fertilizers, high fertilizer use) in the SWOT analysis. The DEED 652 approach allows loops (Falconnier et al., 2017), which were not applied in Notz et al. (2023) 653 who indicate that they continue to work on their case study to foster learning. The work should 654 also continue for our study. Indeed, as noted by Notz et al. (2023), participatory redesign can 655 support the transition and should be part of "a process of close stakeholders interactions" (Notz 656 et al., 2023), with learning, peer-networking, and outlets as key elements for a successful 657 transition (Mawois et al., 2019). On the other hand, Périnelle et al. (2021) used on-farm 658 innovation tracking (Salembier et al., 2016) as a baseline for co-design with stakeholders. 659 Identifying such local systems, already realized by some farmers, can help to design options both 660 innovative and feasible (i.e., already practiced). Indeed, recent studies highlighted the role of on-661 farm field experiments in supporting the emergence of new systems (Salembier et al., 2023) and 662 steering the transition by building common knowledge (Navarrete et al., 2018) through a joint exploration conducted with researchers, farmers, and other stakeholders (Lacoste et al., 2022). 663 664 As noted by Salembier et al. (2023), this emphasizes the need for combining methods to support

the design and transition process. In our study, the process was limited to co-designing new systems with stakeholders, which can be seen as a first step of such methods. In that sense, our approach allowed to build *in abstracto* prototypes (i.e., virtual solutions in real-growing solutions in Jeuffroy et al., 2022), that need to be tested and refined in the field, iteratively, using a step-by-step design process (Meynard et al., 2023). According to these authors, implementing the co-designed systems, together with their *in situ* evaluation, is essential to make it "real" by anchoring it in action, which may be a condition to transition.

672

673 5. Conclusion

674 In this study, we collaborated with local stakeholders to design diversified alternatives for 675 vineyard and cereal-based systems. The local context was analyzed through the incorporation of 676 a SWOT matrix, examined with the PESTLE framework, five case studies in four Mediterranean 677 countries. Our hypothesis was that co-designed systems would differ between case studies, according to their environmental, social and political contexts, leading to fine-tuned locally ad 678 679 *hoc* systems, responding to different types of threats and weaknesses. However, while case studies differed in terms of pedoclimatic, economic and social conditions, diversification 680 681 strategies were relatively similar in all of them. Diversifying with legumes, either as 682 intercropping or in the rotation, was an option common to almost all case studies. Most options 683 were related to substitution and redesign strategy. Those options would primarily respond to 684 environmental and economic threats and to a lesser extent, social issues; they would tackle only 685 a small part of all identified issues. Some options could be seen as adaptations to climate change 686 but might not be sufficient to face future climate conditions, which may require redesign to 687 tackle all local issues in a systemic way. To reach this objective, our method could be improved 688 by carrying out, with stakeholders, the PESTLE analysis to increase the depth of the systemic 689 context analysis. Considering explicitly the context could help to co-design ad hoc system, and

690 thus to foster the transition. Next steps should consider the in-field experiment of these systems

691 with farmers to stimulate learning, while considering market possibilities.

692

- 693 Funding
- The study was developed in the framework of Biodiversify project (Boost ecosystem services
- through high Biodiversity-based Mediterranean Farming systems) from PRIMA Foundation, call
- 696 2019-Section 2, a program supported by the European Union, and funded by national agencies:
- 697 ANR for France (grant number: ANR-19-P026-0008-01), Directorate General of Scientific
- 698 Research and Technological Development (DGRSDT-MESRS_Algiers) for Algeria, General

699 Secretariat for Research and Technology of the Ministry of Development and Investments for

- 700 Greece, and the State Research Agency (aid PCI2020-112297 founded by
- 701 MCIN/AEI/10.13039/501100011033 and European Union Next Generation EU/PRTR) for
- 702 Spain. PRIMA is an Art.185 initiative supported and co-funded under Horizon 2020, the

703 European Union's Program for Research and Innovation. Daniel Plaza-Bonilla is Ramón y Cajal

- 704 fellow (RYC-2018-024536-I) co-funded by MICIN/AEI/10.13039/501100011033 and European
- 705 Social Fund. Louise Blanc was granted with a University of Lleida predoctoral contract.

706

707 Acknowledgments

We thank all stakeholders who participated to the surveys and workshops mentioned here. We

thank Ben Boswell for English reviewing and the three anonymous reviewers for their very

- 710 helpful comments. We thank also Prs. Ahcèn Kaci, Khaled Abbas and Amar Mebarkia for
- 711 participating in workshop moderation in Algeria, and the student Ms. Bensebsi Ichrak for the
- 712 participation and organization of the Algerian workshop.

713

714

715 Author's contribution

- 716 Conceptualization and methodology: L.H., F.L.L., D.P.B.; investigation: L.H., L.B., C.D., P.P.
- 717 A.M., J.L., M.L., R.T., O.K., R.M., A.R., D.P.B.; writing-original draft preparation: L.H.;
- 718 writing-review and editing: L.H., L.B., F.L.L, C.D., J.L., M.L., R.M., D.P.B.
- 719
- 720 References

ADEME, 2011. Quels changements climatiques dans le département de l'Hérault ? 40 ans 721 722 de suivi des températures et précipitations [WWW Document]. URL 723 https://occitanie.ademe.fr/sites/default/files/changements-climatiques-herault-temperatures-724 precipitations.pdf (accessed 5.31.23). 725 Adu-Gyamfi, P., Mahmood, T., Trethowan, R., Adu-Gyamfi, P., Mahmood, T., 726 Trethowan, R., 2015. Can wheat varietal mixtures buffer the impacts of water deficit? Crop 727 Pasture Sci. 66, 757–769. https://doi.org/10.1071/CP14177 728 Andrieu, N., Hossard, L., Graveline, N., Dugue, P., Guerra, P., Chirinda, N., 2021. 729 Covid-19 management by farmers and policymakers in Burkina Faso, Colombia and France: 730 Lessons for climate action. Agric. Syst. 190, 103092. https://doi.org/10.1016/j.agsy.2021.103092 731 Antonopoulos, V.Z., Antonopoulos, A.V., 2017. Daily reference evapotranspiration 732 estimates by artificial neural networks technique and empirical equations using limited input 733 climate variables. Comput. Electron. Agric. 132, 86-96. 734 https://doi.org/10.1016/j.compag.2016.11.011 735 Badía, D., Martí, C., Poch, R.M., 2011. A Soil Toposequence Characterization in the 736 Irrigable Lands – Protected Area Contact Zone of El Basal, NE-Spain. Arid Land Res. Manag. 737 25, 1–18. https://doi.org/10.1080/15324982.2010.528152 738 Battany, M.C., Grismer, M.E., 2000. Rainfall runoff and erosion in Napa Valley 739 vineyards: effects of slope, cover and surface roughness. Hydrol. Process. 14, 1289–1304. 740 https://doi.org/10.1002/(SICI)1099-1085(200005)14:7<1289::AID-HYP43>3.0.CO;2-R 741 Bedoussac, L., Journet, E.-P., Hauggaard-Nielsen, H., Naudin, C., Corre-Hellou, G., 742 Jensen, E.S., Prieur, L., Justes, E., 2015. Ecological principles underlying the increase of 743 productivity achieved by cereal-grain legume intercrops in organic farming. A review. Agron. 744 Sustain. Dev. 35, 911–935. https://doi.org/10.1007/s13593-014-0277-7 745 Benniou, R., Aubry, C., Abbes, K., 2014. Analyse des itinéraires techniques dans les 746 exploitations agricoles céréalières en milieu semi-aride de l'est algérien. Rev. Agric. 26–37. 747 Benniou, R., Brinis, L., 2006. Diversité des exploitations agricoles en région semi-aride 748 algérienne. Sci. Chang. Planétaires Sécher. 17, 399–406. https://doi.org/10.1684/sec.2006.0050 749 Bentley, A.R., Donovan, J., Sonder, K., Baudron, F., Lewis, J.M., Voss, R., Rutsaert, P., 750 Poole, N., Kamoun, S., Saunders, D.G.O., Hodson, D., Hughes, D.P., Negra, C., Ibba, M.I., 751 Snapp, S., Sida, T.S., Jaleta, M., Tesfaye, K., Becker-Reshef, I., Govaerts, B., 2022. Near- to 752 long-term measures to stabilize global wheat supplies and food security. Nat. Food 3, 483–486. 753 https://doi.org/10.1038/s43016-022-00559-y 754 Bouregaa, T., 2023. Spatiotemporal trends of reference evapotranspiration in Algeria. 755 Theor. Appl. Climatol. https://doi.org/10.1007/s00704-023-04651-6 756 Cernay, C., Ben-Ari, T., Pelzer, E., Meynard, J.-M., Makowski, D., 2015. Estimating 757 variability in grain legume yields across Europe and the Americas. Sci. Rep. 5, 11171. 758 https://doi.org/10.1038/srep11171 759 Challinor, A.J., Watson, J., Lobell, D.B., Howden, S.M., Smith, D.R., Chhetri, N., 2014. 760 A meta-analysis of crop yield under climate change and adaptation. Nat. Clim. Change 4, 287– 761 291. https://doi.org/10.1038/nclimate2153 762 Colnenne-David, C., Grandeau, G., Jeuffroy, M.-H., Dore, T., 2017. Ambitious

763 environmental and economic goals for the future of agriculture are unequally achieved by 764 innovative cropping systems. Field Crops Res. 210, 114-128. 765 https://doi.org/10.1016/j.fcr.2017.05.009 766 Cuadrat, J.M., 1999. El clima de Aragón (in Spanish). Publication No 80-13. Caja de 767 Ahorros de la Inmaculada de Aragón. Zaragoza. De Lange, R., De Tourdonnet, S., Hossard, L., 2023. Diversification des oliveraies dans 768 769 le sud de la France. Nouv. Oliv. 131, 16–23. 770 Delmotte, S., Couderc, V., Mouret, J.-C., Lopez-Ridaura, S., Barbier, J.-M., Hossard, L., 771 2017. From stakeholders narratives to modelling plausible future agricultural systems. Integrated 772 assessment of scenarios for Camargue, Southern France. Eur. J. Agron., Farming systems 773 analysis and design for sustainable intensification: new methods and assessments 82, 292–307. 774 https://doi.org/10.1016/j.eja.2016.09.009 775 DRAAF Occitanie, 2022. Recensement agricole 2020 - Premier département viticole 776 d'Occitanie. [WWW Document]. Agreste Études N°15. URL 777 https://draaf.occitanie.agriculture.gouv.fr/ra2020-herault-premier-departement-viticole-d-778 occitanie-agreste-etudes-no15-a7142.html (accessed 5.31.23). 779 Dubrovský, M., Hayes, M., Duce, P., Trnka, M., Svoboda, M., Zara, P., 2014. Multi-780 GCM projections of future drought and climate variability indicators for the Mediterranean 781 region. Reg. Environ. Change 14, 1907–1919. https://doi.org/10.1007/s10113-013-0562-z 782 Ericksen, P.J., Ingram, J.S.I., Liverman, D.M., 2009. Food security and global 783 environmental change: emerging challenges. Environ. Sci. Policy, Special Issue: Food Security 784 and Environmental Change 12, 373-377. https://doi.org/10.1016/j.envsci.2009.04.007 785 Ericson, J.A., 2006. A participatory approach to conservation in the Calakmul Biosphere 786 Reserve, Campeche, Mexico. Landsc. Urban Plan., Biosphere Reserve Management in the 787 Yucatan Peninsula of Mexico: Resources, Collaborations, and Conflicts 74, 242-266. 788 https://doi.org/10.1016/j.landurbplan.2004.09.006 ESYRCE, 2020. Encuesta de Marco de Áreas de España. Resultados de la encuesta sobre 789 790 superficies, Cataluña [WWW Document]. URL 791 https://www.mapa.gob.es/es/estadistica/temas/estadisticas-agrarias/agricultura/esyrce/ (accessed 792 6.23.23). Falconnier, G.N., Descheemaeker, K., Van Mourik, T.A., Adam, M., Sogoba, B., Giller, 793 794 K.E., 2017. Co-learning cycles to support the design of innovative farm systems in southern 795 Mali. Eur. J. Agron. 89, 61–74. https://doi.org/10.1016/j.eja.2017.06.008 796 Foley, J.A., Ramankutty, N., Brauman, K.A., Cassidy, E.S., Gerber, J.S., Johnston, M., 797 Mueller, N.D., O'Connell, C., Ray, D.K., West, P.C., Balzer, C., Bennett, E.M., Carpenter, S.R., 798 Hill, J., Monfreda, C., Polasky, S., Rockström, J., Sheehan, J., Siebert, S., Tilman, D., Zaks, 799 D.P.M., 2011. Solutions for a cultivated planet. Nature 478, 337–342. 800 https://doi.org/10.1038/nature10452 801 Giller, K.E., Tittonell, P., Rufino, M.C., van Wijk, M.T., Zingore, S., Mapfumo, P., 802 Adjei-Nsiah, S., Herrero, M., Chikowo, R., Corbeels, M., Rowe, E.C., Baijukya, F., Mwijage, 803 A., Smith, J., Yeboah, E., van der Burg, W.J., Sanogo, O.M., Misiko, M., de Ridder, N., Karanja, 804 S., Kaizzi, C., K'ungu, J., Mwale, M., Nwaga, D., Pacini, C., Vanlauwe, B., 2011. 805 Communicating complexity: Integrated assessment of trade-offs concerning soil fertility 806 management within African farming systems to support innovation and development. Agric. 807 Syst., Methods and tools for integrated assessment of sustainability of agricultural systems and 808 land use 104, 191–203. https://doi.org/10.1016/j.agsv.2010.07.002 809 Giorgi, F., Lionello, P., 2008. Climate change projections for the Mediterranean region. 810 Glob. Planet. Change, Mediterranean climate: trends, variability and change 63, 90–104. 811 https://doi.org/10.1016/j.gloplacha.2007.09.005 812 Groot Koerkamp, P.W.G., Bos, A.P., 2008. Designing complex and sustainable 813 agricultural production systems: an integrated and reflexive approach for the case of table egg 814 production in the Netherlands. NJAS Wagening. J. Life Sci. 55, 113–138.

815 https://doi.org/10.1016/S1573-5214(08)80032-2 816 Guillier, M., Cros, C., Reau, R., 2020. AUTO'N - Améliorer l'autonomie azotée des systè 817 mes de culture en Champagne crayeuse. Innov. Agron. 193-212. 818 Herrero, J., Snyder, R.L., 1997. Aridity and irrigation in Aragon, Spain. J. Arid Environ. 819 35, 535–547. https://doi.org/10.1006/jare.1996.0222 820 Hill, S.B., MacRae, R.J., 1996. Conceptual Framework for the Transition from 821 Conventional to Sustainable Agriculture. J. Sustain. Agric. 7, 81–87. 822 https://doi.org/10.1300/J064v07n01 07 823 Hossard, L., Schneider, C., Voltz, M., 2022. A role-playing game to stimulate thinking 824 about vineyard management practices to limit pesticide use and impacts. J. Clean. Prod. 380, 825 134913. https://doi.org/10.1016/j.jclepro.2022.134913 826 InfoClimat, 2022. Observations Meteo [WWW Document]. URL 827 https://www.infoclimat.fr/observations-meteo/temps-reel/setif/60445.html (accessed 9.15.23). 828 Jensen, E.S., Chongtham, I.R., Dhamala, N.R., Rodriguez, C., Carton, N., Carlsson, G., 829 2020. Diversifying European agricultural systems by intercropping. Int. J. Agric. Nat. Resour. 830 47, 174–186. https://doi.org/10.7764/ijanr.v47i3.2241 831 Jeuffroy, M.-H., Loyce, C., Lefeuvre, T., Valantin-Morison, M., Colnenne-David, C., 832 Gauffreteau, A., Médiène, S., Pelzer, E., Reau, R., Salembier, C., Meynard, J.-M., 2022. Design 833 workshops for innovative cropping systems and decision-support tools: Learning from 12 case 834 studies. Eur. J. Agron. 139, 126573. https://doi.org/10.1016/j.eja.2022.126573 835 Kremen, C., Miles, A., 2012. Ecosystem Services in Biologically Diversified versus 836 Conventional Farming Systems: Benefits, Externalities, and Trade-Offs. Ecol. Soc. 17. 837 https://doi.org/10.5751/ES-05035-170440 838 Lacoste, M., Cook, S., McNee, M., Gale, D., Ingram, J., Bellon-Maurel, V., MacMillan, 839 T., Sylvester-Bradley, R., Kindred, D., Bramley, R., Tremblay, N., Longchamps, L., Thompson, 840 L., Ruiz, J., García, F.O., Maxwell, B., Griffin, T., Oberthür, T., Huyghe, C., Zhang, W., 841 McNamara, J., Hall, A., 2022. On-Farm Experimentation to transform global agriculture. Nat. 842 Food 3, 11-18. https://doi.org/10.1038/s43016-021-00424-4 843 Lambarraa-Lehnhardt, F., Lmouden, A., 2022. Marketing Prospects for Saffron in 844 Domestic Market: The Case of Moroccan PDO "Saffron of Taliouine," in: Vakhlu, J., Ambardar, 845 S., Salami, S.A., Kole, C. (Eds.), The Saffron Genome, Compendium of Plant Genomes. 846 Springer International Publishing, Cham, pp. 289–300. https://doi.org/10.1007/978-3-031-847 10000-0 17 848 Leclère, M., Jeuffroy, M.-H., Loyce, C., 2021. Design workshop with farmers as a 849 promising tool to support the introduction of diversifying crops within a territory: the case of 850 camelina in northern France to supply a local biorefinery. OCL 28, 40. 851 https://doi.org/10.1051/ocl/2021023 852 Lereboullet, A.-L., Beltrando, G., Bardsley, D.K., Rouvellac, E., 2014. The viticultural 853 system and climate change: coping with long-term trends in temperature and rainfall in 854 Roussillon, France. Reg. Environ. Change 14, 1951–1966. https://doi.org/10.1007/s10113-013-855 0446-2 856 Lionello, P., Congedi, L., Reale, M., Scarascia, L., Tanzarella, A., 2014. Sensitivity of 857 typical Mediterranean crops to past and future evolution of seasonal temperature and 858 precipitation in Apulia. Reg. Environ. Change 14, 2025–2038. https://doi.org/10.1007/s10113-859 013-0482-y 860 Lopes, M.S., El-Basyoni, I., Baenziger, P.S., Singh, S., Royo, C., Ozbek, K., Aktas, H., 861 Ozer, E., Ozdemir, F., Manickavelu, A., Ban, T., Vikram, P., 2015. Exploiting genetic diversity 862 from landraces in wheat breeding for adaptation to climate change. J. Exp. Bot. 66, 3477–3486. 863 https://doi.org/10.1093/jxb/erv122 864 Lupinko, C., 2018. Utilisation d'un modèle bioéconomique comme outil d'aide à la 865 réflexion pour la conception de systèmes de production plus efficients et plus résilients dans la 866 wilaya de Sétif - Algérie (Msc report). IAMM, Montpellier, France, 113p.

867 https://www.iamm.ciheam.org/ress_doc/opac_css/index.php?lvl=notice_display&id=39649. 868 Magrini, M.-B., Anton, M., Cholez, C., Corre-Hellou, G., Duc, G., Jeuffroy, M.-H., 869 Meynard, J.-M., Pelzer, E., Voisin, A.-S., Walrand, S., 2016. Why are grain-legumes rarely 870 present in cropping systems despite their environmental and nutritional benefits? Analyzing 871 lock-in in the French agrifood system. Ecol. Econ. 126, 152–162. 872 https://doi.org/10.1016/j.ecolecon.2016.03.024 Marcos-Garcia, P., Pulido-Velazquez, M., Sanchis-Ibor, C., García-Mollá, M., Ortega-873 874 Reig, M., Garcia-Prats, A., Girard, C., 2023. From local knowledge to decision making in 875 climate change adaptation at basin scale. Application to the Jucar River Basin, Spain. Clim. 876 Change 176, 38. https://doi.org/10.1007/s10584-023-03501-8 877 Mariotti, A., Pan, Y., Zeng, N., Alessandri, A., 2015. Long-term climate change in the 878 Mediterranean region in the midst of decadal variability. Clim. Dyn. 44, 1437–1456. 879 https://doi.org/10.1007/s00382-015-2487-3 880 Mawois, M., Vidal, A., Revoyron, E., Casagrande, M., Jeuffroy, M.-H., Le Bail, M., 881 2019. Transition to legume-based farming systems requires stable outlets, learning, and peer-882 networking. Agron. Sustain. Dev. 39, 14. https://doi.org/10.1007/s13593-019-0559-1 883 Maxwell, S.L., Fuller, R.A., Brooks, T.M., Watson, J.E.M., 2016. Biodiversity: The 884 ravages of guns, nets and bulldozers. Nature 536, 143-145. https://doi.org/10.1038/536143a 885 McAlvay, A.C., DiPaola, A., D'Andrea, A.C., Ruelle, M.L., Mosulishvili, M., Halstead, 886 P., Power, A.G., 2022. Cereal species mixtures: an ancient practice with potential for climate 887 resilience. A review. Agron. Sustain. Dev. 42, 100. https://doi.org/10.1007/s13593-022-00832-1 888 Meynard, J.-M., Cerf, M., Coquil, X., Durant, D., Le Bail, M., Lefèvre, A., Navarrete, 889 M., Pernel, J., Périnelle, A., Perrin, B., Prost, L., Reau, R., Salembier, C., Scopel, E., Toffolini, 890 Q., Jeuffroy, M.-H., 2023. Unravelling the step-by-step process for farming system design to 891 support agroecological transition. Eur. J. Agron. 150, 126948. 892 https://doi.org/10.1016/j.eja.2023.126948 893 Meynard, J.-M., Charrier, F., Fares, M., Le Bail, M., Magrini, M.-B., Charlier, A., 894 Messéan, A., 2018. Socio-technical lock-in hinders crop diversification in France. Agron. 895 Sustain. Dev. 38, 54. https://doi.org/10.1007/s13593-018-0535-1 896 Naulleau, A., Gary, C., Prévot, L., Berteloot, V., Fabre, J.-C., Crevoisier, D., Gaudin, R., 897 Hossard, L., 2022. Participatory modeling to assess the impacts of climate change in a 898 Mediterranean vineyard watershed. Environ. Model. Softw. 150, 105342. 899 https://doi.org/10.1016/j.envsoft.2022.105342 900 Naulleau, A., Gary, C., Prévot, L., Hossard, L., 2021. Evaluating Strategies for 901 Adaptation to Climate Change in Grapevine Production–A Systematic Review. Front. Plant Sci. 902 11. 903 Navarrete, M., Brives, H., Catalogna, M., Gouttenoire, L., Lamine, C., Ollion, E., Simon, 904 S., 2018. Farmers' involvement in collective experimental designs in a French region, Rhône-905 Alpes. How do they contribute to farmers' learning and facilitate the agroecological transition? 906 Nazari, B., Liaghat, A., Akbari, M.R., Keshavarz, M., 2018. Irrigation water management 907 in Iran: Implications for water use efficiency improvement. Agric. Water Manag. 208, 7–18. 908 https://doi.org/10.1016/j.agwat.2018.06.003 Nielsen, D.C., Vigil, M.F., 2005. Legume Green Fallow Effect on Soil Water Content at 909 910 Wheat Planting and Wheat Yield. Agron. J. 97, 684–689. 911 https://doi.org/10.2134/agronj2004.0071 912 Notz, I., Topp, C.F.E., Schuler, J., Alves, S., Gallardo, L.A., Dauber, J., Haase, T., 913 Hargreaves, P.R., Hennessy, M., Iantcheva, A., Jeanneret, P., Kay, S., Recknagel, J., Rittler, L., 914 Vasiljević, M., Watson, C.A., Reckling, M., 2023. Transition to legume-supported farming in 915 Europe through redesigning cropping systems. Agron. Sustain. Dev. 43, 12. 916 https://doi.org/10.1007/s13593-022-00861-w 917 Observatoire viticole, 2014. CHIFFRES - CLES DE LA VITICULTURE 918 HERAULTAISE [WWW Document]. URL http://www.adt-herault.fr/docs/2572-1-chiffres-cles919 140422viticulture-pdf.pdf (accessed 5.31.23). 920 Olesen, J.E., Trnka, M., Kersebaum, K.C., Skjelvåg, A.O., Seguin, B., Peltonen-Sainio, 921 P., Rossi, F., Kozyra, J., Micale, F., 2011. Impacts and adaptation of European crop production 922 systems to climate change. Eur. J. Agron. 34, 96–112. https://doi.org/10.1016/j.eja.2010.11.003 923 Papastylianou, P., Vlachostergios, D.N., Dordas, C., Tigka, E., Papakaloudis, P., 924 Kargiotidou, A., Pratsinakis, E., Koskosidis, A., Pankou, C., Kousta, A., Mylonas, I., Tani, E., 925 Abraham, E.M., Karatassiou, M., Kostoula, S., 2021. Genotype X Environment Interaction 926 Analysis of Faba Bean (Vicia faba L.) for Biomass and Seed Yield across Different 927 Environments. Sustainability 13, 2586. https://doi.org/10.3390/su13052586 928 Parra-López, C., Reina-Usuga, L., Carmona-Torres, C., Sayadi, S., Klerkx, L., 2021. 929 Digital transformation of the agrifood system: Quantifying the conditioning factors to inform 930 policy planning in the olive sector. Land Use Policy 108, 105537. 931 https://doi.org/10.1016/j.landusepol.2021.105537 932 Pelzer, E., Bonifazi, M., Soulié, M., Guichard, L., Quinio, M., Ballot, R., Jeuffroy, M.-H., 933 2020. Participatory design of agronomic scenarios for the reintroduction of legumes into a 934 French territory. Agric. Syst. 184, 102893. https://doi.org/10.1016/j.agsy.2020.102893 935 Peoples, M.B., Hauggaard-Nielsen, H., Huguenin-Elie, O., Jensen, E.S., Justes, E., 936 Williams, M., 2019. The Contributions of Legumes to Reducing the Environmental Risk of 937 Agricultural Production, in: Agroecosystem Diversity. Elsevier, pp. 123–143. 938 https://doi.org/10.1016/B978-0-12-811050-8.00008-X 939 Périnelle, A., Meynard, J.-M., Scopel, E., 2021. Combining on-farm innovation tracking 940 and participatory prototyping trials to develop legume-based cropping systems in West Africa. 941 Agric. Syst. 187, 102978. https://doi.org/10.1016/j.agsy.2020.102978 942 Périnelle, A., Scopel, E., Berre, D., Meynard, J.-M., 2022. Which Innovative Cropping 943 System for Which Farmer? Supporting Farmers' Choices Through Collective Activities. Front. 944 Sustain. Food Syst. 6. 945 Plaza-Bonilla, D., Nolot, J.-M., Raffaillac, D., Justes, E., 2017. Innovative cropping 946 systems to reduce N inputs and maintain wheat yields by inserting grain legumes and cover crops 947 in southwestern France. Eur. J. Agron., Farming systems analysis and design for sustainable 948 intensification: new methods and assessments 82, 331-341. 949 https://doi.org/10.1016/j.eja.2016.05.010 950 Queyrel, W., Van Inghelandt, B., Colas, F., Cavan, N., Granger, S., Guyot, B., Reau, R., 951 Derrouch, D., Chauvel, B., Maillot, T., Colbach, N., 2023. Combining expert knowledge and 952 models in participatory workshops with farmers to design sustainable weed management 953 strategies. Agric. Syst. 208, 103645. https://doi.org/10.1016/j.agsy.2023.103645 954 Reau, R., Monnot, L.-A., Schaub, A., Munier-Jolain, N., Pambou, I., Bockstaller, C.C., 955 Cariolle, M., Chabert, A., Dumans, P., 2012. Les ateliers de conception de systèmes de culture 956 pour construire, évaluer et identifier des prototypes prometteurs. Innov. Agron. 20, 5. 957 Reckling, M., Watson, C.A., Whitbread, A., Helming, K., 2023. Diversification for 958 sustainable and resilient agricultural landscape systems. Agron. Sustain. Dev. 43, 44. 959 https://doi.org/10.1007/s13593-023-00898-5 960 Rosa-Schleich, J., Loos, J., Mußhoff, O., Tscharntke, T., 2019. Ecological-economic 961 trade-offs of Diversified Farming Systems – A review. Ecol. Econ. 160, 251–263. 962 https://doi.org/10.1016/j.ecolecon.2019.03.002 963 Saadi, S., Todorovic, M., Tanasijevic, L., Pereira, L.S., Pizzigalli, C., Lionello, P., 2015. 964 Climate change and Mediterranean agriculture: Impacts on winter wheat and tomato crop 965 evapotranspiration, irrigation requirements and yield. Agric. Water Manag. 147, 103–115. 966 https://doi.org/10.1016/j.agwat.2014.05.008 967 Salembier, C., Aare, A.K., Bedoussac, L., Chongtham, I.R., de Buck, A., Dhamala, N.R., 968 Dordas, C., Finckh, M.R., Hauggaard-Nielsen, H., Krysztoforski, M., Lund, S., Luske, B., Pinel, 969 B., Timaeus, J., Virto, C., Walker, R., Wendling, M., Jeuffroy, M.-H., 2023. Exploring the inner 970 workings of design-support experiments: Lessons from 11 multi-actor experimental networks for

971 intercrop design. Eur. J. Agron. 144, 126729. https://doi.org/10.1016/j.eja.2022.126729 972 Salembier, C., Elverdin, J.H., Meynard, J.-M., 2016. Tracking on-farm innovations to 973 unearth alternatives to the dominant soybean-based system in the Argentinean Pampa. Agron. 974 Sustain. Dev. 36, 1. https://doi.org/10.1007/s13593-015-0343-9 975 Simon-Miquel, G., Reckling, M., Lampurlanés, J., Plaza-Bonilla, D., 2023. A win-win 976 situation – Increasing protein production and reducing synthetic N fertilizer use by integrating 977 soybean into irrigated Mediterranean cropping systems. Eur. J. Agron. 146, 126817. 978 https://doi.org/10.1016/j.eja.2023.126817 979 Srdjevic, Z., Bajcetic, R., Srdjevic, B., 2012. Identifying the Criteria Set for Multicriteria 980 Decision Making Based on SWOT/PESTLE Analysis: A Case Study of Reconstructing A Water 981 Intake Structure. Water Resour. Manag. 26, 3379-3393. https://doi.org/10.1007/s11269-012-982 0077-2 983 Toffolini, Q., Jeuffroy, M.-H., Mischler, P., Pernel, J., Prost, L., 2017. Farmers' use of 984 fundamental knowledge to re-design their cropping systems: situated contextualisation 985 processes. NJAS Wagening. J. Life Sci. 80, 37-47. https://doi.org/10.1016/j.njas.2016.11.004 986 Tran, D., Schouteten, J.J., Degieter, M., Krupanek, J., Jarosz, W., Areta, A., Emmi, L., 987 De Steur, H., Gellynck, X., 2023. European stakeholders' perspectives on implementation 988 potential of precision weed control: the case of autonomous vehicles with laser treatment. Precis. 989 Agric. https://doi.org/10.1007/s11119-023-10037-5 990 UnNisa, Z., Govind, A., Marchetti, M., Lasserre, B., 2022. A review of crop water 991 productivity in the Mediterranean basin under a changing climate: Wheat and barley as test 992 cases. Irrig. Drain. 71, 51–70. https://doi.org/10.1002/ird.2710 993 Vourc'h, G., Brun, J., Ducrot, C., Cosson, J.-F., Le Masson, P., Weil, B., 2018. Using 994 design theory to foster innovative cross-disciplinary research: Lessons learned from a research 995 network focused on antimicrobial use and animal microbes' resistance to antimicrobials. Vet. 996 Anim. Sci. 6, 12–20. https://doi.org/10.1016/j.vas.2018.04.001 997 Wang, W., Vinocur, B., Altman, A., 2003. Plant responses to drought, salinity and 998 extreme temperatures: towards genetic engineering for stress tolerance. Planta 218, 1–14. 999 https://doi.org/10.1007/s00425-003-1105-5 1000 Wezel, A., Casagrande, M., Celette, F., Vian, J.-F., Ferrer, A., Peigné, J., 2014. 1001 Agroecological practices for sustainable agriculture. A review. Agron. Sustain. Dev. 34, 1–20. 1002 https://doi.org/10.1007/s13593-013-0180-7 Wezel, A., Herren, B.G., Kerr, R.B., Barrios, E., Gonçalves, A.L.R., Sinclair, F., 2020. 1003 1004 Agroecological principles and elements and their implications for transitioning to sustainable 1005 food systems. A review. Agron. Sustain. Dev. 40, 40. https://doi.org/10.1007/s13593-020-00646-1006 1007 Wheeler, T., Von Braun, J., 2013. Climate Change Impacts on Global Food Security. 1008 Science 341, 508–513. https://doi.org/10.1126/science.1239402 1009 Wickramasinghe, V.S.K., Takano, S.-E., 2009. Application of Combined SWOT and 1010 Analytic Hierarchy Process (AHP) for Tourism Revival Strategic Marketing Planning. Proc. 1011 East. Asia Soc. Transp. Stud. 2009, 189–189. https://doi.org/10.11175/eastpro.2009.0.189.0 1012 Widya Yudha, S., Tjahjono, B., Kolios, A., 2018. A PESTLE Policy Mapping and 1013 Stakeholder Analysis of Indonesia's Fossil Fuel Energy Industry. Energies 11, 1272. 1014 https://doi.org/10.3390/en11051272 1015 Yavuz, F., Baycan, T., 2013. Use of Swot and Analytic Hierarchy Process Integration as 1016 a Participatory Decision Making Tool in Watershed Management. Procedia Technol., 6th 1017 International Conference on Information and Communication Technologies in Agriculture, Food 1018 and Environment (HAICTA 2013) 8, 134-143. https://doi.org/10.1016/j.protcy.2013.11.019 1019 1020